

## ATHLETIC COUNCIL MINUTES

## January 18, 2023

## HIGHLIGHTS

- 3.1 CARRIED: November 16, 2022 Section VI Athletic Council meeting minutes
- 5.1 **CARRIED:** Combining of Schools applications, numbers (1) through (53)
- 5.2 **CARRIED:** Approval of Senior All Star applications, letter (a)
- 6.3.1 CARRIED: Treasurer's Report
- 6.3.2 CARRIED: 2023-2024 Section VI Proposed Budget
- 6.4.1 CARRIED: 12-run mercy rule after 5 for sectional play in the sport of Softball
- 6.4.3 CARRIED: Proposed 2023 Football Alignments
- 6.4.4 **CARRIED:** Direct J. Roth, Male Representative, and M. Fallacaro-Dougherty, Female Representative to oppose moving Boys Volleyball to the spring season
- 6.7c1 **CARRIED:** Direct M. Fallacaro-Dougherty, Female Representative, and J. Roth, Male Representative, to support removing the NYSPHSAA note under mixed competition (Handbook Committee)
- 6.7c2 CARRIED: Direct M. Fallacaro-Dougherty, Female Representative, and J. Roth, Representative, to support amending guidelines for combined practices for 11-man football
- 6.7c3 CARRIED: Direct M. Fallacaro-Dougherty, Female Representative, and J. Roth, Male Representative, to support 2023-2024 Boys Wrestling Weight Classes
- 6.7c4 CARRIED: Direct M. Fallacaro-Dougherty, Female Representative, and J. Roth, Male Representative, to support Boys Wrestling Division Cut-Off Numbers
- 6.7c5 CARRIED: Direct M. Fallacaro-Dougherty, Female Representative, and J. Roth, Male Representative, to support Girls Flag Football – High School Sport Standards
- 6.7c6 **CARRIED:** Direct M. Fallacaro-Dougherty, Female Representative, and J. Roth, Male Representative, to support Girls Flag Football NFHS/NYSPHSAA Playing Rules
- 6.7c7 CARRIED: Direct M. Fallacaro-Dougherty, Female Representative, and J. Roth, Male Representative, to support Girls Flag Football Establish a State Championship in 2024
- 6.7c8 **DEFEATED:** Direct M. Fallacaro-Dougherty, Female Representative, and J. Roth, Male Representative, to support Boys Wrestling Eliminate the NYSPHSAA Honor Weigh-In

- 6.7c9 CARRIED: Direct M. Fallacaro-Dougherty, Female Representative, and J. Roth, Male Representative, to support Boys Wrestling NFHS 1/5% Weight Loss Plan
- 6.7c10 **CARRIED:** Direct M. Fallacaro-Dougherty, Female Representative, and J. Roth, Male Representative, to support Modified Committee Changing Soccer Mouth Guard Requirement to Recommendation
- 6.7c11 CARRIED: Direct M. Fallacaro-Dougherty, Female Representative, and J. Roth, Male Representative, to support Modified Committee Increasing Max Number of Events for Track and Field
- 6.14.3 **CARRIED:** Approval of J. Rabey's resignation for the position of Superintendents Representative
- 6.14.4 **CARRIED:** Approval of T. Williams (BPS) as Superintendents Rep for the remainder of the current term (January 2023 through June 2023)
  - 10.1 CARRIED: Fall 2022 post-season reports: Boys Soccer, Girls Soccer, Boys Volleyball, Girls Volleyball, Cross Country, Football, Girls Field Hockey, Girls Swimming, Girls Tennis, Girls Gymnastics with the exceptions as noted on the reports
  - 12.1 CARRIED: 2023-2024 meeting dates
    - Sectional/Intersectional (Thurs. 9am Teleconference): Sept. 14, Oct.12, Jan. 11, Feb. 8, Apr. 4
    - Finance (Thurs.12pm Teleconference): Sept. 14, Oct 12 (@ Section VI), Jan. 11, Feb. 8, Apr. 4
    - Athletic Council: Sept. 20, Nov. 15, Jan. 17, Mar. 20, May 15
    - Executive Committee: above AC dates plus (Teleconference) Oct.11, Dec. 13, Feb. 14, Apr. 17, June 12

<b>Executive Committee</b>			Voting Members - *) Ind Committee Chairpersons		Guests	
President* Maureen Donahue		Chemical Awareness	John Grzymala	M. LaMorticella		
President-Elect*			Extended Eligibility	Mark DiFilippo	P. Burke	
Superintendents' Rep.*	Dave Lilleck Jeff Rabey/Tonja Williams		Finance	Steve Penhollow	B. Colligan, K. Unverdorben, J. Stebbins, T. Unverdorben	
Principals' Rep.*	Al	Gens	Male Modified	Matt Librock	M. McKenna, M. Corsaro	
Male Rep.*	Jeff Roth		Female Modified	Lindsay Bergman	J. Luce, K. Stamets, & A. Napolean	
Female Rep.*	Marisa Fallacaro- Dougherty		Nominations	Brett Banker	B. Lombardo, W. McLaughlin, 2 students	
Past President	Bre	tt Banker	NYSAAA	Jeff Roth		
Executive Director	Ma	rk DiFilippo	Policy Handbook	Marisa Dougherty		
			Safety	Matt McKenna		
			Sectional Intersectional	Mark DiFilippo		
			Sportsmanship	Doug Ames/Jim Graczyk		
			Transfer	Mark DiFilippo		
			Veterans	Jim Trampert		
			Hall of Fame	Jim Dunnigan		
			Combining of Schools	Jeff Rabey		
		D				
<u>League</u> BUFFALO		<u>Representative</u>		Alternate		
Superintendents Rep./AD*	:	Michael House		TBD - New Associat		
Principals' Rep.*		Carlos Alvarez		Mike Morris		
Female Rep.*		Kaitlin States		Syble Smith (McKin & Swim Coach)	Syble Smith (McKinley, Head Volleyball & Swim Coach)	
Male Rep.*		Steve McDuffie		David Kelly (Olmste & Tennis Coach)	David Kelly (Olmsted, Head Golf, Swim & Tennis Coach)	
CHAUTAUQUA CATTA	ARAU	GUS ATHLETIC AS	SOCIATION (CCAA)			
Superintendents' Rep.*		Steve Penhollow, Fa		TBA		
Principals' Rep.*		Jason Halpainy, Ran	*	TBA		
Female Rep.*		Carol Zirkle, Fredon		Greg Lauer, Fredonia		
Male Rep.*		Kevin Salisbury, Sou		Greg Lauer, Fredonia	a	
ERIE COUNTY INTERS	SCHO					
Superintendents' Rep.*		Sean Croft, Starpoint		Steve Smith, Alden		
Principals' Rep.*Tim Wiles, ClevelandFemale Rep.*Renee Smith, Tonaw			Daryl Besant, Lake Shore			
Male Rep.*				Jason Iwanko, Eden Vince Dell'oso		
NIAGARA FRONTIER I	LEAG					
Superintendents' Rep.*		Dan Ljiljanich, Niag	ara Wheatfield			
				1 I		
Principals' Rep.*		Trevor Brown, Kenn	nore	TBA		
Female Rep.*		Lindsay Bergman, K	enmore	TBA		
* *			enmore	TBA		
Female Rep.* Male Rep.* NIAGARA ORLEANS L	EAG	Lindsay Bergman, K Jon Roth, Grand Isla UE (NO)	enmore nd			
Female Rep.* Male Rep.* NIAGARA ORLEANS L Superintendents' Rep.*	EAG	Lindsay Bergman, K Jon Roth, Grand Isla UE (NO) Jacob Reimer, Barke	enmore nd r	Mark Kruzynski, Me		
Female Rep.* Male Rep.* NIAGARA ORLEANS L Superintendents' Rep.* Principals' Rep.*	EAG	Lindsay Bergman, K Jon Roth, Grand Isla UE (NO) Jacob Reimer, Barke Steve Dimitroff, Akr	enmore nd r			
Female Rep.* Male Rep.* NIAGARA ORLEANS L Superintendents' Rep.* Principals' Rep.* Female Rep.*	EAG	Lindsay Bergman, K Jon Roth, Grand Isla UE (NO) Jacob Reimer, Barke Steve Dimitroff, Akr Joel Reed, Medina	enmore nd r r on	Mark Kruzynski, Me Steve Dimitroff, Akr		
Female Rep.* Male Rep.* NIAGARA ORLEANS L Superintendents' Rep.* Principals' Rep.* Female Rep.* Male Rep.*		Lindsay Bergman, K Jon Roth, Grand Isla UE (NO) Jacob Reimer, Barke Steve Dimitroff, Akr Joel Reed, Medina John Grzymala, Roy	enmore nd or on -Hart	Mark Kruzynski, Me		
Female Rep.* Male Rep.* NIAGARA ORLEANS L Superintendents' Rep.* Principals' Rep.* Female Rep.* Male Rep.* SUPERINTENDENT RE		Lindsay Bergman, K Jon Roth, Grand Isla UE (NO) Jacob Reimer, Barke Steve Dimitroff, Akr Joel Reed, Medina John Grzymala, Roy ENTATION (BOCE	enmore nd r r -Hart S)	Mark Kruzynski, Me Steve Dimitroff, Akr Eric Valley, Medina		
Female Rep.* Male Rep.* NIAGARA ORLEANS L Superintendents' Rep.* Principals' Rep.* Female Rep.* Male Rep.* SUPERINTENDENT RE Erie 1 BOCES*		Lindsay Bergman, K Jon Roth, Grand Isla UE (NO) Jacob Reimer, Barke Steve Dimitroff, Akr Joel Reed, Medina John Grzymala, Roy ENTATION (BOCE Jon MacSwan, Cleve	enmore nd er on -Hart <b>S)</b> eland Hill	Mark Kruzynski, Me Steve Dimitroff, Akr Eric Valley, Medina TBA		
Female Rep.* Male Rep.* NIAGARA ORLEANS L Superintendents' Rep.* Principals' Rep.* Female Rep.* Male Rep.* SUPERINTENDENT RE		Lindsay Bergman, K Jon Roth, Grand Isla UE (NO) Jacob Reimer, Barke Steve Dimitroff, Akr Joel Reed, Medina John Grzymala, Roy ENTATION (BOCE	enmore nd er ron -Hart <b>S)</b> eland Hill Collins	Mark Kruzynski, Me Steve Dimitroff, Akr Eric Valley, Medina		

## ATTENDANCE (Voting Members - \*) Indicates Absent

## 1.0 **CALL TO ORDER** (M. Donahue)

Commenced: 11:35am

1.1 Pledge of allegiance

## 2.0 **INTRODUCTIONS & AWARD PRESENTATIONS** (M. DiFilippo)

- 2.1 Lunch Sponsor Cross Training Athletics (Mike Masters)
- 2.2 Fall 2022 State Champions
  - a) Angelina Napolean, Allegany-Limestone Girls Cross Country, Class C
  - b) Mira Keller, Niagara Wheatfield, Girls Swimming, 200 M
  - c) East Aurora Girls Cross Country, Class C
  - d) Lewis J. Bennett Football, Class AA
  - e) Portville Girls Volleyball, Class C

## 3.0 **MINUTES** (M. Donahue)

3.1 Motion to approve the November 16, 2022 Section VI Athletic Council meeting minutes CARRIED Rabey/Zirkle

## 4.0 **EXECUTIVE DIRECTOR'S REPORT** (M. DiFilippo)

4.1 State Championships (Informational)

Due to the regents exam scheduled for Thursday, June 1, the Boys Tennis state championship dates changed to June 2<sup>nd</sup>, 3<sup>rd</sup>, and 4<sup>th</sup>.

4.2 G. Neunder Litigation Update

R. James (NYSPHSAA attorney) is in the process of collecting information for a response to the recent documentation received by Section VI regarding the G. Neunder lawsuit.

4.3 6 Class Concerns (Seeding, Financial)

Certain policies and procedures within Section VI are based on the 5 Class structure. The 6 Class structure will be implemented beginning with 23-24 school year. As a result, Section VI will need to review and make changes to the seeding procedure and the coordination fees structure. The Sectional Intersectional Committee will review the seeding procedure at their February 9<sup>th</sup> meeting. The Finance Committee will review and make a recommendation on the dues format. In the interim, the current dues format will be used for the 2023-2024 school year.

4.4 Esports

NYSPHSAA is looking at implementing Esports. T. Nelson shared that if 4 schools recognize ESports interscholastically in 4 sections, then NYSPHSAA can recognize it as a sport. Some NYSPHSAA member schools are already offering Esports.

Some Section VI members have expressed concerns about housing Esports under the umbrella of athletics and the challenges therein; others have commented that they are open to investigating Esports because of the benefits and opportunities it brings to the kids who excel in that arena.

Overall, the consensus was that more information is needed. Therefore, council members were asked to place this item on their league meeting agendas to provide feedback to the Section.

M. DiFilippo to send a survey out to member schools regarding Esports.

## 5.0 **COMMUNICATIONS** (M. DiFilippo)

## 5.1 Motion to approve Combining of Schools applications, numbers (1) through (53) CARRIED

## Rabey/Reed

Spring 2023

1) Golf B/G, Chautauqua Lake, Sherman, Panama, Westfield, V, 537

## Football 2023

- 2) Burgard, Performing Arts, V/JV, 507 B
- 3) East Aurora, Holland, V/789, 430 B
- 4) Eden, North Collins, V/789, 318 C
- 5) Falconer, Cassadaga Valley, Maple Grove, V/JV/789, 384 C
- 6) Franklinville, Ellicottville, V/JV/789, 179 D
- 7) Gowanda, Pine Valley, V/789, 256 D
- 8) Health Sciences, Bflo Acad of Science, Global Concepts, V/JV,527 B
- 9) Hutch Tech, Emerson, Buffalo Culinary, City Honors, DaVinci, I-Prep, Lafayette, V/JV/789, 3033 AA
- 10) LJ Bennett., MEC, East, MST, Olmsted, Riverside, Res. Lab, Alt Ac, Pathways, V/JV/789, 1984 AA
- 11) Royalton-Hartland, Barker, Lyndonville, V/789, 348 C
- 12) Sherman, Panama, Clymer (CSP) V/JV/789, 173 D
- 13) Silver Creek, Forestville V/JV/789, 267 C
- 14) WNY Maritime, Tapestry Charter, V/JV, 387 B

## Fall 2023

- 15. Cheer GameDay, East Aurora, Holland, V, 449 D2
- 16. Cross Country BG, <u>Falconer,</u> Cassadaga Valley, V, 343 C
- 17. Cross Country BG, Franklinville, Ellicottville, V /78, 178 D
- 18. Cross Country BG, Pioneer, Holland, V /78, 571 B
- 19. Cross Country BG, <u>Silver Creek,</u> Forestville, V /78, 267 C
- 20. Cross Country BG, Tapestry, Global Concepts, V, 324 C
- 21. Field Hockey, Holland, East Aurora, V/JV/78, 430 C
- 22. Gym G, Frontier, Lake Shore, V, 1547
- 23. Soccer B, <u>Burgard, MST</u>, Bflo Per Arts., V, 971 AA
- 24. Soccer B, LJ Bennett, Alternative Academy, V, 333 B
- 25. Soccer B, MEC, Res.Lab, South Park, Bflo Cul., Emerson, East, Pathways, V, 1911 AAA
- 26. Soccer B, Pine Valley, Gowanda, V/ 789, 256 C
- 27. Soccer B, **Riverside,** DaVinci, V, 579 A
- 28. Soccer B, Tapestry, HSCS, V, 599 A
- 29. Soccer B/G, Silver Creek, Forestville, V /78, 267B
- 30. Soccer G, DaVinci, Riverside, East, South Park, MST, Burgard, V, 2012 AAA
- 31. Soccer G, Falconer, Cassadaga Valley, V, 358 B
- 32. Soccer G, I-Prep, Emerson, Bflo Cul Arts., V, 1120 AAA
- 33. Soccer G, Lafayette, Bflo Per Arts, V, 615 A
- 34. Soccer G, McKinley, MEC, LJ Bennett, Res. Lab, V, 1532 AAA
- 35. Soccer G, Pine Valley, Gowanda, V/ 789, 256 B
- 36. Swim G, Chautauqua Lake, Westfield, Brocton, V, 292 D2
- 37. Swim G, DaVinci, I-Prep, Lafayette, V, 672 D1
- 38. Swim G, Frewsburg, Falconer, V, 367 D2
- 39. Swim G, Hutch Tech, Emerson, Bflo Cul , V, 1217 D1
- 40. Swim G, LJ Bennett, MEC, Res Lab., V, 698 D1
- 41. Swim G, McKinley, Burgard, Riverside, V, 1102 D1
- 42. Swim G, Olean, Portville, Franklinville, V, 579 D2
- 43. Swim G, South Park, MST, East, Pathways, V, 779 D1
- 44. Tennis G, Burgard, McKinley, V, 984 D1
- 45. Tennis G, Hutch Tech, Emerson, Bflo Cul Arts, V, 1217 D1
- 46. Tennis G, I-Prep, Lafayette, Riverside, V, 678 D1
- 47. Tennis G, <u>L. DaVinci,</u> South Park, V, 678 D1
- 48. Tennis G, LJ Bennett, MEC, V, 551 D2
- 49. Tennis G, <u>MST Prep,</u> East, V, 367 D2
- 50. Volleyball B, East Aurora, Holland, V/JV/78, 449 D2
- 51. Volleyball B, Eden, North Collins, V/789, 331 D2
- 52. Volleyball G, East, Pathways, V, 312 B

 5.2 Motion to approve of Senior All Star applications CARRIED Kruzynski/Zirkle

 a) Basketball B/G Silver Hoops, March 25, 2023 at McKinley HS hosted by Buffalo Public Schools Yale Cup

## 6.0 STANDING COMMITTEE REPORTS

- 6.1 Combining of Schools Committee (J. Rabey)
  - 6.1.1 Fall 2022 Combined Teams End of Season Reports

The Combining of Schools Committee convened last week. There have been growing concerns in a number of areas with regards to combining of teams. The committee was given five (5) questions to discuss with their respective leagues: 1.) Review of combining of schools for individual sports – is it appropriate or necessary? 2.) Does the current combining of schools formula still work for our schools? 3.) Statewide concern – should we consider setting a hard limit to how many schools can combine? Section VI allows up to four (4) teams with opportunity to appeal. It was noted that this is a huge concern at the state level. For example, Central NY has a 12-team combination in the sport of ice hockey. 4.) Are the deadlines for submission of combining of schools applications appropriate or too aggressive and the impact it has on scheduling? 5.) Is the current process of paperwork for long standing combined teams appropriate or redundant? The committee will reconvene in two weeks. Recommendations for the March 22, 2023 athletic council meeting are anticipated.

6.2 Charter Schools Classification Committee (J. Rabey)

See item 7.2.1

6.3 Finance Committee (B. Fadeley)

#### 6.3.1 *Motion to approve the Treasurer's* report (Appendix A) CARRIED

## Penhollow/House

The fund balance is in good standing. The Girls Ice Hockey, Boys Ice Hockey and Indoor Track school program fees are detailed and separated out on the treasurer's report as they skew the total fund balance.

#### 6.3.2 Motion to approve the 2023-2024 Section VI Proposed Budget (Appendix B) CARRIED Fallacaro-Dougherty/Lilleck

6.3.3 Cost Sharing of Officials/Mileage Expense

The Finance Committee was asked to review the current data regarding the mileage pay resulting from the most recent collective bargaining agreement. As suspected, the outlier schools expensed the most for the fall 2022 season. The Finance Committee will continue to look at that data through the winter season and thereafter, in an effort to remain fair and consistent, come up with a proposal to spread mileage costs across all school districts.

#### 6.4 Sectional/Intersectional (M. DiFilippo)

#### 6.4.1 Motion to approve of a 12-run mercy rule after 5 for sectional play in the sport of Softball CARRIED Salisbury/McDuffie

6.4.2 Motion to approve the proposed 2023 Football Alignments (Appendix C) CARRIED

## Zirkle/House

It was noted that Allegany-Limestone and Frewsburg are not included in the 2023 football alignments. Both schools are looking to offer 8-man programs and have requested to be included in Section 5's schedule. Section 5 has not yet confirmed. The council was made aware that if they are denied, changes to the Section VI schedule would result.

- 6.4.3 *Motion to approve of Rifle Sports* Standards (Appendix D) *CARRIED Brown/Bergman*
- 6.4.4 Motion to approve to direct J. Roth, Male Representative, and M. Fallacaro-Dougherty, Female Representative, to oppose moving Boys Volleyball to the spring season CARRIED

Fallacaro-Dougherty/Reed

6.4.5 Flag Football Alignments (further discussion)

There are concerns with the number of games etc. in the current Flag Football proposal. The Girls Flag Football Committee meeting is scheduled for this evening at 6pm. M. DiFilippo anticipates an update from that meeting. At that time, the league heads will review the updated information and make a recommendation for direction to their council representatives. M. DiFilippo will conduct an email vote in advance of the February 15 Executive Committee meeting.

6.5 Safety (M. McKenna)

Nothing to report

- 6.6 Modified Committee (L. Bergman, M. Librock)
  - 6.6.1 Modified Athletics 6th Grade Addition Survey Results (Appendix E)
    - M. Librock provided a brief analysis regarding the survey conducted inquiring about the interest in the addition of 6<sup>th</sup> grade to the modified level, which is detailed in Appendix E. There were 61 responses across the section, the majority coming from athletic administrators or athletic directors. The most notable piece of the survey was 60% are in favor of moving forward, 10% completely against, and 30% hesitant in moving forward with adding 6<sup>th</sup> graders at the modified level. This was sent to the state modified committee, who will tally all the information from all sections. Updates will be provided when available.
- 6.7 State Executive Committee/Central Committee
  - a) Superintendent (J. Rabey)

Nothing to report

b) Principal (A. Gens)

Nothing to report

c) Female Rep./Male Rep. (M. Fallacaro-Dougherty/J. Roth)

The following items are actions items to provide M. Fallacaro-Dougherty and J. Roth direction for the February 2023 NYSPHSAA Executive Committee Meeting (Appendix F):

- 1. Motion to direct M. Fallacaro-Dougherty, Female Representative, and J. Roth, Male Representative, to support removing the NYSPHSAA note under mixed competition (Handbook Committee) CARRIED Zirkle/Salisbury
- 2. Motion to direct M. Fallacaro-Dougherty, Female Representative, and J. Roth, Male Representative, to support amending guidelines for combined practices for 11-man football CARRIED McDuffie/MacSwan

- 3. Motion to direct M. Fallacaro-Dougherty, Female Representative, and J. Roth, Male Representative, to support 2023-2024 Boys Wrestling Weight Classes CARRIED Penhollow/Fallacaro-Dougherty
- 4. Motion to direct M. Fallacaro-Dougherty, Female Representative, and J. Roth, Male Representative, to support Boys Wrestling Division Cut-Off Numbers CARRIED Zirkle/Jeff Roth
- 5. Motion to direct M. Fallacaro-Dougherty, Female Representative, and J. Roth, Male Representative, to support Girls Flag Football – High School Sport Standards CARRIED Dimitroff/Fallacaro-Dougherty
- Motion to direct M. Fallacaro-Dougherty, Female Representative, and J. Roth, Male Representative, to support Girls Flag Football – NFHS/NYSPHSAA Playing Rules CARRIED Salisbury/Gens
- 7. Motion to direct M. Fallacaro-Dougherty, Female Representative, and J. Roth, Male Representative, to support Girls Flag Football – Establish a State Championship in 2024 CARRIED Gens/House
- 8. Motion to direct M. Fallacaro-Dougherty, Female Representative, and J. Roth, Male Representative, to support Boys Wrestling – Eliminate the NYSPHSAA Honor Weigh-In DEFEATED Fallacaro-Dougherty/Zirkle
- 9. Motion to direct M. Fallacaro-Dougherty, Female Representative, and J. Roth, Male Representative, to support Boys Wrestling – NFHS 1.5% Weight Loss Plan CARRIED Rabey/Jason Halpainy
- 10. Motion to direct M. Fallacaro-Dougherty, Female Representative, and J. Roth, Male Representative, to support Modified Committee – Changing Soccer Mouth Guard Requirement to Recommendation CARRIED Zirkle/Croft
- 11. Motion to direct M. Fallacaro-Dougherty, Female Representative, and J. Roth, Male Representative, to support Modified Committee – Increasing Max Number of Events for Track and Field CARRIED House/Kelly

The following items will be action items at the March 22, 2023 Athletic Council meeting to provide M. Fallacaro-Dougherty and J. Roth direction for the May 2023 NYSPHSAA Executive Committee Meeting (Appendix G):

• 2023-2024 Membership Dues It was noted that the 2023-2024 membership dues will be a part of the budget that will be voted on at the May 2023 state executive committee meeting. There is a proposed increase in dues, which is included in Appendix G.

- NYSPHSAA Spectator Sportsmanship Regulation
   J. Roth, Male Representative, and M. Fallacaro-Dougherty, Female Representative were asked to
   bring forth the following questions at the February 2023 state executive committee meeting:
  - 1. Can the district take care of their own parents at their own venues? Banning people from other campuses is going to be too difficult to manage and enforce.
  - 2. Request for a more detailed plan
- 6.8 Extended Eligibility (M. DiFilippo)

Nothing to report

- 6.9 Chemical Awareness (J. Grzymala)
  - 6.9.1 Student Leadership Conference Thursday March 30<sup>th</sup>, Albany (For Student-Athletes - Sophomores and Juniors); 10 students expressed interest

Two (2) Section VI reps attended -SAAC In Person Conference was held during NYS Football Championships in Syracuse in December

6.10 Transfer/Foreign Student (M. DiFilippo)

Reports were emailed to the Executive Committee

- 6.11 Sportsmanship (J. Graczyk, D. Ames)
  - 6.11.1 League / Division Coaches Sportsmanship Awards for Fall (submit) Reminder: Spring Officials Appreciation Days ... April 25 - 27 Spring Coaches Appreciation Days ... May 16 – 18
- 6.12 Veterans (J. Trampert)

Nothing to report

6.13 Mixed Competition (A. Gens)

Nothing to report

- 6.14 Nominations (D. Lilleck)
  - 6.14.1 NYSPHSAA Section VI Female Representative incumbent renewal (M. Fallacaro-Dougherty), term August 2023 August 2027, no challengers (May 2023 AC agenda action item)
  - 6.14.2 Winter Sports Chairs, term July 1, 2023 June 30, 2026, incumbent renewals (Alpine Skiing Jason Lehmbeck, Boys Basketball Larry Jones, Girls Basketball Chris Durr, Boys Bowling Dan Kaplan, Girls Bowling Joe Biondo, Cheerleading Justina Grudzinski, Boys Ice Hockey Rick Brooks, Girls Ice Hockey Rick Hopkins, Boys Indoor Track Pete Szymanski, Girls Indoor Track Emilio Mancino, Rifle Kristina Brown, Boys Swimming Nate Bourke & Tim Menges, Wrestling Mike DeBarbieri & Izzy Martinez, Girls Wrestling Alex Conti, Unified Bowling Doug Ames)
    \*No challengers; (May 2023 AC action item)
  - 6.14.3 *Motion to approve J. Rabey's resignation for the position of Superintendents Representative CARRIED Rabey/Lilleck*

## 6.14.4 Motion to approve T. Williams (BPS) as Superintendents Rep for the remainder of the current term (January 2023 through June 2023) CARRIED Rabey/McDuffie

6.15 Corporate Partners (M. DiFilippo)

Nothing to report

6.16 Hall of Fame (J. Dunnigan)

Nothing to report

- 6.17 Unified Sports (D. Ames)
  - Bowling & Basketball schedules are in the Arbiter
  - Basketball Pre Season Coaches Meeting ... March 9, 2023 E1B 5:00 6:30 PM / B2b
  - Post Season Unified End of the Year Meeting ... June 12, 2023 E1B 9:00 11:00 AM / Building B

## 7.0 SPECIAL COMMITTEE REPORTS

- 7.1 All WNY Scholar Athlete (J. Roth) Recently finished fall nomination period with about 1,300 nominations. There were 135 winners and 1,165 honorable mentions.
- 7.2 Charter Schools (M. DiFilippo)
  - 7.2.1 Placement of Charter Schools Update A recommendation from state ad hoc committee for the placement of charter schools will be voted on at the February 2023 state executive committee meeting.

## 8.0 **STATE COMMITTEE REPORTS** (informational only) Appendix H

- 8.1 Field Hockey, January 5, 2023
- 8.2 Outdoor Track, December 6, 2022
- 8.3 Tennis, December 12, 2022
- 8.4 Baseball, January 4, 2023
- 8.5 Cheerleading, December 8, 2023

## 9.0 **GUEST REPORTS**

- 9.1 NYSPHSAA (T. Nelson & R. Zayas)
  - As a result of the Damar Hamlin (Buffalo Bills) medical situation, media reached out to NYSPHSAA to inquire what plan is in place for student athletes in NYS. T. Nelson recommended to highly communicate to schools about the Anyone Can Save a Life Program.
  - R. Zayas is proposing to revise current NYSPHSAA meeting structure. Currently, NYSPHSAA meets as a Central Committee in July and the Executive Committee meets in October, February, and May. The intention of the proposal is to increase communication with principals and superintendents where there would an additional meeting of the Central Committee, October and May. The Executive Committee would meet in February. In July, a virtual executive committee meeting would be held. This revised schedule will save the association about \$50,000 a year and those savings could be directed towards recruitment and retention of officials and increasing participation in athletics.

- Starting winter championships next week. T. Nelson noted that this year will be the first ever Girls Wrestling Invitational. Alex Conti and his committee were acknowledged for a great job in promoting Girls Wrestling.
- 9.2 NYSAAA Report (J. Roth)
  - 9.2.1 Professional Development

A panel discussion for athletic directors will be held on January 24 at Erie 1 BOCES. Emergency action plans, mental health, budget transfers, coaching certifications, event management, etc. will be topics for discussion.

## 10.0 SPORTS REPORTS

10.1 Motion to approval of Fall 2022 post-season reports: Boys Soccer, Girls Soccer, Boys Volleyball, Girls Volleyball, Cross Country, Football, Girls Field Hockey, Girls Swimming, Girls Tennis, Girls Gymnastics with the exceptions as noted on the reports (Appendix I) CARRIED Zirkle/Reed

## 11.0 OLD BUSINESS

11.1 Constitution/By Laws/Policy Manual Ad Hoc Committee (M. Donahue)B. Banker was selected to chair this committee. The council was asked to submit their league representatives to M. DiFilippo no later than February 1.

## 12.0 **NEW BUSINESS**

12.1 Motion to approve the 2023-2024 meeting dates CARRIED

## Salisbury/Reed

- Sectional/Intersectional (Thurs. 9am Teleconference): Sept. 14, Oct.12, Jan. 11, Feb. 8, Apr. 4
- Finance (Thurs.12pm Teleconference): Sept. 14, Oct 12 (@ Section VI), Jan. 11, Feb. 8, Apr. 4
- Athletic Council: Sept. 20, Nov. 15, Jan. 17, Mar. 20, May 15
- Executive Committee: above AC dates plus (Teleconference) Oct.11, Dec. 13, Feb. 14, Apr. 17, June 12

## 13.0 GOOD OF THE ORDER/ADJOURNMENT

13.1 *Motion to adjourn* CARRIED Rabey/Fallacaro-Dougherty

Respectfully Submitted,

Bett Fadeley

Beth Fadeley Recording Secretary

## APPENDIX A Section VI NYSPHSAA, Inc. Treasurer's Report

As of January 10, 2023 Jan 10, 23

347,559.33

	Jan 10, 23
ASSETS	
Current Assets	
Checking/Savings	
1050 · Arbiter Pay	67,255.66
1030 · Bank of America Checking	111,418.78
1040 · Bank of America Money Market	225,973.87
1043 · Northwest Savings Bank	418,811.02
Total Checking/Savings	823,459.33
Total Current Assets	823,459.33
TOTAL ASSETS	823,459.33
LIABILITIES & EQUITY	0.00
Boys Ice Hockey Fees	162,000
Girls Ice Hockey Fees	49,500
Indoor Track Fees	114,400
Dedicated Funds for States	150,000
TOTAL	475,900.00

FUND BALANCE

## APPENDIX B Section VI Budget 2023-2024 (DRAFT)

		Section VI Budget 2023-2024	(DRAFT)		
Actual 2021-2022		Budget 2022-2023		Projection 2023-2024	
Erie 1 BOCES		Erie 1 BOCES	-1	Erie 1 BOCES	
Revenue		Revenue		Revenue	
Coordination Fees	\$ 367,046.00	Coordination Fees	\$ 365,000.00	Coordination Fees	\$ 382,000.00
BOCES Billing		BOCES Billing (estimate)	<u>\$</u>	BOCES Billing (estimate)	<u>\$</u>
Total Revenue	\$ 367,046.00	Total Revenue	\$ 365,000.00	Total Revenue	\$ 382,000.00
On eventing Functions		One mating Frances		On anothing Fundamenta	
Operating Expenses Salaries	\$233,143.00	Operating Expenses Salaries	\$ 234,000.00	Operating Expenses Salaries	\$ 235,000.00
Executive Director (Mark & Timm)	\$255,145.00	Executive Director (102,405)	\$ 234,000.00	Executive Director (105,000)	\$ 235,000.00
Office Staff (Beth & Pauline)		Office Staff (97,000)		Office Staff (100,000)	
Treasurer (30,000)		Treasurer (30,000)		Treasurer (30,000)	
Equipment	\$ 1,471.00	Equipment	\$ 1,500.00	Equipment	\$ 1,500.00
Supplies	\$ 1,247.00		\$ 1,000.00	Supplies	\$ 1,500.00
Contract Services	\$ 72,587.00	Contract Services	\$ 100,000.00	Contract Services	\$ 80,000.00
Benefits	\$ 87,627.00		\$ 100,000.00	Benefits	\$ 100,000.00
Computer/Technology	\$ 14,040.00		\$ 13,000.00	Computer/Technology	\$ 15,000.00
Rent/Utilities, Etc.	\$ 12,587.00		\$ 9,000.00	Rent/Utilities, Etc.	\$ 9,000.00
Print Shop	\$-	Print Shop	\$ 6,000.00	Print Shop	\$ 6,000.00
Total Operating Expenses	\$422,702.00	Total Operating Expenses	\$ 464,500.00	Total Operating Expenses	\$ 448,000.00
Section VI		Section VI		Section VI	- ·
Revenue		Revenue		Revenue	
Sports Programs		Sports Programs		Sports Programs	
Sectional	\$ 544,543.00	Sectional	\$ 500,000.00	Sectional	\$ 500,000.00
Regional	\$ 80,671.00	Regional	\$ 50,000.00	Regional	\$ 80,000.00
Boys Ice Hockey - Reg. Season	\$	Boys Ice Hockey - Reg. Season	\$ 250,000.00	Boys Ice Hockey - Reg. Season	\$ 250,000.00
Girls Ice Hockey - Reg. Season/Sec	\$	Girls Ice Hockey - Reg. Season/Sec	\$ 50,000.00	Girls Ice Hockey - Reg. Season/Sec	\$ 50,000.00
Indoor Track & Field - Reg. Season/Sec	<b>\$</b> 75,032.00	Indoor Track & Field - Reg. Season/Sec	\$ 105,000.00	Indoor Track & Field - Reg. Season/Sec	\$ 125,000.00
State Championships	<mark>\$ 39,896.00</mark>	State Championships	\$ 50,000.00	State Championships	\$ 50,000.00
Total Sports Programs	\$ 1,037,487.00	Total Sports Programs	\$ 1,005,000.00	Total Sports Programs	\$ 1,055,000.00
General Administration		General Administration		General Administration	
Dues Collected by Section	\$ <u>103,310.00</u>	Dues Collected by Section	\$ 103,000.00	Dues Collected by Section	\$ 120,000.00
Dues Collected by BOCES	\$ <u>367,046.00</u>	Dues Collected by BOCES	\$ 365,000.00	Dues Collected by BOCES	\$ 400,000.00
Interest Income	\$ <u>346.00</u>	Interest Income	\$ 1,000.00	Interest Income	\$ 1,000.00
Corporate Sponsorships	<mark>\$ 97,178.00</mark>	Corporate Sponsorships	\$ 100,000.00	Corporate Sponsorships	\$ 100,000.00
Media/Program AD's	\$5,543.00	Media/Program Sales	\$ 2,000.00	Media/Program Sales	\$ 2,000.00
Other Athletic Council Income	<u>\$ 62,817.00</u>	Other Athletic Council Income	<u>\$ 15,000.00</u>	Other Athletic Council Income	\$ 15,000.00
Total General Administration	\$ 636,240.00	Total General Administration	\$ 586,000.00	Total General Administration	\$ 638,000.00
Total Revenue	\$ 1,673,727.00	Total Revenue	\$ 1,591,000.00	Total Revenue	\$ 1,693,000.00
				Operating Expenses	
Operating Expenses		Operating Expenses			
Sports Programs		Sports Programs		Sports Programs	
Sports Programs Sectionals + Awards/Assignors	\$ 423,422.00	Sports Programs Sectionals + Awards/Assignors	\$ 430,000.00	Sports Programs Sectionals + Awards/Assignors	\$ 430,000.00
Sports Programs Sectionals + Awards/Assignors Regionals	\$ 44,458.00	Sports Programs Sectionals + Awards/Assignors Regionals	\$ 20,000.00	Sports Programs Sectionals + Awards/Assignors Regionals	\$ 50,000.00
Sports Programs Sectionals + Awards/Assignors Regionals Boys Ice Hockey	\$ 44,458.00 \$ 230,994.00	Sports Programs Sectionals + Awards/Assignors Regionals Boys Ice Hockey	\$ 20,000.00 \$ 235,000.00	Sports Programs Sectionals + Awards/Assignors Regionals Boys Ice Hockey	\$ 50,000.00 \$ 240,000.00
Sports Programs Sectionals + Awards/Assignors Regionals Boys Ice Hockey Girls Ice Hockey	\$ 44,458.00 \$ 230,994.00 \$ 46,856.00	Sports Programs Sectionals + Awards/Assignors Regionals Boys Ice Hockey Girls Ice Hockey	\$         20,000.00           \$         235,000.00           \$         45,000.00	Sports Programs Sectionals + Awards/Assignors Regionals Boys Ice Hockey Girls Ice Hockey	\$ 50,000.00 \$ 240,000.00 \$ 50,000.00
Sports Programs Sectionals + Awards/Assignors Regionals Boys Ice Hockey Girls Ice Hockey Indoor Track & Field	\$ 44,458.00 \$ 230,994.00 \$ 46,856.00 \$ 133,889.00	Sports Programs Sectionals + Awards/Assignors Regionals Boys Ice Hockey Girls Ice Hockey Indoor Track & Field	\$         20,000.00           \$         235,000.00           \$         45,000.00           \$         98,000.00	Sports Programs Sectionals + Awards/Assignors Regionals Boys Ice Hockey Girls Ice Hockey Indoor Track & Field	\$         50,000.00           \$         240,000.00           \$         50,000.00           \$         50,000.00           \$         130,000.00
Sports Programs Sectionals + Awards/Assignors Regionals Boys Ice Hockey Girls Ice Hockey Indoor Track & Field State Championships	\$ 44,458.00 \$ 230,994.00 \$ 46,856.00 \$ 133,889.00 \$ 168,218.00	Sports Programs Sectionals + Awards/Assignors Regionals Boys Ice Hockey Girls Ice Hockey Indoor Track & Field State Championships	\$         20,000.00           \$         235,000.00           \$         45,000.00           \$         98,000.00           \$         150,000.00	Sports Programs Sectionals + Awards/Assignors Regionals Boys Ice Hockey Girls Ice Hockey Indoor Track & Field State Championships	\$         50,000.00           \$         240,000.00           \$         50,000.00           \$         50,000.00           \$         130,000.00           \$         175,000.00
Sports Programs Sectionals + Awards/Assignors Regionals Boys Ice Hockey Girls Ice Hockey Indoor Track & Field	\$ 44,458.00 \$ 230,994.00 \$ 46,856.00 \$ 133,889.00	Sports Programs Sectionals + Awards/Assignors Regionals Boys Ice Hockey Girls Ice Hockey Indoor Track & Field	\$         20,000.00           \$         235,000.00           \$         45,000.00           \$         98,000.00	Sports Programs Sectionals + Awards/Assignors Regionals Boys Ice Hockey Girls Ice Hockey Indoor Track & Field	\$         50,000.00           \$         240,000.00           \$         50,000.00           \$         50,000.00           \$         130,000.00
Sports Programs Sectionals + Awards/Assignors Regionals Boys Ice Hockey Girls Ice Hockey Indoor Track & Field State Championships Total Sports Program Expense	\$ 44,458.00 \$ 230,994.00 \$ 46,856.00 \$ 133,889.00 \$ 168,218.00	Sports Programs Sectionals + Awards/Assignors Regionals Boys Ice Hockey Girls Ice Hockey Indoor Track & Field State Championships Total Sports Program Expense	\$         20,000.00           \$         235,000.00           \$         45,000.00           \$         98,000.00           \$         150,000.00	Sports Programs Sectionals + Awards/Assignors Regionals Boys Ice Hockey Girls Ice Hockey Indoor Track & Field State Championships Total Sports Program Expense	\$         50,000.00           \$         240,000.00           \$         50,000.00           \$         50,000.00           \$         130,000.00           \$         175,000.00
Sports Programs Sectionals + Awards/Assignors Regionals Boys Ice Hockey Girls Ice Hockey Indoor Track & Field State Championships Total Sports Program Expense General Administration/AC	\$         44,458.00           \$         230,994.00           \$         46,856.00           \$         133,889.00           \$         168,218.00           \$         1,047,837.00	Sports Programs Sectionals + Awards/Assignors Regionals Boys Ice Hockey Girls Ice Hockey Indoor Track & Field State Championships Total Sports Program Expense General Administration/AC	\$ 20,000.00 \$ 235,000.00 \$ 45,000.00 \$ 98,000.00 \$ 150,000.00 \$ 978,000.00	Sports Programs Sectionals + Awards/Assignors Regionals Boys Ice Hockey Girls Ice Hockey Indoor Track & Field State Championships Total Sports Program Expense General Administration/AC	\$         50,000.00           \$         240,000.00           \$         50,000.00           \$         130,000.00           \$         130,000.00           \$         175,000.00           \$         1,075,000.00
Sports Programs Sectionals + Awards/Assignors Regionals Boys Ice Hockey Girls Ice Hockey Indoor Track & Field State Championships Total Sports Program Expense General Administration/AC Medical Benefit (Exec. Dir.)	\$ 44,458.00 \$ 230,994.00 \$ 46,856.00 \$ 133,889.00 \$ 168,218.00	Sports Programs Sectionals + Awards/Assignors Regionals Boys Ice Hockey Girls Ice Hockey Indoor Track & Field State Championships Total Sports Program Expense General Administration/AC Medical Benefit (Exec. Dir.)	\$ 20,000.00 \$ 235,000.00 \$ 45,000.00 \$ 98,000.00 \$ 150,000.00 \$ 978,000.00 \$ 978,000.00 \$ \$ 8,000.00	Sports Programs Sectionals + Awards/Assignors Regionals Boys Ice Hockey Girls Ice Hockey Indoor Track & Field State Championships Total Sports Program Expense General Administration/AC Medical Benefit (Exec. Dir.)	\$ 50,000.00 \$ 240,000.00 \$ 50,000.00 \$ 130,000.00 \$ 175,000.00 \$ 1,075,000.00 \$ 21,000.00 \$ 21,000.00
Sports Programs Sectionals + Awards/Assignors Regionals Boys Ice Hockey Girls Ice Hockey Indoor Track & Field State Championships Total Sports Program Expense General Administration/AC Medical Benefit (Exec. Dir.) Vehicle Allowance (Exec. Dir.)	\$ 44,458.00 \$ 230,994.00 \$ 46,856.00 \$ 133,889.00 \$ 168,218.00 \$ 1,047,837.00 \$ 7,000.00 \$ -	Sports Programs Sectionals + Awards/Assignors Regionals Boys Ice Hockey Girls Ice Hockey Indoor Track & Field State Championships Total Sports Program Expense General Administration/AC Medical Benefit (Exec. Dir.) Vehicle Allowance (Exec. Dir.)	\$ 20,000.00 \$ 235,000.00 \$ 45,000.00 \$ 98,000.00 \$ 150,000.00 \$ 978,000.00 \$ 978,000.00 \$ 3,600.00	Sports Programs Sectionals + Awards/Assignors Regionals Boys Ice Hockey Girls Ice Hockey Indoor Track & Field State Championships Total Sports Program Expense General Administration/AC Medical Benefit (Exec. Dir.) Vehicle Allowance (Exec. Dir.)	\$ 50,000.00 \$ 240,000.00 \$ 50,000.00 \$ 130,000.00 \$ 175,000.00 \$ 1,075,000.00 \$ 21,000.00 \$ 21,000.00 \$ 21,000.00 \$ -
Sports Programs Sectionals + Awards/Assignors Regionals Boys Ice Hockey Girls Ice Hockey Indoor Track & Field State Championships Total Sports Program Expense General Administration/AC Medical Benefit (Exec. Dir.) Vehicle Allowance (Exec. Dir.) Audit/QB Services/Legal Fees	\$ 44,458.00 \$ 230,994.00 \$ 46,856.00 \$ 133,889.00 \$ 168,218.00 \$ 1,047,837.00 \$ 7,000.00 \$ - \$ 20,917.00	Sports Programs Sectionals + Awards/Assignors Regionals Boys Ice Hockey Girls Ice Hockey Indoor Track & Field State Championships Total Sports Program Expense General Administration/AC Medical Benefit (Exec. Dir.) Vehicle Allowance (Exec. Dir.) Audit/QB Services/Legal Fees	\$ 20,000.00 \$ 235,000.00 \$ 45,000.00 \$ 98,000.00 \$ 150,000.00 \$ 978,000.00 \$ 978,000.00 \$ 3,600.00 \$ 15,000.00	Sports Programs Sectionals + Awards/Assignors Regionals Boys Ice Hockey Girls Ice Hockey Indoor Track & Field State Championships Total Sports Program Expense General Administration/AC Medical Benefit (Exec. Dir.) Vehicle Allowance (Exec. Dir.) Audit/QB Services/Legal Fees	\$ 50,000.00 \$ 240,000.00 \$ 50,000.00 \$ 130,000.00 \$ 175,000.00 \$ 1,075,000.00 \$ 21,000.00 \$ 21,000.00 \$ 21,000.00 \$ 21,000.00
Sports Programs Sectionals + Awards/Assignors Regionals Boys Ice Hockey Girls Ice Hockey Indoor Track & Field State Championships Total Sports Program Expense General Administration/AC Medical Benefit (Exec. Dir.) Vehicle Allowance (Exec. Dir.) Audit/QB Services/Legal Fees Mileage (Treasurer)	\$ 44,458.00 \$ 230,994.00 \$ 46,856.00 \$ 133,889.00 \$ 168,218.00 \$ 1,047,837.00 \$ 7,000.00 \$ \$ 20,917.00 \$ 703.00	Sports Programs Sectionals + Awards/Assignors Regionals Boys Ice Hockey Girls Ice Hockey Indoor Track & Field State Championships Total Sports Program Expense General Administration/AC Medical Benefit (Exec. Dir.) Vehicle Allowance (Exec. Dir.) Audit/QB Services/Legal Fees Mileage (Treasurer)	\$ 20,000.00 \$ 235,000.00 \$ 45,000.00 \$ 98,000.00 \$ 978,000.00 \$ 978,000.00 \$ 978,000.00 \$ 3,600.00 \$ 3,600.00 \$ 15,000.00 \$ 700.00	Sports Programs Sectionals + Awards/Assignors Regionals Boys Ice Hockey Girls Ice Hockey Indoor Track & Field State Championships Total Sports Program Expense General Administration/AC Medical Benefit (Exec. Dir.) Vehicle Allowance (Exec. Dir.) Audit/QB Services/Legal Fees Mileage (Treasurer)	\$ 50,000.00           \$ 240,000.00           \$ 50,000.00           \$ 50,000.00           \$ 130,000.00           \$ 130,000.00           \$ 1,075,000.00           \$ 21,000.00           \$ 21,000.00           \$ 21,000.00           \$ 700.00
Sports Programs Sectionals + Awards/Assignors Regionals Boys Ice Hockey Girls Ice Hockey Indoor Track & Field State Championships Total Sports Program Expense General Administration/AC Medical Benefit (Exec. Dir.) Vehicle Allowance (Exec. Dir.) Audit/QB Services/Legal Fees Mileage (Treasurer) Meetings/Seminars/Catering	\$ 44,458.00 \$ 230,994.00 \$ 46,856.00 \$ 133,889.00 \$ 168,218.00 \$ 1,047,837.00 \$ 7,000.00 \$ \$ 20,917.00 \$ 703.00 \$ 13,087.00	Sports Programs Sectionals + Awards/Assignors Regionals Boys Ice Hockey Girls Ice Hockey Indoor Track & Field State Championships Total Sports Program Expense General Administration/AC Medical Benefit (Exec. Dir.) Vehicle Allowance (Exec. Dir.) Audit/QB Services/Legal Fees Mileage (Treasurer) Meetings/Seminars/Catering	\$ 20,000.00 \$ 235,000.00 \$ 45,000.00 \$ 98,000.00 \$ 98,000.00 \$ 978,000.00 \$ 978,000.00 \$ 3,600.00 \$ 3,600.00 \$ 15,000.00 \$ 15,000.00 \$ 14,000.00	Sports Programs Sectionals + Awards/Assignors Regionals Boys Ice Hockey Girls Ice Hockey Indoor Track & Field State Championships Total Sports Program Expense General Administration/AC Medical Benefit (Exec. Dir.) Vehicle Allowance (Exec. Dir.) Audit/QB Services/Legal Fees Mileage (Treasurer) Meetings/Seminars/Catering	\$ 50,000.00 \$ 240,000.00 \$ 50,000.00 \$ 130,000.00 \$ 175,000.00 \$ 1,075,000.00 \$ 21,000.00 \$ 21,000.00 \$ 21,000.00 \$ 20,000.00 \$ 700.00 \$ 15,000.00
Sports Programs Sectionals + Awards/Assignors Regionals Boys Ice Hockey Girls Ice Hockey Indoor Track & Field State Championships Total Sports Program Expense General Administration/AC Medical Benefit (Exec. Dir.) Vehicle Allowance (Exec. Dir.) Audit/QB Services/Legal Fees Mileage (Treasurer) Meetings/Seminars/Catering Sportsmanship/HOF/Veterans	\$ 44,458.00 \$ 230,994.00 \$ 46,856.00 \$ 133,889.00 \$ 168,218.00 \$ 1,047,837.00 \$ 7,000.00 \$ \$ 20,917.00 \$ 703.00 \$ 13,087.00 \$ 10,981.00	Sports Programs Sectionals + Awards/Assignors Regionals Boys Ice Hockey Girls Ice Hockey Indoor Track & Field State Championships Total Sports Program Expense General Administration/AC Medical Benefit (Exec. Dir.) Vehicle Allowance (Exec. Dir.) Audit/QB Services/Legal Fees Mileage (Treasurer) Meetings/Seminars/Catering Sportsmanship/HOF/Veterans	\$ 20,000.00 \$ 235,000.00 \$ 45,000.00 \$ 98,000.00 \$ 98,000.00 \$ 978,000.00 \$ 978,000.00 \$ 3,600.00 \$ 15,000.00 \$ 15,000.00 \$ 14,000.00 \$ 12,000.00	Sports Programs Sectionals + Awards/Assignors Regionals Boys Ice Hockey Girls Ice Hockey Indoor Track & Field State Championships Total Sports Program Expense General Administration/AC Medical Benefit (Exec. Dir.) Vehicle Allowance (Exec. Dir.) Audit/QB Services/Legal Fees Mileage (Treasurer) Meetings/Seminars/Catering Sportsmanship/HOF/Veterans	\$ 50,000.00           \$ 240,000.00           \$ 50,000.00           \$ 50,000.00           \$ 130,000.00           \$ 130,000.00           \$ 1,075,000.00           \$ 21,000.00           \$ 21,000.00           \$ 21,000.00           \$ 50,000.00           \$ 21,000.00           \$ 21,000.00           \$ 20,000.00           \$ 12,000.00
Sports Programs         Sectionals + Awards/Assignors         Regionals         Boys Ice Hockey         Girls Ice Hockey         Indoor Track & Field         State Championships         Total Sports Program Expense         General Administration/AC         Medical Benefit (Exec. Dir.)         Vehicle Allowance (Exec. Dir.)         Audit/QB Services/Legal Fees         Mileage (Treasurer)         Meetings/Seminars/Catering         Sportsmanship/HOF/Veterans         Misc/Bank Fees	\$ 44,458.00 \$ 230,994.00 \$ 46,856.00 \$ 133,889.00 \$ 168,218.00 \$ 1,047,837.00 \$ 7,000.00 \$ \$ 20,917.00 \$ 703.00 \$ 13,087.00 \$ 13,087.00 \$ 10,981.00 \$ 47,927.00	Sports Programs Sectionals + Awards/Assignors Regionals Boys Ice Hockey Girls Ice Hockey Indoor Track & Field State Championships Total Sports Program Expense General Administration/AC Medical Benefit (Exec. Dir.) Vehicle Allowance (Exec. Dir.) Vehicle Allowance (Exec. Dir.) Audit/QB Services/Legal Fees Mileage (Treasurer) Meetings/Seminars/Catering Sportsmanship/HOF/Veterans Misc/Bank Fees	\$ 20,000.00 \$ 235,000.00 \$ 45,000.00 \$ 98,000.00 \$ 150,000.00 \$ 978,000.00 \$ 3,600.00 \$ 3,600.00 \$ 15,000.00 \$ 15,000.00 \$ 14,000.00 \$ 12,000.00 \$ 1,500.00	Sports Programs Sectionals + Awards/Assignors Regionals Boys Ice Hockey Girls Ice Hockey Indoor Track & Field State Championships Total Sports Program Expense General Administration/AC Medical Benefit (Exec. Dir.) Vehicle Allowance (Exec. Dir.) Audit/QB Services/Legal Fees Mileage (Treasurer) Meetings/Seminars/Catering Sportsmanship/HOF/Veterans Misc/Bank Fees	\$ 50,000.00 \$ 240,000.00 \$ 130,000.00 \$ 130,000.00 \$ 175,000.00 \$ 1,075,000.00 \$ 21,000.00 \$ 21,000.00 \$ 20,000.00 \$ 700.00 \$ 15,000.00 \$ 12,000.00 \$ 1,500.00 \$ 1,500.00
Sports Programs Sectionals + Awards/Assignors Regionals Boys Ice Hockey Girls Ice Hockey Indoor Track & Field State Championships Total Sports Program Expense General Administration/AC Medical Benefit (Exec. Dir.) Vehicle Allowance (Exec. Dir.) Vehicle Allowance (Exec. Dir.) Audit/QB Services/Legal Fees Mileage (Treasurer) Meetings/Seminars/Catering Sportsmanship/HOF/Veterans Misc/Bank Fees Chair Stipends/Insurance	\$ 44,458.00 \$ 230,994.00 \$ 46,856.00 \$ 133,889.00 \$ 168,218.00 \$ 1,047,837.00 \$ 7,000.00 \$ 7,000.00 \$ 7,000.00 \$ 7,000.00 \$ 7,000.00 \$ 13,087.00 \$ 13,087.00 \$ 13,087.00 \$ 14,052.00	Sports Programs Sectionals + Awards/Assignors Regionals Boys Ice Hockey Girls Ice Hockey Indoor Track & Field State Championships Total Sports Program Expense General Administration/AC Medical Benefit (Exec. Dir.) Vehicle Allowance (Exec. Dir.) Audit/QB Services/Legal Fees Mileage (Treasurer) Meetings/Seminars/Catering Sportsmanship/HOF/Veterans Misc/Bank Fees Chair Stipends/Insurance	\$ 20,000.00 \$ 235,000.00 \$ 45,000.00 \$ 98,000.00 \$ 98,000.00 \$ 978,000.00 \$ 978,000.00 \$ 978,000.00 \$ 3,600.00 \$ 15,000.00 \$ 15,000.00 \$ 12,000.00 \$ 1,500.00 \$ 40,000.00	Sports Programs Sectionals + Awards/Assignors Regionals Boys Ice Hockey Girls Ice Hockey Indoor Track & Field State Championships Total Sports Program Expense General Administration/AC Medical Benefit (Exec. Dir.) Vehicle Allowance (Exec. Dir.) Audit/QB Services/Legal Fees Mileage (Treasurer) Meetings/Seminars/Catering Sportsmanship/HOF/Veterans Misc/Bank Fees Chair Stipends/Insurance	\$ 50,000.00 \$ 240,000.00 \$ 50,000.00 \$ 130,000.00 \$ 175,000.00 \$ 1,075,000.00 \$ 21,000.00 \$ 21,000.00 \$ 700.00 \$ 15,000.00 \$ 15,000.00 \$ 45,000.00
Sports Programs         Sectionals + Awards/Assignors         Regionals         Boys Ice Hockey         Girls Ice Hockey         Indoor Track & Field         State Championships         Total Sports Program Expense         General Administration/AC         Medical Benefit (Exec. Dir.)         Vehicle Allowance (Exec. Dir.)         Audit/QB Services/Legal Fees         Mileage (Treasurer)         Meetings/Seminars/Catering         Sportsmanship/HOF/Veterans         Mis/Bank Fees         Chair Stipends/Insurance         Form X/Arbiter	\$ 44,458.00 \$ 230,994.00 \$ 46,856.00 \$ 133,889.00 \$ 168,218.00 \$ 1,047,837.00 \$ 7,000.00 \$ 7,000.00 \$ 7,000.00 \$ 7,000.00 \$ 13,087.00 \$ 10,981.00 \$ 47,927.00 \$ 41,052.00 \$ 7,909.00	Sports Programs Sectionals + Awards/Assignors Regionals Boys Ice Hockey Girls Ice Hockey Indoor Track & Field State Championships Total Sports Program Expense General Administration/AC Medical Benefit (Exec. Dir.) Vehicle Allowance (Exec. Dir.) Vehicle Allowance (Exec. Dir.) Audit/QB Services/Legal Fees Mileage (Treasurer) Meetings/Seminars/Catering Sportsmanship/HOF/Veterans Misc/Bank Fees Chair Stipends/Insurance Form X/Arbiter	\$ 20,000.00 \$ 235,000.00 \$ 45,000.00 \$ 98,000.00 \$ 98,000.00 \$ 978,000.00 \$ 978,000.00 \$ 3,600.00 \$ 15,000.00 \$ 15,000.00 \$ 12,000.00 \$ 12,000.00 \$ 1,500.00 \$ 20,000.00 \$ 20,000.00	Sports Programs Sectionals + Awards/Assignors Regionals Boys Ice Hockey Girls Ice Hockey Indoor Track & Field State Championships Total Sports Program Expense General Administration/AC Medical Benefit (Exec. Dir.) Vehicle Allowance (Exec. Dir.) Vehicle Allowance (Exec. Dir.) Audit/QB Services/Legal Fees Mileage (Treasurer) Meetings/Seminars/Catering Sportsmanship/HOF/Veterans Misc/Bank Fees Chair Stipends/Insurance Form X/Arbiter	\$ 50,000.00 \$ 240,000.00 \$ 50,000.00 \$ 130,000.00 \$ 175,000.00 \$ 1,075,000.00 \$ 21,000.00 \$ 21,000.00 \$ 20,000.00 \$ 15,000.00 \$ 12,000.00 \$ 15,000.00 \$ 45,000.00 \$ 20,000.00
Sports Programs Sectionals + Awards/Assignors Regionals Boys Ice Hockey Girls Ice Hockey Indoor Track & Field State Championships Total Sports Program Expense General Administration/AC Medical Benefit (Exec. Dir.) Vehicle Allowance (Exec. Dir.) Vehicle Allowance (Exec. Dir.) Audit/QB Services/Legal Fees Mileage (Treasurer) Meetings/Seminars/Catering Sportsmanship/HOF/Veterans Misc/Bank Fees Chair Stipends/Insurance Form X/Arbiter Supplies/Office/Apparel/Printing	\$ 44,458.00 \$ 230,994.00 \$ 46,856.00 \$ 133,889.00 \$ 168,218.00 \$ 1,047,837.00 \$ 7,000.00 \$ 7,000.00 \$ 7,000.00 \$ 7,000.00 \$ 13,087.00 \$ 13,087.00 \$ 13,087.00 \$ 10,981.00 \$ 47,927.00 \$ 41,052.00 \$ 7,909.00 \$ 7,083.00	Sports Programs Sectionals + Awards/Assignors Regionals Boys Ice Hockey Girls Ice Hockey Indoor Track & Field State Championships Total Sports Program Expense General Administration/AC Medical Benefit (Exec. Dir.) Vehicle Allowance (Exec. Dir.) Vehicle Allowance (Exec. Dir.) Audit/QB Services/Legal Fees Mileage (Treasurer) Meetings/Seminars/Catering Sportsmanship/HOF/Veterans Misc/Bank Fees Chair Stipends/Insurance Form X/Arbiter Supplies/Office/Apparel/Printing	\$ 20,000.00 \$ 235,000.00 \$ 45,000.00 \$ 98,000.00 \$ 978,000.00 \$ 978,000.00 \$ 978,000.00 \$ 3,600.00 \$ 15,000.00 \$ 15,000.00 \$ 12,000.00 \$ 12,000.00 \$ 1,500.00 \$ 1,000.00 \$ 1	Sports Programs Sectionals + Awards/Assignors Regionals Boys Ice Hockey Girls Ice Hockey Indoor Track & Field State Championships Total Sports Program Expense General Administration/AC Medical Benefit (Exec. Dir.) Vehicle Allowance (Exec. Dir.) Vehicle Allowance (Exec. Dir.) Audit/QB Services/Legal Fees Mileage (Treasurer) Meetings/Seminars/Catering Sportsmanship/HOF/Veterans Misc/Bank Fees Chair Stipends/Insurance Form X/Arbiter Supplies/Office/Apparel/Printing	\$ 50,000.00 \$ 240,000.00 \$ 50,000.00 \$ 130,000.00 \$ 175,000.00 \$ 1,075,000.00 \$ 1,075,000.00 \$ 21,000.00 \$ 700.00 \$ 15,000.00 \$ 15,000.00 \$ 1,500.00 \$ 20,000.00 \$ 20,000.00 \$ 20,000.00 \$ 20,000.00 \$ 10,000.00
Sports Programs Sectionals + Awards/Assignors Regionals Boys Ice Hockey Girls Ice Hockey Indoor Track & Field State Championships Total Sports Program Expense General Administration/AC Medical Benefit (Exec. Dir.) Vehicle Allowance (Exec. Dir.) Vehicle Allowance (Exec. Dir.) Audit/QB Services/Legal Fees Mileage (Treasurer) Meetings/Seminars/Catering Sportsmanship/HOF/Veterans Misc/Bank Fees Chair Stipends/Insurance Form X/Arbiter Supplies/Office/Apparel/Printing Ads/Sponsor/Donation	\$ 44,458.00 \$ 230,994.00 \$ 46,856.00 \$ 133,889.00 \$ 168,218.00 \$ 1,047,837.00 \$ 7,000.00 \$ 7,000.00 \$ 7,000.00 \$ 10,981.00 \$ 47,927.00 \$ 41,052.00 \$ 7,909.00 \$ 7,083.00 \$ 975.00	Sports Programs Sectionals + Awards/Assignors Regionals Boys Ice Hockey Girls Ice Hockey Indoor Track & Field State Championships Total Sports Program Expense General Administration/AC Medical Benefit (Exec. Dir.) Vehicle Allowance (Exec. Dir.) Audit/QB Services/Legal Fees Mileage (Treasurer) Meetings/Seminars/Catering Sportsmanship/HOF/Veterans Misc/Bank Fees Chair Stipends/Insurance Form X/Arbiter Supplies/Office/Apparel/Printing Ads/Sponsor/Donation	\$ 20,000.00 \$ 235,000.00 \$ 45,000.00 \$ 98,000.00 \$ 978,000.00 \$ 978,000.00 \$ 978,000.00 \$ 3,600.00 \$ 15,000.00 \$ 15,000.00 \$ 12,000.00 \$ 1,500.00 \$ 1,500.00 \$ 1,500.00 \$ 2,500.00 \$ 2,500.00	Sports Programs Sectionals + Awards/Assignors Regionals Boys Ice Hockey Girls Ice Hockey Indoor Track & Field State Championships Total Sports Program Expense General Administration/AC Medical Benefit (Exec. Dir.) Vehicle Allowance (Exec. Dir.) Audit/QB Services/Legal Fees Mileage (Treasurer) Meetings/Seminars/Catering Sportsmanship/HOF/Veterans Misc/Bank Fees Chair Stipends/Insurance Form X/Arbiter Supplies/Office/Apparel/Printing Ads/Sponsor/Donation	\$ 50,000.00 \$ 240,000.00 \$ 50,000.00 \$ 130,000.00 \$ 130,000.00 \$ 1,075,000.00 \$ 1,075,000.00 \$ 21,000.00 \$ 21,000.00 \$ 15,000.00 \$ 15,000.00 \$ 15,000.00 \$ 45,000.00 \$ 2,500.00 \$ 2,500.00
Sports Programs         Sectionals + Awards/Assignors         Regionals         Boys Ice Hockey         Girls Ice Hockey         Indoor Track & Field         State Championships         Total Sports Program Expense         General Administration/AC         Medical Benefit (Exec. Dir.)         Vehicle Allowance (Exec. Dir.)         Audit/QB Services/Legal Fees         Mileage (Treasurer)         Meetings/Seminars/Catering         Sportsmanship/HOF/Veterans         Misc/Bank Fees         Chair Stipends/Insurance         Form X/Arbiter         Supplies/Office/Apparel/Printing         Ads/Sponsor/Donation         NYSAA/NIAAA/PD	\$ 44,458.00 \$ 230,994.00 \$ 46,856.00 \$ 133,889.00 \$ 168,218.00 \$ 1,047,837.00 \$ 20,917.00 \$ 7,000.00 \$ 7,000.00 \$ 13,087.00 \$ 10,981.00 \$ 47,927.00 \$ 41,052.00 \$ 7,909.00 \$ 7,083.00 \$ 975.00 \$ 3,345.00	Sports Programs Sectionals + Awards/Assignors Regionals Boys Ice Hockey Girls Ice Hockey Indoor Track & Field State Championships Total Sports Program Expense General Administration/AC Medical Benefit (Exec. Dir.) Vehicle Allowance (Exec. Dir.) Audit/QB Services/Legal Fees Mileage (Treasurer) Meetings/Seminars/Catering Sportsmanship/HOF/Veterans Misc/Bank Fees Chair Stipends/Insurance Form X/Arbiter Supplies/Office/Apparel/Printing Ads/Sponsor/Donation NYSAAA/NIAAA/PD	\$ 20,000.00 \$ 235,000.00 \$ 45,000.00 \$ 98,000.00 \$ 978,000.00 \$ 978,000.00 \$ 978,000.00 \$ 3,600.00 \$ 15,000.00 \$ 15,000.00 \$ 12,000.00 \$ 12,000.00 \$ 20,000.00 \$ 2,500.00 \$ 3,500.00	Sports Programs         Sectionals + Awards/Assignors         Regionals         Boys Ice Hockey         Girls Ice Hockey         Indoor Track & Field         State Championships         Total Sports Program Expense         General Administration/AC         Medical Benefit (Exec. Dir.)         Vehicle Allowance (Exec. Dir.)         Audit/QB Services/Legal Fees         Mileage (Treasurer)         Meetings/Seminars/Catering         Sportsmanship/HOF/Veterans         Misc/Bank Fees         Chair Stipends/Insurance         Form X/Arbiter         Supplies/Office/Apparel/Printing         Ads/Sponsor/Donation         NYSAAA/NIAAA/PD	\$ 50,000.00 \$ 240,000.00 \$ 50,000.00 \$ 130,000.00 \$ 175,000.00 \$ 1,075,000.00 \$ 1,075,000.00 \$ 21,000.00 \$ 700.00 \$ 15,000.00 \$ 15,000.00 \$ 15,000.00 \$ 45,000.00 \$ 2,500.00 \$ 2,500.00 \$ 3,500.00
Sports Programs         Sectionals + Awards/Assignors         Regionals         Boys Ice Hockey         Girls Ice Hockey         Indoor Track & Field         State Championships         Total Sports Program Expense         General Administration/AC         Medical Benefit (Exec. Dir.)         Vehicle Allowance (Exec. Dir.)         Audit/QB Services/Legal Fees         Mileage (Treasurer)         Meetings/Seminars/Catering         Sportsmanship/HOF/Veterans         Misc/Bank Fees         Chair Stipends/Insurance         Form X/Arbiter         Supplies/Office/Apparel/Printing         Ads/Sponsor/Donation         NYSAAA/NIAAA/PD         Total Athletic Council	\$ 44,458.00 \$ 230,994.00 \$ 46,856.00 \$ 133,889.00 \$ 168,218.00 \$ 1,047,837.00 \$ 7,000.00 \$ 7,000.00 \$ 7,000.00 \$ 13,087.00 \$ 13,087.00 \$ 13,087.00 \$ 47,927.00 \$ 41,052.00 \$ 7,083.00 \$ 7,083.00 \$ 975.00 \$ 3,345.00 \$ 160,979.00	Sports Programs         Sectionals + Awards/Assignors         Regionals         Boys Ice Hockey         Girls Ice Hockey         Indoor Track & Field         State Championships         Total Sports Program Expense         General Administration/AC         Medical Benefit (Exec. Dir.)         Vehicle Allowance (Exec. Dir.)         Audit/QB Services/Legal Fees         Mileage (Treasurer)         Meetings/Seminars/Catering         Sportsmanship/HOF/Veterans         Misc/Bank Fees         Chair Stipends/Insurance         Form X/Arbiter         Supplies/Office/Apparel/Printing         Ads/Sponsor/Donation         NYSAAA/NIAAA/PD         Total General Admin/AC Expense	\$ 20,000.00 \$ 235,000.00 \$ 45,000.00 \$ 98,000.00 \$ 978,000.00 \$ 978,000.00 \$ 978,000.00 \$ 3,600.00 \$ 3,600.00 \$ 15,000.00 \$ 12,000.00 \$ 12,000.00 \$ 40,000.00 \$ 20,000.00 \$ 2,500.00 \$ 3,500.00 \$ 3,500.00 \$ 130,800.00	Sports Programs         Sectionals + Awards/Assignors         Regionals         Boys Ice Hockey         Girls Ice Hockey         Indoor Track & Field         State Championships         Total Sports Program Expense         General Administration/AC         Medical Benefit (Exec. Dir.)         Vehicle Allowance (Exec. Dir.)         Audit/QB Services/Legal Fees         Mileage (Treasurer)         Meetings/Seminars/Catering         Sportsmanship/HOF/Veterans         Misc/Bank Fees         Chair Stipends/Insurance         Form X/Arbiter         Supplies/Office/Apparel/Printing         Ads/Sponsor/Donation         NYSAAA/NIAAA/PD         Total General Admin/AC Expense	\$ 50,000.00 \$ 240,000.00 \$ 50,000.00 \$ 130,000.00 \$ 175,000.00 \$ 1,075,000.00 \$ 1,075,000.00 \$ 21,000.00 \$ 20,000.00 \$ 15,000.00 \$ 15,000.00 \$ 15,000.00 \$ 45,000.00 \$ 2,500.00 \$ 2,500.00 \$ 3,500.00 \$ 151,200.00
Sports Programs         Sectionals + Awards/Assignors         Regionals         Boys Ice Hockey         Girls Ice Hockey         Indoor Track & Field         State Championships         Total Sports Program Expense         General Administration/AC         Medical Benefit (Exec. Dir.)         Vehicle Allowance (Exec. Dir.)         Audit/QB Services/Legal Fees         Mileage (Treasurer)         Meetings/Seminars/Catering         Sportsmanship/HOF/Veterans         Misc/Bank Fees         Chair Stipends/Insurance         Form X/Arbiter         Supplies/Office/Apparel/Printing         Ads/Sponsor/Donation         NYSAAA/NIAAA/PD         Total Athletic Council         Total Operating Expenses	\$ 44,458.00 \$ 230,994.00 \$ 46,856.00 \$ 133,889.00 \$ 168,218.00 \$ 1,047,837.00 \$ 7,000.00 \$ \$ 20,917.00 \$ 20,917.00 \$ 13,087.00 \$ 13,087.00 \$ 13,087.00 \$ 13,087.00 \$ 47,927.00 \$ 41,052.00 \$ 7,909.00 \$ 7,909.00 \$ 7,083.00 \$ 975.00 \$ 3,345.00 \$ 160,979.00 \$ 160,979.00 \$ 160,979.00 \$ 1631,518.00	Sports Programs Sectionals + Awards/Assignors Regionals Boys Ice Hockey Girls Ice Hockey Indoor Track & Field State Championships Total Sports Program Expense General Administration/AC Medical Benefit (Exec. Dir.) Vehicle Allowance (Exec. Dir.) Audit/QB Services/Legal Fees Mileage (Treasurer) Meetings/Seminars/Catering Sportsmanship/HOF/Veterans Misc/Bank Fees Chair Stipends/Insurance Form X/Arbiter Supplies/Office/Apparel/Printing Ads/Sponsor/Donation NYSAAA/NIAAA/PD Total General Admin/AC Expense <b>Total Operating Expenses</b>	\$ 20,000.00 \$ 235,000.00 \$ 45,000.00 \$ 98,000.00 \$ 98,000.00 \$ 978,000.00 \$ 978,000.00 \$ 3,600.00 \$ 15,000.00 \$ 15,000.00 \$ 12,000.00 \$ 12,000.00 \$ 12,000.00 \$ 1,500.00 \$ 20,000.00 \$ 20,000.00 \$ 10,000.00 \$ 10,000.00 \$ 13,500.00 \$ 130,800.00 \$ 1,573,300.00	Sports Programs         Sectionals + Awards/Assignors         Regionals         Boys Ice Hockey         Girls Ice Hockey         Indoor Track & Field         State Championships         Total Sports Program Expense         General Administration/AC         Medical Benefit (Exec. Dir.)         Vehicle Allowance (Exec. Dir.)         Audit/QB Services/Legal Fees         Mileage (Treasurer)         Meetings/Seminars/Catering         Sportsmanship/HOF/Veterans         Misc/Bank Fees         Chair Stipends/Insurance         Form X/Arbiter         Supplies/Office/Apparel/Printing         Ads/Sponsor/Donation         NYSAAA/NIAAA/PD         Total General Admin/AC Expense	\$ 50,000.00 \$ 240,000.00 \$ 130,000.00 \$ 130,000.00 \$ 175,000.00 \$ 1,075,000.00 \$ 21,000.00 \$ 20,000.00 \$ 20,000.00 \$ 15,000.00 \$ 15,000.00 \$ 15,000.00 \$ 45,000.00 \$ 20,000.00 \$ 20,000.00 \$ 1,500.00 \$ 15,000.00 \$ 16,000.00 \$ 16,000.00
Sports Programs         Sectionals + Awards/Assignors         Regionals         Boys Ice Hockey         Girls Ice Hockey         Indoor Track & Field         State Championships         Total Sports Program Expense         General Administration/AC         Medical Benefit (Exec. Dir.)         Vehicle Allowance (Exec. Dir.)         Audit/QB Services/Legal Fees         Mileage (Treasurer)         Meetings/Seminars/Catering         Sportsmanship/HOF/Veterans         Misc/Bank Fees         Chair Stipends/Insurance         Form X/Arbiter         Supplies/Office/Apparel/Printing         Add/Sponsor/Donation         NYSAAA/NIAAA/PD         Total Athletic Council	\$ 44,458.00 \$ 230,994.00 \$ 46,856.00 \$ 133,889.00 \$ 168,218.00 \$ 1,047,837.00 \$ 7,000.00 \$ 7,000.00 \$ 20,917.00 \$ 20,917.00 \$ 13,087.00 \$ 13,087.00 \$ 13,087.00 \$ 47,927.00 \$ 41,052.00 \$ 7,999.00 \$ 7,999.00 \$ 7,083.00 \$ 3,345.00 \$ 3,345.00 \$ 160,979.00 \$ 1,631,518.00 \$ 42,209.00	Sports Programs         Sectionals + Awards/Assignors         Regionals         Boys Ice Hockey         Girls Ice Hockey         Indoor Track & Field         State Championships         Total Sports Program Expense         General Administration/AC         Medical Benefit (Exec. Dir.)         Vehicle Allowance (Exec. Dir.)         Audit/QB Services/Legal Fees         Mileage (Treasurer)         Meetings/Seminars/Catering         Sportsmanship/HOF/Veterans         Misc/Bank Fees         Chair Stipends/Insurance         Form X/Arbiter         Supplies/Office/Apparel/Printing         Ads/Sponsor/Donation         NYSAAA/NIAAA/PD         Total General Admin/AC Expense	\$ 20,000.00 \$ 235,000.00 \$ 45,000.00 \$ 98,000.00 \$ 978,000.00 \$ 978,000.00 \$ 978,000.00 \$ 3,600.00 \$ 3,600.00 \$ 15,000.00 \$ 12,000.00 \$ 12,000.00 \$ 40,000.00 \$ 20,000.00 \$ 2,500.00 \$ 3,500.00 \$ 3,500.00 \$ 130,800.00	Sports Programs         Sectionals + Awards/Assignors         Regionals         Boys Ice Hockey         Girls Ice Hockey         Indoor Track & Field         State Championships         Total Sports Program Expense         General Administration/AC         Medical Benefit (Exec. Dir.)         Vehicle Allowance (Exec. Dir.)         Audit/QB Services/Legal Fees         Mileage (Treasurer)         Meetings/Seminars/Catering         Sportsmanship/HOF/Veterans         Misc/Bank Fees         Chair Stipends/Insurance         Form X/Arbiter         Supplies/Office/Apparel/Printing         Ads/Sponsor/Donation         NYSAAA/NIAAA/PD         Total General Admin/AC Expense	\$ 50,000.00 \$ 240,000.00 \$ 50,000.00 \$ 130,000.00 \$ 175,000.00 \$ 1,075,000.00 \$ 1,075,000.00 \$ 21,000.00 \$ 20,000.00 \$ 15,000.00 \$ 15,000.00 \$ 15,000.00 \$ 45,000.00 \$ 2,500.00 \$ 2,500.00 \$ 3,500.00 \$ 151,200.00

## **APPENDIX C**

## Section VI Football Alignments 2023

## AA

Hutch Tech 3033 Bennett 1984 Niagara Falls 1547 Lancaster 1230 Jamestown 1091 Orchard Park 1083 Frontier 1035

## A1

Lockport 1007 Williamsville North 981 Clarence 936 Niagara-Wheatfield 872 McKinley 834 West Seneca West 830 Kenmore West 822

## A2

Sweet Home 789 North Tonawanda 749 Hamburg 747 Williamsville East 711 Starpoint 699 Grand Island 666

## **B1**

Amherst 650 Kenmore East 645 Williamsville South 573 South Park 564 West Seneca East 557 Health Sciences/Global 527 Cheektowaga 513 Pioneer 513

## **B2**

Lake Shore 512 Burgard/BA 507 Maryvale 482 Lew-Port 474 Iroquois 467 Dunkirk 462 Albion 440

## **B3**

East Aurora/Hol. 430 Olean 420 Lackawanna 410 Tonawanda 404 Depew 402 Springville 401 Alden 398 WNY Maritime/Tapestry 387

## C North

Roy-Hart/Barker 348 Medina 344 Akron 336 Eden/NC 318 Newfane 315 Cleveland Hill 288 JFK 276

## C South

Falconer/CV/MG 384 Fredonia 339 Southwestern 317 Salamanca 288 Portville 269 Silver Creek/Forest 267 Chautaugua Lake/Broc/West 263

## D

Gowanda/PV 256 Wilson 243 Randolph 201 Franklinville/Ellicottville 179 Catt-Little Valley 177 CSP 173

8 Man Allegany-Limestone Frewsburg

AA - 1025 and up A - 665-1024 B - 385-664 C - 261-384 D - 260 and down

## APPENDIX D

## Section VI Sport Standard Riflery

https://s3.amazonaws.com/Section VI.org/documents/2022/2/15/Section VI\_Handbook\_002.pdf#page=85 Jurisdiction for this sport is at the Sectional level as per Section VI Championship Philosophy

Below is from Section VI Handbook Page 87 http://www.Section VI.org/Resources/Handbook

15. R I F L E R Y **15.01 Rules:** NRA (National Rifle Association); NRA Precision Air Rifle Position rules will be followed.

## 15.02 Maximum Number of contests: 16

**15.03 Practice Requirements:** Number of practices to represent school 6 (individual)

15.04 Nights rest between contests: 1 night

15.05 Individual contests limitation per day: 1 contest

- 15.06 Scrimmage limitations per day: 1 scrimmage
- 15.07 Waivers of NRA Rifle Rules: None.

## **15.08 Section VI Rifle Rules:**

1. For competition between teams in both 3 Pair rifle and air rifle, four (4) contestants may fire with all four (4) scores to count for the team score.

2. The home team is to furnish official NRA targets for both teams.

3. All safety precautions must be observed at all times. Rifles shall be cased when transported. Competitors shall wear hearing protective devices. The use of eye protection is recommended.

4. Coaching will be permitted for air rifle during Regional competition. (Oct. 2006)5. Bipods are permitted to be attached to air rifles and used during Standing Air RiflePositions at all season matches and Regional Championship

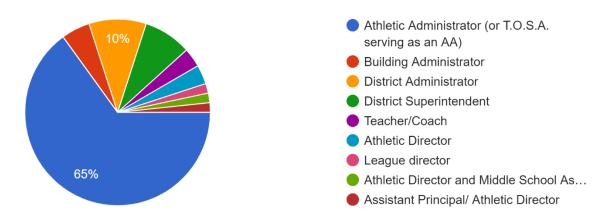
## 15.09 Rifle Scrimmage Rules: None.

## 15.10 Rifle Championship Week #: N/A

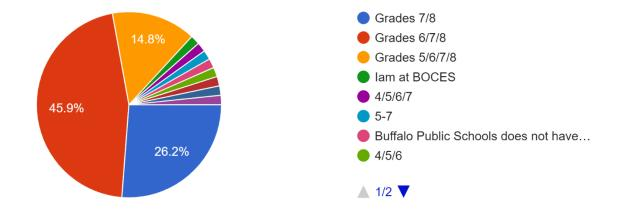
## **APPENIDIX E**

## Modified Athletics 6th Grade Addition Survey Results

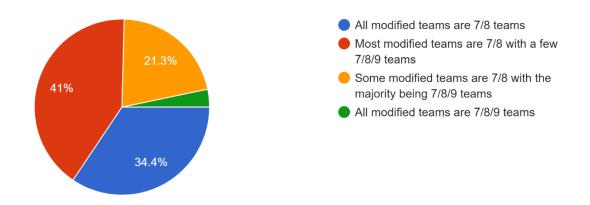
## Please check the following that best describes your current position. 60 responses



The middle school in my district uses the following grade structure: 61 responses

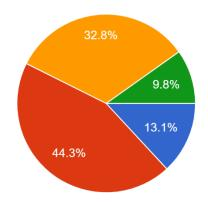


My district's modified teams best align with which of the following statements: 61 responses



Please select the option that best reflects your beliefs regarding the addition of 6th grade students to the modified level of interscholastic sports.

61 responses



- I am in complete support of adding 6th grade students.
- I am in support, but would like to know more details.
- I am hesitant to support this idea, but would be open to hearing more details.
- I am against the idea of adding 6th grade students to this level.

NŸSPHSA/

Executive Committee Meeting – October 19, 2022

## Handbook Committee – Removing the NYSPHSAA Note under Mixed Competition

Action Item
 X
 Discussion Item
 Informational Item

Alerion trent pers

## **Presenter:**

Pat Pizzarelli, Handbook Chairperson

## **Proposal:**

The NYSPHSAA Handbook Committee is recommending removing the following NYSPHSAA Note under Mixed Competition regulation in the NYSPHSAA Handbook.

"NYSPHSAA Note: This clause is to meet the need of the exceptionally talented girl".

## Effective Start Date:

When approved by the Executive Committee

## **Rationale:**

Mixed Competition is an SED regulation. The NYSPHSAA Note is an opinion by NYSPHSAA on a regulation that we have no jurisdiction over this regulation. This could cause some issues for our member schools and NYSPHSAA if we were challenged on this language.

Proposal Originated: NYSPHSAA Handbook Committee

Budgetary Impact: None

Notes: None.

Attachments: None



Executive Committee Meeting – October 19, 2022

# FOOTBALL – Amend Guidelines for Combined Practices for 11-Man

\_\_\_\_\_ Action Item

X Discussion Item

\_\_\_\_\_ Informational Item

# Action Liter

## Presenter:

Gary Vanderzee, NYSPHSAA Football Coordinator

## Proposal

The NYSPHSAA Football Committee is seeking approval of an amendment to the Combined Practice guidelines for 11-man football.

## **Effective Start Date**

August 19, 2023

## Rationale

In 2019 the NYSPHSAA Football State Committee established guidelines for interschool practices. Five items make up the framework of these guidelines. Items d) and e) are being proposed to be revised.

## **CURRENT GUIDELINES:**

- a) Coaches are to instruct their own players.
- b) "Full Live" contact is permitted but not required.
- c) Athletes/Teams may not participate in a combined practice unless they previously completed five (5) days of practice.
- d) While working on team situational aspects, drills may not exceed seven (7) players from either team. This will allow for teams to conduct a 7 v 7 period for skill positions or it may be designed to focus on an inside run package to emphasize offensive/defensive line play.
- e) Schools using more than seven (7) players in a team drill will be in violation of this rule.

## PROPOSED CHANGES:

d) While working on team situational aspects, drills may not exceed a maximum of nine (9) players from either team. This will allow for teams to conduct a 9 v 9 period for skill positions or it may be designed to focus on an inside run package to emphasize offensive/defensive line play.

\*\* 8-Man Football teams will only be allowed a maximum of seven (7) players from either team. e ) 11-Man teams using more than nine (9) players in a team drill will be in violation of this rule.

8-Man teams using more than seven (7) players in a team drill will be in violation of this rule.

The rationale for the request centers on allowing teams to work on inside run play with a full line. Currently, with the 7 v7 rule in place, a team that uses a tight end with two running backs can't run full line drills. They would need to use 5 linemen plus the tight end and quarterback and they are already at the maximum of 7 without counting the running backs. As a result, teams are forced to go half line and not incorporate any backside linemen. Most teams utilize pulling lineman from the back side when



Executive Committee Meeting – October 19, 2022

executing inside run play. If the rule is modified to read a maximum of 9 players, teams could use 5 linemen, a tight end, and 2 running backs to get a true evaluation and a more productive drill.

When the state committee established these guidelines, the 7 v 7 rule was put in for two reasons:

- There needed to be a clear distinction that these drills were not actually scrimmages with 11 on 11 so the decision was made to max out at 7 v 7 so it would be clear to all, it was not an 11 on 11 full team scrimmage. We believe modifying this rule will still accomplishes that same premise while allowing for a more productive teaching period for athletes. Anyone viewing this period will still note the offense has no wide receivers and the defense has no defensive backs. It will still be evident to all that this is not an 11 on 11 situation.
- If more than 7 v 7 was permitted, 8-Man teams would have a full line-up thus making it a scrimmage. With that, we would only be asking for this modification be implemented for 11-Man football.

It should also be noted the original decision to max at 7 v 7 had nothing to do with safety. As mentioned, it was simply put in so there was a distinction between the combined practice and a scrimmage. This change would still honor that premise.

**Proposal Originated** 

The NYSPHSAA Football Committee on March 29, 2022

Budgetary Impact: None

None

Notes

None

Attachments None



Executive Committee Meeting – October 19, 2022

## Boys Wrestling – 2023-2024 Weight Classes

Action Item
 Action Item
 Discussion Item
 Informational Item

ACTION ITEM FEB

## Presenter:

Marty Sherman, Boys Wrestling Coordinator

#### **Proposal:**

The NYSPHSAA Boys Wrestling Committee is recommending using the following NFHS weight classes plus a NYSPHSAA lower weight. The weight classes would be 101 (NYSPHSAA), 108, 116, 124, 131, 138, 145, 152, 160, 170, 190, 215, 285.

## **Effective Start Date:**

2023-2024 season

## Rationale:

The NFHS has given the State Associations the option to select 12, 13, or 14 weight classes. The committee feels that the NFHS 12 weight classes is best suited for NYS. The committee also feels that NYS has had a lower weight class for many decades and many Sections would like to keep a lower weight class.

## **Proposal Originated:**

NYSPHSAA Wrestling Committee

#### **Budgetary Impact:**

None, this is in line with the number of weight classes currently being offered.

#### Notes:

The committee voted 7-4 to approve this recommendation. Sections 2,3,7 and 8 were opposed.

#### Attachments:

None

DATE REVISED: 9/29/2022

NVSPHSAL

Executive Committee Meeting – October 19, 2022

## **Boys Wrestling – Division Cut-Off Numbers**

Action Item X Discussion Item Informational Item

Action ITEM

## **Presenter:**

Marty Sherman, Boys Wrestling Coordinator

## **Proposal:**

The NYSPHSAA Boys Wrestling Committee is recommending that Boys Wrestling become a variation sport and is recommending having the Division cut-off numbers be 600 and above Division 1 and 599 and below being Division 2.

## **Effective Start Date:**

2023-2024 season

## **Rationale:**

The new format to determine the classification cut-off numbers for non-variation sports in two division sports is 40% of the teams in Division 1 and 60% of the teams in Division 2. The Boys Wrestling Committee is concerned with the imbalance of the two Divisions. The Boys Wrestling Committee would like to keep the divisions balanced and the cut-off numbers being 600 and above for Division 1 and 599 and below being Division 2.

## **Proposal Originated:**

NYSPHSAA Wrestling Committee

## **Budgetary Impact:** None.

## Notes:

The committee voted unanimously to approve this recommendation.

## Attachments:

None



Executive Committee Meeting – October 19, 2022

## Girls Flag Football – High School Sport Standards

\_\_\_\_\_ Action Item \_\_\_\_X Discussion Item \_\_\_\_\_ Informational Item

ACTION LITEM

## **Presenter:**

Todd Nelson, Assistant Director

## Proposal:

The NYSPHSAA Girls Flag Football Committee is recommending the following High School Sport Standards for Girls Flag Football.

- Minimum 6 practices to represent your school
- Maximum 16 games during the regular season
- 1 night rest between contests
- 1 contest allowed per day
- NFHS Football Rules plus NYSPHSAA Rules
- 1 scrimmage per day

## Effective Start Date:

Spring 2023

## **Rationale:**

As an emerging sport, Girls Flag Football needs to establish High School Sport Standards. These standards are the same as Girls Lacrosse Standards.

## **Proposal Originated:**

NYSPHSAA Girls Flag Football Committee

Budgetary Impact: None.

Notes: None.

Attachments: None

DATE REVISED: 9/26/2022



Executive Committee Meeting – October 19, 2022

## Girls Flag Football - NFHS/NYSPHSAA Playing Rules

\_\_\_\_\_ Action Item \_\_\_\_ Discussion Item \_\_\_\_ Informational Item

ACTION ITEM

Presenter: Todd Nelson, Assistant Director

## Proposal:

The NYSPHSAA Girls Flag Football Committee is recommending following the NFHS Football playing rules along with the NYSPHSAA Girls Flag Football Rules.

Effective Start Date:

Spring 2023

## **Rationale:**

During the pilot program in the Spring of 2022 the participating teams used the NFHS Football rules along with NYSPHSAA Girls Flag Football Rules. The committee did review all of the rules and made minor adjustments to them for the 2023 season.

## **Proposal Originated:**

NYSPHSAA Girls Flag Football Committee

Budgetary Impact: None.

Notes: None.

Attachments: NYSPHSAA Playing Rules

DATE REVISED: 9/26/2022



Executive Committee Meeting – October 19, 2022

## GIRLS FLAG FOOTBALL – ESTABLISH A STATE CHAMPIONSHIP IN 2024

Action Item
X Discussion Item
Informational Item

Action ITEM

## **Presenter:**

Joe Altieri, NYSPHSAA Assistant Director Todd Nelson, NYSPHSAA Assistant Director

#### Proposal:

The NYSPHSAA Staff and Girls Flag Football Committee is seeking to conduct a state championship starting in spring 2024.

## Effective Start Date:

Week #48 in Spring 2024

#### **Rationale:**

Due to Girls Flag Football meeting the criteria of six sections with four or more programs, a state championship may be established per the NYSPHSAA Championship Philosophy.

#### **Proposal Originated:**

The NYSPHSAA Girls Flag Football Committee met for the first time on September 14, 2022.

#### **Budget Impact:**

There will be travel expenses for schools to send a flag football team to a state championship in addition to NYSPHSAA incurring expenses to rent a venue, pay for officials and awards, travel, and also pay for other associated state tournament expenses. Additionally, schools/sections/NYSPHSAA will generate revenue from admissions at local games, Section tournaments and the State Tournament to help offset budgets.

## Other

Each section will send a representative to a Regional competition (see proposed regions below) for the right to advance to the State Semifinals/Finals. Teams will be made up of 15-30 players and follow the NFHS Football Rules supplemented by the NYSPHSAA Flag Football rules. They will also adopt all high school sports standards as published in the NYSPHSAA handbook.

The schedule is proposed as follows:	
State Semifinals/Finals	Week #48 – Games on Fri & Sat <u>OR</u> Sat & Sun
Regionals	Week #47 – Games on Friday, Saturday or Sunday
Section Tournament	Week #46 – Games days to be determined by the section

	*tentative; subject to change			
	West Sections: V, VI	East Sections: I, IV, IX		
Proposed Regions:	North Sections: II, III, VII, X	South Sections: VIII, XI		

# NYSPHSAA

## New York State Public High School Athletic Association

Executive Committee Meeting – October 19, 2022

## Venues:

Section Tournaments and Regional game sites will be determined by sections. Regional rotations will be set up by the committee and approved by CAC and Executive Committee. The State Semifinals/Finals will be determined by a bid process at least one year prior to the event date, approved by the Executive Committee.

## Awards:

Certificates for Regionals, Semi-Finalists and Finals will be distributed. Championship t-shirts, 1<sup>st</sup> place medals, plaques, Final Four bracket boards and champion boards will be awarded to team champions. Finalists will be awarded medals and plaques. Semi-finalists will receive plaques. Sportsmanship shirts will be awarded to one athlete from each participating State Tournament team. A maximum number of team personnel will be established to allow for a budgeted quantities of awards.

## Staff/Officials:

NYSPHSAA Staff will oversee and manage the planning of this event with consultation with the state coordinator and committee. The state coordinator shall oversee gameday operations on the field with assistance from NYSPHSAA and the state committee.

Game officials will be determined using Officials Fees & Policies procedures, established by CAC, and will be similar to girls lacrosse procedures.

## CAC Feedback:

No concerns at this time (discussion).



Executive Committee Meeting – October 19, 2022

## Boys Wrestling - Eliminate the NYSPHSAA Honor Weigh-In

Action Item
X Discussion Item
Informational Item

Action 17km

Presenter: Marty Sherman, Boys Wrestling Coordinator

## **Proposal:**

The NYSPHSAA Boys Wrestling Committee is recommending eliminating the NYSPHSAA honor weigh-in.

## **Effective Start Date:**

2023-2024 season

## **Rationale:**

Currently teams are allowed to weigh-in in the morning of a match and if the students make the weight for a particular weight class, they are given a 3lb allowance for the mat side weigh-in during the evening match. The honor weigh-ins are required to be monitored by a school administrator or their designee. There are doubts in most Sections that an administrator is monitoring the honor weigh-ins. If the 1.5% weight loss plan is approved, the practice of honor weigh-ins would allow students to keep fluctuating during the season which is not in the best interest of the student.

## **Proposal Originated:**

NYSPHSAA Wrestling Committee

## **Budgetary Impact:**

None.

## Notes:

The committee voted 9-1-1 to approve the recommendation. Section 1 voted against and Section 4 abstained.

## Attachments:

None

DATE REVISED: 9/29/2022



Executive Committee Meeting – October 19, 2022

## Boys Wrestling – NFHS 1.5 % Weight Loss Plan

Action Item X Discussion Item Informational Item

Actor Iter

## **Presenter:**

Marty Sherman, Boys Wrestling Coordinator

## **Proposal:**

The NYSPHSAA Boys Wrestling Committee is recommending following the NFHS 1.5% weight loss plan.

## **Effective Start Date:** 2023-2024 season

## Rationale:

Currently wrestlers are certified to a minimum wrestling weight and must weigh in 50% of their matches at the weight in which they want to compete in the post season. The 1.5% weight loss plan sets up a weight loss plan for the wrestler in which they can only lose 1.5% of their body weight each week. The plan can be given to the wrestler at the beginning of the season so they can know exactly what the minimum weight they can weigh in each week. If the student weighs in more than the minimum weight for the week the plan is recalculated. The wrestler and the coach can monitor the plan each week during the season. The 1.5% weight loss plan would replace the 50% rule.

## **Proposal Originated:**

NYSPHSAA Wrestling Committee

## **Budgetary Impact:**

None.

## Notes:

The committee voted 9-1-1 to approve the recommendation. Section 4 voted against and Section 1 abstained.

## Attachments:

None



Executive Committee Meeting – October 19, 2022

## <u>Modified Committee</u> – Changing Soccer Mouth Guard Requirement to Recommendation

\_\_\_\_\_ Action Item X\_\_\_ Discussion Item Informational Item

Action (TEM

## **Presenter:**

Jim Rose, Modified Co-Coordinator

#### **Proposal:**

The NYSPHSAA Modified Committee is recommending changing the following language in the NYSPHSAA Handbook under the sport of soccer. " a mouthpiece shall (replace with may) be worn by the soccer goalie for protective purposes".

## **Effective Start Date:**

2023-2024 season

#### **Rationale:**

From youth soccer all the way to professional soccer the only level that requires goalies to wear a mouth guard is the NYSPHSAA modified level. The Modified Committee feels that this should be a choice made by the school and the player. This falls in line with a change we made a few years ago regarding the soft headgear for modified soccer goalies.

## **Proposal Originated:**

NYSPHSAA Modified Committee

Budgetary Impact: None

## Notes:

The NYSPHSAA Safety Committee expressed no concerns with this recommendation.

## Attachments:

None



Executive Committee Meeting – October 19, 2022

# Modified Committee – Increasing Max Number of Events for Track and Field

\_\_\_\_\_ Action Item X Discussion Item Informational Item

ACTION ITEM

## **Presenter:**

Jim Rose, Modified Co-Coordinator

٦

## Proposal:

The NYSPHSAA Modified Committee is recommending increasing the maximum number of events for a track athlete from 3 to 4 providing one of the 4 is a relay. The are also recommending eliminating the distance restrictions in the modified Track and Field regulation.

Effective Start Date:

2023-2024 season

## **Rationale:**

This change would allow for more participation for our modified athletes. Many schools were struggling to fill relay teams because of the restriction of 3 events. The committee also feels the restriction to the distance run by the modified athletes is not needed and coaches should be able to put students in events they feel are appropriate.

Proposal Originated: NYSPHSAA Modified Committee

Budgetary Impact: None

Notes:

The NYSPHSAA Safety Committee expressed no concerns with this recommendation.

Attachments:

None

DATE REVISED: 9/29/2022



Executive Committee Meeting – October 19, 2022

## 2023-2024 Membership Dues

Action Item
Discussion Item
X Informational Item

#### Presenter:

Dr. Robert Zayas, NYSPHSAA Executive Director

## Effective Start Date:

2023-2024 School year

## **Details:**

The following increase of NYSPHSAA membership dues will be included within the NYSPHSAA Budget to be voted on at the May Executive Committee meetings.

Year 1 - 2023-2024 \$900 + .90/student over 300

Year 2 - 2024-2025 \$950 + .95/student over 300

Year 3 – 2025-2026 \$1000 + \$1/student over 300

DATE REVISED: September 27, 2022



Executive Committee Meeting – October 19, 2022

## Sportsmanship: NYSPHSAA Spectator Sportsmanship Regulation

X Action Item
Discussion Item
Informational Item

TADLED to FEB MAY DISCUSS IN IN MAY DISCUSS ACTION

## Presenter:

Todd Nelson, NYSPHSAA Assistant Director

## Proposal:

The NYSPHSAA Sportsmanship Committee is recommending adding the following NYSPHSAA Sportsmanship Spectator Regulations to the Handbook.

"Any negative, inappropriate, derogatory comments or actions that brings direct attention to a supervisor or school administrator by a spectator or group of spectators are required to be addressed by the host school, Sectional or NYSPHSAA representative in the following non-sequential order depending on the comments or behavior:

- First warning Directing the spectator or group of spectators to refrain from any negative comments or actions.
- Second warning A personal discussion with the spectators or group of spectators on the above NYSPHSAA expectations and reminding the spectators or group of spectators of the next step, removal of the game or event, will be utilized if the behavior continues.
- Removal from the contest The spectator or group of spectators will be directed to leave the facility for the remainder of the game or event. If spectators or group of spectators refuse to leave the game or event, play will be stopped until they vacate the premise.

**Penalty for being removed from a game or event:** Any spectator removed from a game or event will have a minimum penalty of completing the NFHS Parent Credential course or a one game suspension before they are allowed to attend any interscholastic event, home or away. Once the course is completed the spectator will provide a certificate of completion to the athletic department office. Schools are required to communicate with the offending spectator on the NYSPHSAA Sportsmanship Spectator Expectations.

• Depending on the severity of the behavior/comments or future disqualifications by the offending spectator NYSPHSAA and the Section may get directly involved in the situation.

Note: A school may take any or all these actions during or after an interscholastic contest.

Effective Start Date: Fall 2022

How Do WE Administer THis Are Supes & BOE'S IN FAVOR OF THIS

DATE REVISED: June 17, 2022



## NYSPHSAA Baseball Committee Wednesday, January 4, 2022 MEETING MINUTES



ATTENDANCE: Joe Altieri, Todd Nelson, Kristen Jadin, Chris Joyce, Chris Watson, Joe deGuzman COMMITTEE: Al Roy – Coordinator, Tim Harkness – Assistant Coordinator/Co-Tournament Director, Chris McCarthy – Section 1, Mike Demagistris – Section 2, Tom Meiss – Section 3, Chris Palmer – Section 4, Jason Bunting – Section 5, Rob Parry – Section 6, Jim Manchester – Section 7, Sean Burns– Section 8, Mike Gillespie – Section 9, Justin Richards – Section 10, Ryan Cox – 11, Matt Ferraro – Co-Tournament Director

**GUESTS**: Steve Nolan – Modified Rep, Andy Draper/Joe Grady – Rules Interpreter, Alex Trezza/Brett Rhodes – GameChanger, Machell Phelps – Cortland Regional Sports Council (bid questions only)

## 1. Attendance & Introductions

Meeting called to order 10:05 am by State Coordinator, Al Roy

## 2. GameChanger

Joe deGuzman introduced Alex Trezza and Brett Rhodes from GameChanger

GC made a presentation and answered various questions

## 3. Umpires

Andy Draper-New York State Umpires Association

• Reported the following rule changes: Language added to clarify lodged ball, Jewelry rule eliminated – meaning jewelry is now permitted with discretion of the umpire, if inappropriate or a danger to player, teammates or opponent.

Al Roy shared the following umpire information for the 2023 season:

- \$124 per game and a \$30 travel allowance per chapter
- He needs name, chapter info, email, cell phone information of umpires to get to Mark Rothrock for the program prior to May 15, 2023
- Suspended & Tied-suspended game rule was stated for the 2023 state tournament.

## 4. Committee Directory Updates - No directory updates reported

## 5. Bid Discussion and Vote for 2024-26

- Three bids were submitted by Binghamton, Cortland and Niagara for the 2024-26 championships.
- After discussion, the committee voted 10-1 in favor of Binghamton and the Staff agreed on Binghamton as the recommendation. The recommendations will be forwarded to the CAC and Executive Committee for final approval. Bids will be posted on the NYSPHSAA website and a bid comparison document will be written as well. All bidders will be informed of the recommendations.

## 6. NYSPHSAA Staff Reports

Joe Altieri, Assistant Director

• On behalf of Dr. Robert Zayas, he reviewed the NYSPHSAA Strategic Plan approved in July. He noted the four initiatives NYSPHSAA would be focused on the next five years: growth in student participation, officials' recruitment/retention, financial stability, and diversity/equity/inclusion (DEI).

- Reported there are no COVID restrictions or policies from NYSPHSAA for 2022-23 championships nor are there any in Binghamton for the 2023 state tournament.
- 2023 State Tournament Hotels He reported hotels are secured for the 2023 tournament. Feedback always appreciated.
- Hall of Fame deadline January 29, 2023. Applications are being accepted online only.
- Participation Certificates Al will provide the committee's feedback.
- 2024 Meeting Date Wednesday, January 3, 2024 was agreed
- On behalf of Chris Joyce, Joe reported digital ticketing will continue for 2022-23 championships. He explained the new ticketing transparency laws that now require all ticketing platforms to show total price including fees, not tack on fees at the end of the purchase.

Todd Nelson, Assistant Director

• Officials – Per our Strategic Plan, we are trying to increase the pool of officials. One way to do that is to make the certification process easier for new umpires at the Modified level. Todd is working with Andy Draper on a simple 3-step process for training, taking the NFHS exam and fingerprinting.

Kristen Jadin, Assistant Director

- Spalding Balls have been ordered for Regionals and States. You should receive them in the coming weeks. If there are damaged or defective baseballs, please send to the NYSPHSAA office.
- Regional/State Tournament Awards- Will be ordered and shipped after winter championships.
- Championship Operations Packet Will be updated as we move into season. She will work with Al and Tim/Matt on the packet updates.

Chris Watson, Director of Communications

- Brackets/Regional Sites Any Regional schedules/changes and Sectional champions needs to be sent to Chris W and Al so the website can be updated even its just a date and TBA for the site.
- Records and State Tournament History He is currently updating records so please check the website for accuracy of baseball records and send updates to Chris.

Joe deGuzman, TPG/NYSPHSAA Sales

• Visions FCU – He also reported Visions FCU will continue to be a presenting level sponsor of the state tournament.

## 7. 2023 State Tournament Semifinals Friday June 9th Finals Saturday June 10th

- a. Semi-Finals & Finals: Administration
- b. Command Center-Binghamton University or Mirabito Stadium
- c. Committee Meeting & Assignments (10 am Binghamton University or Holiday Inn Binghamton, Friday, June 11<sup>th</sup>)
- d. Protest Committee
- e. Pitching Count Charts
- f. Coaches/Site Chairman Meetings (at site an hour & half prior to scheduled game times)
- g. CP Sportswear Tournament Gear for sale; Committee gifts
- h. Sectional Winner Packets
- i. Media Sectional Winners to Al Roy/Chris Watson
- j. Rosters/Photos
- k. Hotel-Motel Report Forms
- I. REMINDER Max of 23 team members (Bring Voucher for admissions over 29)

m. Championship operations packet (will be emailed to qualifying AD's & committee)

## 8. 2023 Regionals – Thursday, June 1st & Saturday, June 3th

a. Finalized at conclusion of this meeting; Section 11 will have a "C" team. Section 8 will not have a "C" team. Updated regional schedule will be sent out to committee

b. Section 11 has two "D" schools and will (based on past practice) decide if either school will participate in regionals. Will send notice before regional play.

- c. Guidelines
- d. Dates & Rotations
- e. Media Reporting Sectional Chairman contact Al Roy & Chris Watson with scores
- f. Pitch Count Charts
- g. School Gate Lists in packet
- h. Sites and times must be provided to Al Roy & Chris Watson when determined
- i. "Real feel" temperature/Heat Index is responsibility of host site
- j. Thunder/Lightning Policy

## 9. Proposals Discussion

- a. Regional Rotations proposal for 6 classifications 2024-2029
- b. Class D was changed to group 2/9/11 together
- c. Al expressed that excessive travel may be an issue
- d. Al proposed a new regional schedule (Proposal Attached)
- e. Todd Nelson pointed out the disparity in numbers with changing the rotation
- f. Mike Demigistris and Ryan Cox agreed with Al and his proposal based on travel expenses
- g. Jim Manchester and Justin Richards were okay with the disparity in the number of schools in
- Class D and recognized the travel time and cost was an important factor in this alignment

**Motion:** To adopt six(6) classification Regional Rotation as presented on the attached chart. Motion to accept by Mike Demogistris, seconded by Ryan Cox. Motion approved unanimously.

## **10. Sectional Concerns:**

- 1) EH at the JV level
- 2) None
- 3) None
- 4) None
- 5) None
- 6) None
- 7) None
- 8) Imbalance of Class A schools in section creates scheduling issues. After discussion it was suggested to look into proposing to have pitchers and catchers start a week early and position players only required to have 6 practices before they can compete
- 9) None
- 10) None
- 11) None

## 9. Adjournment at 1:31 pm

--minutes respectfully submitted by Tim Harkness (Assistant Chair) and Joe Altieri



# **NYSPHSAA Cheerleading**

SPHSAA Cheerleading Committee Meeting Report

## May 19, 2022 - 9:00 am - 11:30 am.

## Attendees

Dr. Robert Zayas - Executive Director Joe Altieri- Assistant Director Todd Nelson – Assistant Director Kristen Jayden – Assistant Director Chris Watson - Director of Communications Chris Joyce -Director of Sales and Marketing Joe DeGuzman, TPG Sales Jen Simmons – State Coordinator Section 1 – Alice Ganger Section 2 – Stephanie St. Pierre Section 3 – Tiffany Rutledge & Stephanie Moretti Section 4 – Andrea Guccia Section 5 – Stacey Pike Section 6 – Justina Grudzinski Section 7 – Vicki Nephew Section 8 – Jennifer Keane Section 9 – Patty Archiere Section 11 – Brianne Hyer NYSCJA –Casey Goll

## I. NYSPHSAA Report/Updates

Robert congratulated everyone on hosting the second regional Game Day Competition in October. All are excited for the first State Competition next Fall.

- 1. NYSPHSAA working on the four priorities of the Strategic Plan: Increased Student Participation, DEI, Officials recruitment and retention and Long term financial stability
- 2. Covid update
- Joe A.
- 1. reviewed the 5 hotels secured in Binghamton and will send breakdowns to Section Chairs
- 2. reviewed the HOF deadlines
- Todd Nelson
  - 1. Discussed the new process for Tournament Programs
  - 2. Discussed process for the classification discussion deadline-Committee meeting in March prior To the State tournament to review and discuss
- Kristen Jadin
  - 1. Reviewed Awards going to Andrea for March
  - 2. Championship Operations Packets
- Chris Joyce
- Joe Deguman
  - Sponsorship Updates
- Chris Watson
- Reminders-All tickets online once again

II. Committee Business

#### Game Day Competition Review and Feedback

- 1. Alice and Andrea both agreed that the events ran great, Committee expressed ideas for the State Tournament next fall since it will also be in Binghamton.
- 2. The Committee discussed dates for the fall next year. Much discussion on moving to a Sunday as schools expressed conflicts and decisions in being able to participate due to the conflict with the football teams they support .A request and suggestion was made to move to a Sunday and also move a week later (to wk #18) if possible. Moving one more week out provides time adequate time for Sectionals and more teams to have completing their season, less conflict. NYSPHSAA staff agreed, Committee voted unanimous to move to Sunday and to week 18

## - State Championship for Game Day

- 1. Committee agreed that we would like to start the process of making it a State Championship.
- 2. A recommendation was made to have the event the first weekend in November and to be on Sunday, so it will not interfere with football playoffs.
- 3. Trainings this year in the Sections went well, Love the work from Mahdia and the online videos. Suggestions was made to have Mahdia come to both the Game Day states as well as Competitive Cheer.

## Trainings Game Day/Competitive Cheer

- 1. <u>Game Day</u> trainings occurred in Sections 5, 2 and 8 this past fall in person as well as recorded for all to view online
- A. Section 8 offered a combined Competitive and Game Day training.
- B. Discussion was made for Format of the Competitive Cheer-last year we ran 5 separate sessions, after much discussion, we will revert back to the two sessions we had pre-covid
- C. Participation Certificates discussed, we agreed to move to digital to AD

## - NHFS Rule Changes – Casey

## Very few changes

A list of the all changes can be found on NFHS.org under Spirit Rules Changes - . USA Cheer offers a "Changes" course.

Casey and Todd discussed the extensive judge's online training that was done. The different Sections of the trainings were reviewed and we really think they came out well. Alice and Andrea agreed that they were well done. Coaches are encouraged to register and take them so they can see what the judges are being trained on. These are designed so that judges can be trained at any time of the year.

## Competitive Cheer Classifications Proposal Discussion

- 1. Jen sent out the suggested proposal that was discussed at the last meeting. We received a copy of the proposal that was sent out and it was included with this meeting's agenda.
- 2. The Committee agreed to meet Friday afternoon of this year's state meeting, so we will have all of the data to review our proposal and finalize for submission for the deadline to move forward for next year.







# NYSPHSAA FIELD HOCKEY State Committee January 5, 2023 at 10:00 am

## **MEETING MINUTES**

## **Attendance & Announcements**

 Deb Ferry(11), Teri Welcher(TD) B. Hooper(SC), D. Beam(9), S Hughes(1), J. Clark(OC), R. DiSisto-Leslie(1), M. Venditto(2), M. Tooley(3), , K Hutteman(5), J. Otto(6), B. Sellers(8), N. Huston(4), B. Felice (Modified) NYSPHSAA Staff: J. Altieri, T. Nelson, K. Jadin, C. Watson

## • NYSFHO-Julie Clark

- o Bev thoughts of adding another official and selection of officials
- Some frustration with last minute schedule changes and assigning during season from AD
- o Continuous training of officials (Spring 2022 on field training session)
- Consider changing evaluation process to gain more officials and to be evaluate all officials
  - USA Ratings are not equivalent to the NCAA or HS Officials. There is a lack of understanding
  - There seems to be a missing piece of evaluation/rating of "A" Officials
- State Tournament Food: back-to-back games and availability of food and what is served. Bev explained that food was put aside for officials in a separate room addressed better communication with hospitality and officials
  - T.Nelson Strategic plan to increase obtaining and retention of officials; School based officials; <u>RefReps</u> (coming soon for field hockey)
- State Tournament Selection of officials
- Neck Guard Wrap around ONLY the hanging plastic is not acceptable

#### • Bid Discussion and Vote for 2024-26

Two (2) bids were submitted by Arlington and Vestal for the 2024-26 championships.

After discussion, the committee voted 7-2 in favor of Arlington and the Staff agreed on Arlington as the recommendation. The recommendations will be forwarded to the CAC and Executive Committee for final approval. Bids will be posted on the NYSPHSAA website and a bid comparison document will be written as well. All bidders will be informed of the recommendations.

#### NYSPHSAA Staff Reports

• Joe Altieri, Assistant Director

• On behalf of Dr. Robert Zayas, he reviewed the NYSPHSAA Strategic Plan approved in July. He noted the four initiatives NYSPHSAA would be focused on in the next five years: growth in student participation, officials' recruitment/retention, financial stability, and diversity/equity/inclusion (DEI).

- Reported there are no COVID restrictions or policies from NYSPHSAA for 2022-23 championships.
- 2023 State Tournament Hotels He reported hotels are secured for the 2023 tournament. Feedback is always appreciated.
- Hall of Fame deadline January 29, 2023. Applications are being accepted online only.

• Participation Certificates – Proposal will go forward for digital certificates to Executive Committee

2024 Meeting Date – Thursday, January 4, 2024 at 10:00 am was agreed

• On behalf of Chris Joyce, Joe reported digital ticketing will continue for 2022-23 championships.

## • Todd Nelson, Assistant Director

• Officials – Per our Strategic Plan, we are trying to increase the pool of officials. One way to do that is to make the certification process easier for officials. Todd discussed this with Julie Clark, Officials Rep, during the meeting.

## • Kristen Jadin, Assistant Director

• Ball Adoption – Kristen explained we are exploring our ball adoption for inflatables and noninflatables. She is work with Joe deGuzman and asked the committee for any thoughts or recommendations.

• Championship Operations Packet - Will be updated as we move into season. She will work with Bev on the packet updates.

## • Chris Watson, Director of Communications

• Brackets/Regional Sites - Any Regional schedules/changes and Sectional champions needs to be sent to Chris so the website can be updated even if it's just a date and TBA for the site.

• Records and State Tournament History – He is currently updating records so please check the website for accuracy of records and send updates to Chris.

#### **Committee Business:**

A. State Championships-Reviewed the times and field assignments. ROTATION: C - A - B

- 1. Regional Rotations
  - 1 @ 2 winner vs 9
  - Chances are there will not be a " B" qualifier from 9
    - 1. Barb can sections be notified as soon as possible
- Pre-Regional Games on Nov 1st
  - o 8@11 Sunday Nov. 5th
  - o 6@5
    - C game Section 4 vs 6 @ 5
  - o 4@3 Sunday Nov. 5th
  - o 1vs 2 @ 9 Section 9 @ Our Lady of Lourdes Nov. 5
- Have ½ hour between starts on the different fields Saturday games only.
  - Saturday Secondary 9:30, 11:30, 1:30
  - Saturday Stadium 10:00am, 12:00pm, 2:00pm
- Sunday finals:
  - Sunday 10:00, 12:30, 3:00pm
- Games/Teams playing on Saturday Stadium field
  - Winners of regional 4/3 (Home) vs winners of regional 2/1/9 (Away)
- Games on Saturday Field #2
  - Winners of regional 8/11 (away) vs Winners of regional 5/6/ At Large (home), team from section 4 class C.

## B. Official selection for state championships.

- Discussion of how many officials at the State Tournament, what to do in the case of an official being injured or called away due to a family emergency. Bev submitted a proposal to have a back up official from the host section when available or within 100 miles.
- 2. T.Nelson made a statement that this committee has the final decision as to what officials work the state tournament.
- 3. Discussed going from 9 to 10 officials, having the ability to call a backup official from the host site. Todd suggested so we don't get caught trying to find another official that we just bring a 10th official from the host site.
  - 2 from the host site
  - 1 from each other section
  - Selection of the 10th Official Discussion about if there was not another official available from the host site to go with the next best official from any section. It was agreed by all that the best officials should be selected.
- 4. MOTION BY K.Hutteman Request to have a 10th official at the NYSPHSAA Tournament
  - Second: B. Sellers
  - Motion passes 9-0
- 5. Rating of Officials
  - We need to be more conscience of our officials groups and how they are rated and how often
  - Reiterate the process Each coordinator will ask for recommendations from the
    officials group, with that said, the coordinator has the final recommendation.
    Bev suggested that each coordinator work with their officials group and coaches
    about the rating of officials.
- 6. Fees of the State Tournament: Established by taking an average of all the nine sections.

## B. Consistency in training

- 7. This is truly a situation all over the state The state does not tell them what to train on nor dictate training because they are independent contractors.
- 8. Training workshop from neighboring Sections Grouping Sections to have Training Sessions

## B. ALL-STATE Criteria

9. All-State selection/numbers - Number allowed this is an award given by the Field Hockey committee, not the state association.

Discussion about whether all schools that played field hockey in NY should be considered for selection even if they were private, catholic, or charter schools. Rename the award specific to the area. Ex Nassau County FH coaches Assoc. All State Award, therefore, no mention of NYSPHSAA. Kristen suggested talking to Julie Clark about possibly co-sponsoring this award. After much discussion this was tabled.

B. Max Field Hockey: a nationwide group that has a national tournament. Bev suggested the group should go and look at the site could be a possible site to list the all state selections.

- E. **Classification numbers**: Bev stated that the numbers were sent out in October. After changes to schools playing in what class the numbers stand at A=62, B=75, C=72 Total teams=209. A question was asked about changing the numbers to make each class equal. This change would not be in effect until 2024. Bev will play with the numbers and send them out for approval from the section coordinators. Needs to be proposed to the CAC in April, Exec. Committee in May and voted on in July.
- F. **Section Reports/Concerns**: Section 2 is concerned about the training of officials by officials that are not the best to be rating other officials.
- G. **NFHS rules**: Concern voiced about stopping the clock on corners. Adding time to the game and losing the time to play JV games. The goalie must wear a wraparound throat protector. Can also wear a plastic shield.
- H. **Modified**: Barb F. stated that playing overtime at the modified level is great. Also told FHC they have any other changes or concerns to contact her. Bev said if your section is playing OT please inform the officials group at the beginning of the season.
- I. **Miscellaneous**: Bev thanked Nicky and Sue/Rebecca for the bids they submitted from their sections. Bev thanked Deb Ferry for all her work with the state championship games. Bev thanked everyone for all the work they did within their sections for field hockey.

Meeting Adjourned at 1:40pm - Motioned by Deb B. and Second by Barb S.



# NYSPHSAA Outdoor Track State Committee December 6, 2022 at 11:30 am MEETING MINUTES



#### ATTENDEES:

NYSPHSAA Staff: Dr. Robert Zayas, Joe Altieri, Todd Nelson, Kristen Jadin, Chris Joyce, Chris Watson, Joe deGuzman BOYS COMMITTEE: Tom Wells (State Coordinator), Maureen Myers (1), Dave Peterson (2), Tom Wells (3), Kevin Rosko (5), Paul Ksionzyk (6), Ed Corona (8), Matt Hemmer (9), Dwayne Burnett (PSAL)

**GIRLS COMMITTEE:** Dan Doherty (State Coordinator), Walter Hall (1), Mark Therrien (2), Dan Reid, Jim Cerra (4), Lance Bush (5), Walter McLaughlin (6), Nick Aurigemma (8), Patrick Burkhardt (9), Dak Zaza (10), Joe Mercado (11), Dwayne Burnett (PSAL)

Guests: Bob Headwell (Officials), Kyle Brazeil (MileSplit), Dave Coates (Middletown HS)

#### 1. Attendance & Introductions

Meeting called to order 10:55 am by Dan Doherty.

#### 2. 2023 Tournament Report

Dave Coates, Middletown Athletic Director

Dave reported on the bag policy at Middletown, spectators will not be allowed to bring any bags into the facility. Athletes and Coaches can bring bags in. Athletes in the boys Pole Vault and girls Discus should arrive on Friday morning no later than 9:30am, to avoid the dismissal of students from school.

#### **3. NYSPHSAA Staff Reports**

Dr. Robert Zayas, Executive Director

- a. Reported there are no COVID restrictions or policies from NYSPHSAA for 2022-23 championships nor are there any at Middletown.
- b. Reviewed NYSPHSAA Strategic Plan approved in July. He noted the four initiatives NYSPHSAA would be focused on the next five years: growth in student participation, officials' recruitment/retention, financial stability, and diversity/equity/inclusion (DEI).

Joe Altieri, Assistant Director

- a. State Tournament Update Reported we are in year 1 of 3 of the bid. The 2024 bid at CNS and 2025 bid at Middletown HS are extensions due to COVID cancellations. He thanked both CNS and Middletown for extending the bids under the same terms.
- b. Suggested sections begin reaching out to hotels to book rooms due to a limited # of rooms in the immediate Middletown area and some requiring a two-night stay.
- c. Emphasized communication to schools and parents about buying tickets in advance and also understanding the bag policy at Middletown. Admission lines were long and slow this fall at events because people didn't buy tickets in advance and were aware of the bag policy.
- Nominations for the NYSPHSAA Hall of Fame submissions required to be online by January 29, 2023 and anyone can submit a nomination in the coach, athlete, administrator, official or contributor categories.

Todd Nelson, Assistant Director

- a. Reported that the track committee has to make a recommendation to establish a new cut-off number using the 40%/60% formula or recommend becoming a variation sport and stay with the current 600 and above or 599 and below.
- b. The cut-off will be determined by the number of teams that offer track and field and not the total number of member schools.
- c. Stated an accurate list of teams from each section, including merged teams, must be sent to him by December 16<sup>th</sup>.
- d. An early January meeting will be scheduled to look at the numbers and make a final recommendation to CAC and Executive Committee.

Kristen Jadin, Assistant Director

- a. Reported she will work with Dan and Tom on the Operations Packet for the 2023 state meet
- b. She asked any ties at the state meet be reported to her immediately so she can order medals and ship out to athletes.

Chris Joyce, Director of Marketing

- a. Reported digital ticketing went well last year and we will continue at all 2022-23 state tournaments. He explained the Ticket Transparency Law that requires full cost of buying a ticket to be displayed on the home page of an event.
- b. On behalf of Joe deGuzman (TPG), he noted if anyone has any sponsorship leads for outdoor track, please contact him.

#### Chris Watson, Director of Communications

a. Stated the importance of committee members reviewing the website for accuracy for records and tournament schedule.

#### 4. Committee Business

- a. Bob Headwell, Officials Association, reported on rule changes for the 2022-23 year.
  - i. Relay cards are now allowed eight names, instead of six.
  - ii. NYSPHSAA no longer has a Jewelry Rule; jewelry and watches are now allowed to be worn.
  - iii. The addition of Mixed Relays to the Special Event section. At this time, NYSPHSAA does not allow mixed relays however they will be speaking with NYS Education Dept. about possibly allowing. These relays, in the meantime, are NOT ALLOWED.

#### 5. Middletown High School Facility – 2023 NYSPHSAA Championship Site

Matt Hemmer and Patrick Burkhardt reviewed the Middletown facility and answered questions Chairpeople had.

#### 6. Meet Procedures

- a. Dan Doherty presented the 2023 Order of Events, same as last year, except Boys will be first in events and girls will follow.
- b. He also presented the 2023 updated At Large and Super Standards. Section Five requested that Super Standards could be obtained at ANY MEET using FAT including

dual meets. Dan Doherty suggested that the At Large standards only list FAT times and to do away with the hand-timed standards. The Committee will present two proposals to the Executive Committee requesting these changes for future Championships. Hopefully, these changes, if approved, will be in effect for the 2023 Championships. All Chairpeople are reminded that the current Super and At Large Standards attached to these minutes are the ones currently to be used for the 2023 Meet. IF there are any changes, a new set will be sent to you.

## 7. SPORTSYOU

Dan Doherty stated that many emails that he sends out to the Committee bounce back due to the fact that many school email accounts interpret them as Spam. He requested that each Chairperson sign up for the "Spring Track Committee" page on the SportsYou app. Just google SportsYou on the internet and create an account. Then search for the "Spring Track Committee" page. This will help to ensure that everyone is receiving all important information that is sent out. He will continue to also email all of this information as he has done in the past. The Code to join the "Spring Track Committee" page is: **KYH55CD7** 

#### 8. Javelin

Matt Hemmer (IX) presented to the committee the possibility of adding the Javelin Throw to future championships. All Sectional Chairpeople were asked to go back to their sections to gauge interest to add this event and to report back their findings at our next meeting.

## 9. Next Meeting

The Committee Meeting during the State Championship will be held trackside at Middletown High School on Thursday, June 8<sup>th</sup> at 3:30pm. The committee will review the facility and then proceed inside for their Meeting.

#### 9. Annual Committee Meeting

Tuesday, September 12<sup>th</sup> at 10am via Zoom

Meeting was adjourned at 11:37 am.

--minutes respectfully submitted by Dan Doherty and Joe Altieri



# NYSPHSAA GIRLS & BOYS TENNIS State Committee Meetings December 12, 2022 MEETING MINUTES



## JOINT COMMITTEE MEETING (11:00 am)

#### ATTENDEES:

NYSPHSAA: Dr. Robert Zayas, Joe Altieri, Todd Nelson, Kristen Jadin, Chris Watson, Chris, Joyce, COMMITTEES: Coordinators from committees attended this meeting between the boys and girls individual committee meetings. See names under minutes of each committee meeting.

1. Welcome by NYSPHSAA

## 2. UTR - Jonathan Hicks

The committee asked numerous questions of the platform to better use as a tool for seeding. UTR's Jonathan Hicks agreed with the Girls' Committee view that using the singles UTR rating of the members of a doubles team would usually be more accurate than the doubles UTR rating since the UTR doubles rating could be based upon results created with a variety of doubles partners. UTR can provide information in a variety of formats as per the needs of NYSPHSAA.

## 3. NYSPHSAA Reports

Joe Altieri, Assistant Director

- Explained NYSPHSAA four primary goals in its new strategic plan: Increase student participation, Official Recruiting & Retention, DEI, Long Term Financial Stability
- Hall of Fame All submissions required to be online Deadline Jan 29, 2023. Nominations can be submitted for athletes, coaches, officials, administrators or contributors.

## Todd Nelson, Assistant Director

Classification cut-off options for state team championships were explained by Todd Nelson. All coordinators were requested to have their updated sectional lists of schools competing in girls' tennis submitted to Todd by December 16. A girls' tennis committee meeting will be scheduled the first week of January 2023 to discuss which classification option will be recommended for the team championships once Todd shares the updated statewide school participation numbers with the committee.

## Kristen Jadin, Assistant Director

Awards - Kristen will work with coordinators on where to ship balls and Regional plaques. She will also work with the coordinators on the Operations Packets for each sport.

## 4. Joint Committee Business

- Coaching on court has been restricted to one coach per team at the individual and state tournaments, but four days prior to this year's state team championships, the state office opted to have additional board approved coaches allowed on individual courts. There have been concerns raised by the committee which will have to be further looked at and addressed. NYSPHSAA will also have an internal conversation about the policy.
- The seeding of the teams for the team championship semifinals is an option that needs to be further considered as a method to provide the fairest means to guarantee that the top teams face each other in the finals. The criteria and process for creating the seeding must be further researched by the committees.

## GIRLS COMMITTEE MEETING (12:15 pm)

## ATTENDEES:

NYSPHSAA: Dr. Robert Zayas, Joe Altieri, Todd Nelson, Kristen Jadin, Chris Watson, Chris, Joyce, Joe de Guzman. Section Coordinators: Quan Huynh (1), Deb Murray (2), Todd Hicks (3), Colleen Hanzes (4), Joe Thyroff (5), Kristin Janese (6), Seth Spoor (7), Shai Fisher (8), Tutu Gupta (9). Mark Mensch (11) Absent with notice.

1. Welcome by Coordinator Chris Horgan

## 2. Committee Business

- Presentation of sportsmanship winners will occur at the beginning of the individual and team championships; and winners may be determined earlier to provide recognition in the programs.
- Committee was unanimously in favor of adopting digital participation certificates at the state tournaments. Joe Altieri will record this as he continues to survey all committees.
- For the team championships, the teams' starting line-ups will be announced and introduced by team captains prior to going on court.
- The staff and committee unanimously voted to recommend the bid from SPORTIME Schenectady to host the 2024-26 NYSPHSAA Individual Championships.
- The committee and staff unanimously voted to re-bidding the 2024-26 team championship. Joe Altieri has scheduled the re-bid meeting on Tuesday, January 24 at 1:00 PM.

Meeting adjourned at 12:52 pm

Minutes respectfully submitted by Chris Horgan, State Coordinator

## APPENDIX I



# 2022 POST-SEASON REPORT Boys Soccer

## \* Indicates required reporting categories

#### 2022 All WNY Sportsmanship Winners

League	Division	School	Individual
Buffalo	1	I-Prep	Temsi Asuku
CCAA	East	Salamanca/Catt LV	Andrew Herrick
CCAA	Central	Chautauqua Lake	Elias Quintero
CCAA	West	Fredonia	Jack Pietro
ECIC	Ι	West Seneca	Jacob Endich
ECIC	П	Sweet Home	Gianna Pezzino
ECIC	111	Cheektowaga	Steven Haven
ECIC	IV	Depew	Alex Heyden
NFL		CSAT	Montasr AiDuiaimi
NO		Newfane	Aden Harris

<u>2022-2023 Coaches Sportsmanship Nomination</u>: (coaches to be considered for the sportsmanship award at the annual Section VI Recognition Dinner) George Glinsboeckel (Iroquois) Kevin Beale (East Aurora) Steve Luksch (Medina)

**Report on changes in Policy or Practice that were implemented**: All semi's and finals were hosted by W Seneca West and East and went very smoothly. #RoadToWestSeneca was the theme

**Problems encountered/concerns:** Many Pre Quarter and Quarter final results were very lopsided. Not sure if looking at .333% or .500 record or better to qualify for sectional play should be looked at.

#### Other pertinent data:

**Boys Soccer Committee Proposals for the 2023 season**: (\*any proposals for a change in policy or practice must be submitted on the post season report of the season prior to requested implementation. All proposals are held to the governance process: sport committee approval, Sectional Intersectional Committee (and/or Finance Committee) review and recommendation, Athletic Council action item) N/A


*2023 Proposed Post Season Schedule				
<u>Event</u>	Date	Location & Time		
Seeding Meeting	10/14	98 Deerhurst Park Blvd. Kenmore 14217 10:00 AM		
Pre-Quarters	10/16	Higher Seed and TBA		
Quarters	10/18	Higher Seed and TBA		
Semifinals	10/23	West Seneca East/West and TBA		

Finals	10/27	West Seneca West
State Qualifier	10/31	West Seneca West
Regional	11/3 & 11/4	West Seneca West
States	11/11 & 11/12	Middletown (Section IX)

## \*2022 Sectional and Post Season Results:

Sectional Champions			
Class	Result		
AA	Clarence 3 Williamsville North 2 (OT)		
A1			
A2			
A Overall	Niagara Wheatfield 2 Grand Island 0		
B1	Lewiston Porter 1 East Aurora 0		
B2	Lafayette 4 Southwestern 1		
B Overall	Lewiston Porter 2 Lafayette 1 (OT)		
С	Portville 3 Holland/Franklinville/West Valley 1		
D	Ellicottvile 4 Maple Grove 3 (OT)		
<b>Regional Champions</b>			
Class	Result		
AA	Clarence lost to McQuaid 2-1		
Α	Niagara Wheatfield lost to Spencerport 4-1		
В	Lewsiton Porter defeated Livonia 2-0		
C	Portville lost to Avon 3-0		
D	Ellicottville lost to Fillmore 2-0		
State Champions			
Class	Result		
B Semi	Lewiston Porter lost to Our Lady of Lourdes (IX) 3-1		

Respectfully submitted: 12/19/22 Todd Marquardt Section VI Boys Soccer Sport Chair



## \* Indicates required reporting categories

## All WNY Sportsmanship Winners

League	Division	School	Individual
Buffalo	Buffalo	McKinley	Ehter Yu
CCAA	CCAA	Allegany-Limestone	Grace Amore
	West		
CCAA	CCAA	Silver	Brook Waterman
	Central	Creek/Forrestville	
CCAA	CCAA	Franklinville	Alena Murphy
	East		
ECIC	ECIC I	Clarence	Zoe Snitzer
ECIC	ECIC II	Amherst	Kelsey Sorensen
ECIC	ECIC III	Maryvale	Gabrielle Nowak
ECIC	ECIC IV	not submitted	
NFL	NFL	not submitted	
NO	NO	Albion	Iris Rosario-Reyes

<u>2022-2023 Coaches Sportsmanship Nomination</u>: (coaches to be considered for the sportsmanship award at the annual Section VI Recognition Dinner)

What are the requirements and who chooses the rep from girls soccer? First I heard of this!!

## Report on changes in Policy or Practice that were implemented: None

#### Problems encountered/concerns:

 Southwestern was seeded incorrectly - thecommittee will be looking at our procedures focusing on power points. Will consider a change in practice if necessary. Committee will be looking for individual division reps for each CCAA and ECIC divisions to assist the CCAA and ECIC Chairpersons.

## Other pertinent data:

1. Newfane was removed from sectionals for playing 17 games.

<u>Girls Soccer Committee Proposals for the 2023 season</u>: (\*any proposals for a change in policy or practice must be submitted on the post season report of the season prior to requested implementation.

All proposals are held to the governance process: sport committee approval, Sectional Intersectional Committee (and/or Finance Committee) review and recommendation, Athletic Council action item)

None

# \*2023 Proposed Post Season Schedule \*A post season schedule is anticipated in April after the GSCR Committee meeting and collaboration with BSCR

Sunday	Monday	Tuesday	Wednesday	Thursday	Friday	Saturday

TBA - Need to discuss the 6th Classification schedule with committee and Todd Marquardt

## \*Sectional and Post-Sectional Results

## Section VI Champions

Class AA – Clarence Class A-1 – Williamsville East Class A-2 – NO A2 (all one class) Class B-1 – Lew Port Class B-2 – Fredonia Class C – Frewsburg Class D – Ellicottville

## **Far West Regional Champions**

AA - Clarence

## **NYS Finalist**

AA - Clarence

Respectfully submitted Date 12/1/22 Chris Durr Section VI Girls Soccer Chairman



# 2022 POST-SEASON REPORT Boys Volleyball

## \* Indicates required reporting categories

All WNY Sportsmanship				
League	Division	School	Individual	
ECIC	D1	Lancaster	Matt Mazur	
ECIC	D2	Starpoint	Alex Chukhanenko	
ECIC	D3	East Aurora-Holland	Alex Herr	
NFL	NFL	N/A	N/A	

## 2022-2023 Coaches Sportsmanship Nomination: N/A

## Report on changes in Policy or Practice that were implemented:

## 1.) Problems encountered/concerns:

Twenty coaches voted in our poll. The current vote was 13-7 to federate. However, there were discrepancies in league voting to Confederate. See the league vote below:

Buffalo	1 yes	2 no
NFL	1 yes	4 no
ECIC 1	4 yes	0 no
ECIC 2	4 yes	0 no
ECIC 3	3 yes	2 no

This should be a topic to be discussed by AD's and their coaches. It is suggested that each section rep should represent their league's position at the athletic council for discussion and then see if this would be a viable change. It is suggested that if this proposal moves forward for the upcoming year that it be a 2 year trial and then revisited as to its merits.

## Other pertinent data:

## All WNY/All Star Selection Meeting Monday 11-20-23 Site TBA

## Boys Volleyball Committee Proposals for the 2023 season:

#### 1.) Sent Vote to State on Possibility to Switch Boys Vball to the Spring Season

I took a vote at the year end Boys Vball Meeting and the coaches overwhelmingly voted to stay as a Fall Sport due to facility problems in the spring, loss of coaches and athletes to other sport commitments, our schools being so much smaller than other parts of the state lowering the possible pool of players, and the interference with USA club volleyball participation.

## 3.) Proposal to Change Power Point Tie Breakers for WNY Boys Vball

Rational for the change was to eliminate a tie by a coin toss. Remove Divisional wins as a tie breaker because of the differing number of teams in divisions.

We would like to propose ties in Power Points for seeding be as follows...

- 1. Head-to-head in the division
- 2. Set percentage head-to-head in division
- 3. Set percentage in division
- 4. Point percentage in division
- 5. Coin flip

Sectional Intersectional has voted to table this item until the February meeting.

# 4.) A suggestion...That the NYSPHSAA/Section VI Sportsmanship Pledge be read at all matches after the Pledge to the Flag...



# Sportsmanship Pledge

The New York State Public High School Athletic Association requires officials to enforce all sportsmanship rules for athletes and coaches. We will not tolerate negative statements or actions between opposing players, especially trash-talking, taunting, or baiting of opponents, including racial or discriminatory comments or slurs. If such comments are heard or actions seen, a penalty will be assessed immediately. We have been instructed not to issue warnings. Let today's contest reflect mutual respect.

Sectional Intersectional Reccomends that Leagues police this item.

*2023 Proposed Post Season Schedule				
Event	Date	Location & Time		
End of Season	Tues. 10-24-23	N/A		
Seeding Meeting	Weds. 10-25-23	Phone Conference		
Qualifiers if needed	Thurs. 10-26-23	Higher Seed 6:00pm		
Pre-quarters	Fri. 10-27-23	Higher Seed 6:00pm		
Quarterfinals	Wed. 11-1-23	Higher Seed 6:00pm		
Semifinals Div 1	Fri. 11-3-23	Higher Seed 6:00pm		
Semifinals Div 2	Sat. 11-4-23	Higher Seed 2:00pm		
Finals Div 2	Tues. 11-7-23	Lackawanna HS or TBA D2B 5:30pm/D2A 7:30pm		
Crossover Div 2A/B	Thurs. 11-9-23	Lackawanna HS or TBA D1 5:30pm - D2A/D2B 7:30pm		
Finals Div 1				
Regionals	Sat. 11-11-23	Lackawanna HS or TBA D1 1:00pm - D2 3:00pm		
State Championship	Sat. 11-18-23	Albany Capital Center, Albany NY Times TBA		

## \*2022 Post Season Results:

Sectional Champions	
Division 1	Orchard Park
Division 2A	Grand Island
Division 2B	East Aurora/Holland
D2 A/B	East Aurora/Holland

Regional State <u>Qualifier Champions</u>	
Webster	Sec V – D1
Spencerport	Sec V – D2

NY State Champions	
Shenendehowa	Sec II – D1
Jamesville-Dewitt	Sec III – D2

## 2022 Sectional & Post Sectional Awards

All WNY 1 <sup>st</sup> Team		
Athlete	School	Grade
Evan Hernandes	Orchard Park	11
Peyton Koselak	Eden-North Collins	12
Eddie Kwarciak	Grand Island	12
Matt Marusza	Canisius	12
Alex Schmidt	St Joe's12	12
Matt Mazur	Lancaster	12
Matt Sion	Orchard Park	12
Kaden Strong	West Seneca East	12
Alex Wiech	East Aurora-Holland	12
Gavin Wilczewski	East Aurora-Holland	12 – WNY Player of the Year

All WNY 2 <sup>nd</sup> Team				
Athlete	School	Grade		
Jacob Ackerman	Caniaius	12		
Owen Bembenista	St. Joe's	12		
Mikey Bleech	Frontier	11		
Matt Horning	East Aurora-Holland	12		
Kaidan Krchniak	Lockport	12		
Nate Roorbach	East Aurora-Holland	10		
Blake Schreiner	Orchard Park	12		
Ethan Skalski	West Seneca East	10		
Jackson Stang	Sweet Home	12		
Ben Walczak	Clarence	11		
Brian Woods	Frontier	12		
Jon Zawada	Starpoint	12		

		Name:	School:		Grade	<u>:</u>
		Position:				
a.		IFL Boys Volleyball M			10	
1		Eddie Kwarciak	Grand Island		12	Outside Hitter
b.	1 <sup>st</sup> Tea		G 111 1	10		<b>a</b>
	i. 	Jackson Frey	Grand Island	12		Setter
	ii.	Evan Russo	Grand Island	12	1.0	Libero
	111.	Kaidan Krchniak	Lockport		12	Outside Hitter
	iv.	Pat McNeill	North Tonawanda	12		Outside Hitter
	v.	Aaryn Samsel	North Tonawanda	12		Setter
	vi.	Joao Vitor Cumumelle	0	tfield	12	Outside Hitter
		Ryan McKinney	Lockport		11	Setter
c.	2 <sup>nd</sup> Tea					
	i.	Lucas Pynn	Lockport	10		Outside Hitter
	ii.	Zach Sanders	Lockport	12		Middle Hitter
	iii.	Connor Hart	Grand Island	11		Middle Hitter
	iv.	Jake Szlis	North Tonawanda	11		Outside Hitter
	v.	John Cicco	Niagara Wheatfield	12		Middle Hitter
	vi.	Cameron Trenchard	North Tonawanda	10		Outside Hitter
		Brayden Secrist	Lockport		11	Libero
d.	3 <sup>rd</sup> Tea	m				
	i.	Caleb Barry	Lockport	10		Middle Hitter
	ii.	Zach Stuff	Kenmore	12		Outside Hitter
	iii.	Ryan Smith	Grand Island	12		Outside Hitter
	iv.	Adam Kaczmarowski	Kenmore	12		Setter
	v.	Nick Paszt	Niagara Wheatfield	12		Setter
	vi.	Ricky Kwarciak	Grand Island		10	Setter
	vii.	Jack Orrange	North Tonawanda	12		Middle Hitter

Respectfully submitted December 30, 2022

Walt Stefani Section VI Boys Volleyball Sport Chair



# 2022 Post Season Report Girls Volleyball

## \* Indicates required reporting categories

League	Division	School	Individual
ECIC	1	Frontier	Kelly Pierino
		Williamsville East	Leah Szalach Amherst
ECIC	2		
ECIC	3	Maryvale	Kayleigh Ciesielski
	5	ivial y vale	
ECIC	4	Cleveland Hill	Ariana Olsen
NFL		Kenmore East	Morgan McManus
CCAA	Central	Fredonia	Jillian Stebbins (Portville)
CCAA	East	Salamanca	
CCAA	West	Cassadaga Valley	
NO		Wilson	Caitlin Cliffe
Buffalo			

#### All WNY Sportsmanship Winners

**<u>2022-2023 Coaches Sportsmanship Nomination</u>:** (coaches to be considered for the sportsmanship award at the annual Section VI Recognition Dinner)

## Report on changes in Policy or Practice that were implemented:

Problems encountered/concerns: League Schedules, Spaulding ball

Other pertinent data: For regionals looking to do 3 classes in Section 6 and 3 in Section 5 and then

flip flop the following year.

Thank you to Williamsville South, Brocton and Hamburg for hosting.

<u>Girls Volleyball Committee Proposals for the 2023 season</u>:(\*any proposals for a change in policy or practice must be submitted on the post season report of the season prior to requested implementation. All proposals are held to the governance process: sport committee approval, Sectional Intersectional Committee (and/or Finance Committee) review and recommendation, Athletic Council action item)

* 2023 Proposed Post Season Schedule Seeding Meeting October 21			
Event	Date	Location & Time	
Last league game	October 20		
Qualifiers	October 23	Higher Seed 6:00 PM	
Pre-qualifiers	October 24	Higher Seed 6:00 PM	
Quarterfinlas	October 27	Higher Seed 6:00 PM	
Semifinals	October 30	Higher Seed 6:00 PM	
Finals B1, B2	November 1	TBD B1 6:00 PM B2 8:00PM	
Finals C1, C2	November 1	TBD C1 6:00 PM C2 8:00 PM	
Finals AA/A/D	November 2	TBD AA 6:00 PM A: 8:00 PM	
		TBD D: 6:00 PM	
Finals B/C	November 3	TBD: B: 8:00 PM C: 6:00 PM	
Finals AAA	November 3	TBD 6:00 PM	
Far West Regionals	November 10, 11	TBD	
State Championships	November 18-19 2023		

## \*2022 Sectional and Post-Sectional Results

#### Sectional Champs

Class AA Lancaster Class A Sweet Home Class B1 Iroquois Class B2 Springville Class B Springville Class C1 Eden Class C2 Portville Class C Portville Class D Chautauqua Lake

#### Far West Regional Results

- AA: Lancaster
- A: Irondequoit (Section V)
- B: Wayne (Section V)
- C: Portville
- D: Harley Allendale Columbia (Section V)

Respectfully submitted 1/1/202 Debby Schruefer Section VI Girls Volleyball Chair



## Field Hockey 2022 Post-Season Report

## \* Indicates required reporting categories

All WNY Sportsmanship Winners		
League School individual		
Niagara-Orleans Wilson Sidney Ziemendorf		
ECIC Eden Hailey Cooper		

<u>2022-2023 Coaches Sportsmanship Nomination</u>: (coaches to be considered for the sportsmanship award at the annual Section VI Recognition Dinner)

## Report on changes in Policy or Practice that were implemented:

Problems encountered/concerns: Need greater numbers of officials Other pertinent data:

**Field Hockey Committee Proposals for the 2023 season**:(\*any proposals for a change in policy or practice must be submitted on the post season report of the season prior to requested implementation. All proposals are held to the governance process: sport committee approval, Sectional Intersectional Committee (and/or Finance Committee) review and recommendation, Athletic Council action item)

* 2023 Proposed Post Season Schedule			
<u>Event</u>	<u>Class</u>	Date	Location & Time
Last league game		ТВА	
Seeding Meeting		TBA	
Pre-Quarters	В	TBA	
Quarterfinals	В	ТВА	
	A & C		

Semi-finals	В	ТВА	
	С		
	А		
Finals:	C AB	TBA	
Regionals:		at Section V	

## \*2022 League Champions

ECIC Division 1:Clarence ECIC Division 2:Iroquois Niagara Orleans: Akron \*2022 SECTIONAL CHAMPIONS Class A: Clarence Class B: Iroquois Class C: Akron

# All New York State Team and All western New York Representatives from Section VI see attached

Respectfully submitted 12/29/22 Judith Coleman-Otto Section VI Field Hockey Sportchair



# 2022 POST-SEASON REPORT Football

## \* Indicates required reporting categories

## 2022 All WNY Sportsmanship Winners

League	Division	School	Individual
Federation	AA	Niagara Falls	
Federation	A1	Clarence	Hayden Arrison
Federation	A2	North Tonawanda	Nash Rieselman
Federation	A3	Starpoint	Gage LaPlante
Federation	B1	Lake Shore	
Federation	B2	Dunkirk	Quanteer Neallard
Federation	C North	Medina	Noah Skinner
Federation	C Central	Springville	Nathaniel Janiga
Federation	C South	Chautauqua Lake	Mason Maring
Federation	D	Catt/Little Valley	Donnie Seaman

2022-2023 Coaches Sportsmanship Nomination: (coaches to be considered for the sportsmanship

award at the annual Section VI Recognition Dinner)

- Eric Valley (Medina), Glen Graham (Cleveland Hill), Ty Harper (CSP)

## Report on changes in Policy or Practice that were implemented:

- The first practice of the season was moved from Monday August 22 to Saturday August 20. This provided an extra day for teams to prepare for their first games. It also allowed the section to open up the season on Thursday September 1.

## Problems encountered/concerns:

- Low number of officials forced Thursday/Saturday games in most weeks.
- Frewsburg forfeited a regular season game, citing insufficient numbers.
- Bennett was forced to forfeit four regular season games for playing with an ineligible player per Section VI executive.
- The Far West regional games hosted by Section V, were affected by a significant snow storm that hit WNY. Section V chose to host the games on Monday November 21 at home schools. Lackawanna was unable to travel on Monday to Attica, so the game was moved to Tuesday November 22 at Batavia. All games were played.

## Other pertinent data:

- The football committee would like to congratulate the Bennett Tigers and Head Coach Steve McDuffie on winning the New York State Class AA Football Championship.
- Congratulations to the Lackawanna Steelers for winning the Far West Regional and advancing to the state semifinals.
- We would like to congratulate Bennett, Jamestown, Iroquois, Lackawanna, and Randolph on winning sectional titles.

- Thanks are extended to the federation committee and the following people who worked very hard for the athletes of Section VI:
  - o Communications and support Beth Fadeley and Pauline Turski
  - Website Matt Todaro
  - WNY Athletics
  - Officials Dan Finucane and Al Feser (assigners)
  - All Members of WNY Media
  - Administrative Support Mark DiFilippo

**Football Committee Proposals for the 2023 season**: (\*any proposals for a change in policy or practice must be submitted on the post season report of the season prior to requested implementation. All proposals are held to the governance process: sport committee approval, Sectional Intersectional Committee (and/or Finance Committee) review and recommendation, Athletic Council action item)

The only recommendation that the football committee is making at this time, is to keep the start of the season on Saturday (or even Friday) for the 2023 season. That would be a decision at the state level.

\*2023 Proposed Alignments: (\*federated sports alignments must be submitted within the post season report of the prior season)

- The section has received several last-minute COS forms. The 2023 proposed alignments will be submitted in early January.

*2023 Proposed Post Season Schedule			
Event	Date	Location & Time	
Seeding Meeting	Sunday 10/22/23	Virtual	
Week # 9 Playoffs	Fri/Sat 10/27-10/28	Highest Seeds	
Semifinals:	Fri/Sat 11/3-11/4	Highest Seeds	
Finals Bowl games:	Wed 11/1	Highest Seeds	
Finals:	Fri/Sat 11/10-11/11	Highmark Stadium	
Regionals:	Fri/Sat 11/17-11/18	Section VI – TBD	
State Western Semifinals:	Fri/Sat 11/24-11/25	Cicero-North Syracuse	
State Finals:	Sat/Sun 12/2-12/3	Syracuse University	

#### \*2022 Sectional Results:

#### **Class AA Semi-Finals**

Lancaster 23 Niagara Falls 0

Bennett 50 Orchard Park 6

AA Final

Bennett 36 Lancaster 10

#### AA CHAMPION - Bennett

#### **CLASS A Semi-Finals**

Jamestown 55 Kenmore West 8 Williamsville North 34 Clarence 13

#### A Final

Jamestown 34 Williamsville North 0

#### <u>A CHAMPION</u> – Jamestown

#### CLASS B Semi-Finals

Iroquois 39 West Seneca East 14 Pioneer 31 Maryvale 14

#### <u>B Final</u>

Iroquois 18 Pioneer 7

## **B CHAMPION** – Iroquois

<u>CLASS C Semi-Finals</u> Fredonia 29 Medina 22 Lackawanna 24 Salamanca 6

## <u>C Final</u>

Lackawanna 22 Fredonia 20

## C CHAMPION - Lackawanna

**Class D Semi-Finals** 

Randolph 37 CSP 7 Franklinville/Ellicottville 49 Portville 3

## D Final

Randolph 30 Franklinville/Ellicottville 14

## D CHAMPION - Randolph

<u>Far West Regionals</u> Monday November 21 D – Randolph 42 Oakfield-Alabama 26 (at SUNY-Brockport) A – Hilton 49 Jamestown 49 (at Hilton) B – Batavia 20 Iroquois 8 (at Batavia) AA – Bennett 20 McQuaid 14 (at McQuaid)

Tuesday November 22 C - Lackawanna 14 Attica 6 (at Batavia HS)

<u>State Semi-Finals at Union-Endicott</u> Saturday November 26 B – General Brown 29 Lackawanna 20 AA – Bennett 34 Cicero-North Syracuse 7

<u>STATE CHAMPIONSHIP</u> December 4 at Syracuse University AA – Bennett 42 Newburgh 8

Respectfully submitted: 12/28/22 Jay Sirianni (Section VI Football Chairman) Ken Stoldt (Section VI Football Assistant Chairman)



## Girls Gymnastics 2022 Post-Season Report

## \* Indicates required reporting categories

## All WNY Sportsmanship Winners

 Division	School	Individual
Division 1	Orchard Park	Charlotte Moyer – Will East
Division 2	Maryvale & Will South	Jessica Bizub - Maryvale

## 2022-2023 Coaches Sportsmanship Nomination:

Kelly Blaszak – Kenmore

## Report on changes in Policy or Practice that were implemented:

Division Alignments for 2023 Season: Division 1: Frontier, Lancaster, Orchard Park, Will East, Clarence Division 2: Will North, Hamburg, Kenmore/Sweet Home, Will South/Amherst, Maryvale

Div 1 Chair – Chris Watson Div 2 Chair – Kathy Nardini

## Problems encountered/concerns:

None

## Other pertinent data:

## Financial summary (receipts/expenditures):

Sectional Report: 11/04/22

Expenses:	
Judges (8)	\$896.00
Programs	\$379.00
Gate Workers	\$100.00
Trainer	\$
Flowers & Supplies	\$126.21
Ribbons	\$
Certificates	\$72.43
Awards	\$130.00
Admin Expenses	\$481.00
Other	\$
Total Expenses	\$
•	·
Net Profit/Loss	+/- \$

Income:	
Gate Receipts	\$
Programs	\$
Ads	\$760.00
T-Shirt Sales	\$
Total Income	\$

<u>Girls Gymnastics Committee Proposals for the 2023 season</u>:(\*any proposals for a change in policy or practice must be submitted on the post season report of the season prior to requested implementation. All proposals are held to the governance process: sport committee approval, Sectional Intersectional Committee (and/or Finance Committee) review and recommendation, Athletic Council action item)

None

* 2023 Proposed Post Season			
Event	Date_	Location & Time	
Sectionals:	November 3, 2023	Kenmore Middle School 5pm	
States:	March 1-2, 2024	Kenmore West HS – Buffalo, NY	

*2022 Sectional	and Post Season Re	sults		
<u>Rank</u>	School	<u>Score</u>	Division 1 Champions	Frontier
1 <sup>st</sup>	Frontier	107.625	Division 2	Will North
			Champions	
2 <sup>nd</sup>	Clarence	104.900		
3 <sup>rd</sup>	Lancaster	103.200		
4 <sup>th</sup>	Orchard Park	102.125		
All-Around				
Rank	Athlete	School	<u>Score</u>	
1 <sup>st</sup>	Kayla Gleason	Frontier	37.400	
2 <sup>nd</sup>	Ava Shiff	Will North	37.075	
3 <sup>rd</sup>	Mya Wozniak	Clarence	36.350	
4 <sup>th</sup>	Lea Philarom	Frontier	36.300	
Vault				
Rank	Athlete	School	Score	
1 <sup>st</sup>	Wyatt Losi	Hamburg	9.65	
2 <sup>nd</sup>	Lea Philarom	Frontier	9.575	
3 <sup>rd</sup>	Ava Shiff	Will North	9.55	
4 <sup>th</sup>	Emilio Izquierdo	Will North	9.525	
Bars				
1 <sup>st</sup>	Kayla Gleason	Frontier	9.30	
2 <sup>nd</sup>	Lea Philarom	Frontier	8.825	
2 3 <sup>rd</sup>	Ava Shiff	Will North	8.65	
4 <sup>th</sup>	Mya Wozniak	Clarence	8.50	
		-		
<u>Beam</u>				
1 <sup>st</sup>	Ava Shiff	Will North	9.50	
2 <sup>nd</sup>	Mya Wozniak	Clarence	9.25	
3 <sup>rd</sup>	Brooke Halter	Orchard Park	9.175	
4 <sup>th</sup>	Charlotte Moyer	Will East	9.15	
Floor				
1 <sup>st</sup>	Kayla Gleason	Frontier	9.85*	
2 <sup>nd</sup>	Olivia Chapman	Clarence	9.50	
3 <sup>rd</sup>	Lea Philarom	Frontier	9.475	
4 <sup>th</sup>	Grace Harry	Lancaster	9.425	
*Ties Section 6	Record & State	Meet Record		

Section 6 NYS Team				
Kayla Gleason	AA	Frontier		
Ava Shiff	AA	Will North		
Mya Wozniak	AA	Clarence		
Olivia Chapman	V, BB, FX	Clarence		
Grace Harry	V, BR, FX	Lancaster		
Lea Philarom	V, BR, FX	Frontier		
Brooke Halter	BB	Orchard Park		
Keira Morris	BR	Lancaster		
Charlotte Moyer	BB	Will East		

# <u>Most Valuable Gymnast Award:</u> Kayla Gleason – Frontier

# Outstanding Senior Gymnast Award: Charlotte Moyer – Williamsville East

Number of Schools that participated:	10
School	No. (
Clarence	4
Frontier	9
Hamburg	7
Kenmore/Sweet Home	3
Lancaster	12
Maryvale	1
Orchard Park	13
Williamsville East	7
Williamsville North	4
Williamsville South/Amherst	3

Total number of participants: 63 **Of Participants** 

Cost per school: \$

Respectfully submitted Date: 12/22/22 Joseph Buscaglia Section VI Girls Gymnastics Sport Chair



The Section Committee (League Chairs and At-Large Members) met virtually on December 7 to review the season and discuss recommendations for the 2023 season to better prepare the contents of this report

## 2022-2023 Coaches Sportsmanship Nomination:

The committee unanimously nominated Gavin Christopher Miller, coach of the Williamsville East team for the Coaches Sportsmanship award.

## Report on changes in Policy or Practice that were implemented:

• There were no changes to policy or practice exercise during the Fall 2022 season. The season mirrored the traditional pre-COVID format of 2019.

## Problems encountered/concerns:

- Problems: There were no problems during the fall 2022 season.
- Concerns:
  - A. The swim committee discussed the season format at length. After extensive research from other sections across the state, it was evident that Section VI has a long standing tradition of competing within the various athletic leagues (BPS, CCAA, ECIC, NFL, and NO,) throughout the regular season. This practice is not common throughout the other sections. The vast majority of teams in the state swim their regular season within their *class* of their Section, rather than leagues. Within Section VI, the post season league meet and/or championship has a history that continues to be supported by their leagues. With that format, there is limited flexibility for post-season competition.
  - B. Many of the leagues would like to increase their number of dual and/or double dual meets due to decrease in meets due to combined schools teams. See Committee proposal 1.
  - C. Committee members discussed that the State Qualifier meet portrays two very different philosophies
    - 1. a last change opportunity to qualify for the State Championship meet competing against other athletes of similar abilities
      - a. As a coach, I may "stack" my relays then to get 2 or 3 relay teams to the state meet.
      - b. This may potentially sacrifice my fastest swimmers who could also have an opportunity to be crowned Sectional Champion in a second individual event.
      - c. Ultimately, this opens the doors for more athletes to qualify for the state meet and better represent Section VI.

- 2. a Sectional Championship
  - a. similar format to wrestling, track events, etc.
- 3. Is there a way to unite and/or accommodate these philosophies?
- D. The committee spoke about which meet has the greatest emphasis -
  - 1. the Class Championships
  - 2. the Section State Qualifier meet
  - 3. With that then, the greater emphasis should have a prelims/finals format.
  - 4. Regardless, the sequence of meets should progress in both competitiveness and energy.
- E. The Executive Director noted that Individual Sports (Swimming/Diving, Wrestling, Track & Field, etc.) are inconsistent with Championship awards (patches, plaques, etc.).
  - 1. Nate Bourke will be surveying these sports to see what and where they give out certain awards in an attempt to streamline the process for future seasons.

## Other pertinent data:

- Each swim section must submit one official to be the representative of that Section to the NYSPHSAA Championship meet.
- With the state meet being in Webster, NY in 2023, Section VI may have more representatives based upon geography.
- The committee presented four names. Nate will see which, if any of those four, would be interested in being the formal representative.
- Complete Results for schools who participated in the fall are online at: https://www.swimcloud.com/country/usa/prep/state/ny/section/NY-Sec-VI/

## <u>Girls Swimming Committee Proposals for the 2023 season</u>: \*All following Girls Swimming proposals were tabled at the January 12, 2023 Sectional Intersectional Committee meeting.

(\*any proposals for a change in policy or practice must be submitted on the post season report of the season prior to requested implementation. All proposals are held to the governance process: sport committee approval, Sectional Intersectional Committee (and/or Finance Committee) review and recommendation, Athletic Council action item)

- Each league expressed an interest in having the opportunity to have cross league competition days built into the 2023 schedule based upon the 2022 rankings and of course geography. We will begin a draft of pairings in the event that we move forward with this opportunity to add one or two more dual meets to the Fall 2023 schedules.
- There was a discussion about having more Thursday night dual meet options.
- 2023 Proposed Schedule
  - The Section VI meets penciled in below are based upon facility availability.
     5:30 pm starts are recommended based upon transportation challenges of school districts.
  - The Class meets penciled in below are based upon facility availability.
     5:30 pm starts are recommended based upon transportation challenges of school districts.
  - 3. The committee is looking at ways to merge the Class and Section meet to give more time for training.
  - 4. Cross-Over Meets could be double dual meets based upon host facility
  - 5. ECIC has 7 or 8 dual meets based upon number of teams within divisions
  - 6. NFL has 6 dual meets
  - 7. BPS dual meets TBA
  - 8. CCAA has 9 teams, and 3-4 divisional meets and a few crossover meets.

Sunday	Monday	Tuesday	Wednesday	Thursday	Friday	Saturday
	9/4 Labor Day	9/5	9/6	9/7 Crossover Meet 1	9/8 Crossover Meet 1	9/9 ACT Day
9/10	9/11	9/12 League meet 1	9/13	9/14 League meet 2	9/15 League meet 2	9/16
9/17	9/18	9/19 League meet 3	9/20	9/21 League meet 4	9/22 League meet 4	9/23
9/24	9/25	9/26 League meet 5	9/27	9/28 League meet 6	9/29 League meet 6	9/30
10/1	10/2	10/3 League meet 7	10/4	10/5 Crossover Meet 2	10/6 Crossover Meet 2	10/7 <b>SAT Day</b>
10/8	10/9 Indigenous Ppl Day	10/10	10/11	10/12 League Meet 8	10/13 League Meet 8	10/14
10/15	10/16	10/17 B meets	10/18 League Championship Meets	10/19 League Championship Meets	10/20 League Championship Meets	10/21 League Championship Meets <i>ACT Day</i>
10/22	10/23	10/24	10/25 Class Meets	10/26 Class Meets	10/27 Class Meets	10/28 Class Meets
10/29	10/30	10/31	11/1 Section VI Meet Possible Day	11/2 Section VI Meet Possible Day	11/3 Section VI Meet Possible Day	11/4 SAT Day
11/5	11/6 State Meet Entries Due	11/7 Election Day	10/8	11/9	11/10 Veterans Day	11/11
11/12	11/13	11/14	11/15	11/16 State Meet Travel Day	11/17 State Prelims & Diving	11/18 State Finals

## Sample Schedule for Fall 2023

Respectfully submitted 12/29/22 Nate Bourke, Chairperson Paul Cary, Assistant Chairperson & Technology Integrator



## 2022 Post Season Report Girls Tennis

## All WNY Sportsmanship Winners

Girls Tennis	League	Division	School	Individual	Individual School
	CCAA	West (1)			
	CCAA	East (2)			
	ECIC	1			
	ECIC	2			
	ECIC	3			
	ECIC	4			
	NFL				
	BPS				

## Report on changes in Policy or Practice that were implemented

<u>Sectional Tournament:</u> The tournament was held at Miller Tennis Center in Williamsville, NY and ran smoothly with no problems. With 8 courts, the tournament is able to be run in less time and more efficiently. Viewing is great at MTC.

Representation from each league broke down as follows:

NFL - 3 singles and 3 doubles

CCAA - 3 singles and 4 doubles

ECIC - 7 singles and 7 doubles

BPS - 3 singles and 2 doubles

\*\*\* Due to BPS only able to send 2 representatives for doubles, CCAA sent and extra to fill the bye A fair rotation will be used if this happens again in the future.

<u>State Individual Tournament</u>: Transportation and meal policy continues to go well. The tournament was held at SPORTIME Schenectady and players stayed at the Crowne Plaza Albany - The Desmond again. The State implemented the format which eliminated the consolation rounds and awarded medals to 1st-8th place. A couple parents voiced their opinion that they still preferred the consolation rounds.

<u>State Team Tournament:</u> Held at the National Tennis Center in NYC on Friday November 5th. Our Division 1 champions, Clarence will represent Section VI this year. Coach Alex Chambers has reported that he is all set and good to go. I will update upon their return with results.

## Problems encountered/ concerns/notations

## Regular Season -

No problems. Most coaches voiced their concerns that the UTR Score Reporting site was not as beneficial as the former score reporting site of Rick Schneider. Since this is a state mandate, there is not much we can do about it. The change will take some time to get used to.

**Individual Sectionals** – The tournament ran smoothly. No issues to be reported. BPS only sent 2 reps out of the 3 allotted for doubles. CCAA sent an extra doubles to fill the bye.

## Team Sectionals -

42 teams out of 54 opted out of the tournament. Other sections that have been running the tournament for years have almost 100% participation.

- Due to the high number of opt outs, the format was modified and changed a handful of times to accommodate.
- Neutral sites may be considered for the future.
- <u>League Schedulers need to take into consideration the weather when putting together matches</u> and the 6 match requirement to participate in the Team Sectional Tournament.
- Format may be modified to a top 8 Division 1 and top 8 division 2 teams qualify format.

**States** – Tournament ran smoothly. Start times were given that staggered singles and doubles matches and the use of all 8 courts helped the flow of the tournament.

There was a miscommunication between NYSPHSAA and the hotel and breakfast was NOT included in our stay. We did not find out until about 11pm on Wednesday, the night we arrived. Not much could be done so players had to eat breakfast at the hotel and bill to the chairperson's room. Hopefully, there will be arrangements made for next year as we will be at the same hotel again.

The host hotel was about a 15-25 minutes drive to the courts depending on traffic with tolls each way.

The players seemed to have a blast and represented their schools and Section VI with class. It was a great showing. Players continued to support each other and represent even after they were eliminated from the tournament.

#### Recommendations for next season & proposed dates

- We would like to hold our <u>Section 6 tournament</u> on October 13th and 14th, 2023 in the Northtowns. This is still a week earlier than normal in order to make room for the team(s) that will advance to regionals this year. I will be in contact with Todd Miller from MTC shortly. My goal is to provide a venue that can provide an entire block of courts for our tournament. Start times for Friday and Saturday will be 12PM noon and 3PM ideally as they have been in the past.
- 2. \*\*The Team Regionals match will be held in Section V on Saturday October 21st, 2023 pending confirmation from Section V.
- The <u>State Individual Tournament</u> will again be a Thursday Saturday tournament to match the boys. It will remain week 17 of the Standard Calendar of Weeks for NYSPHSAA and will be held 10/26-10/28 at SPORTIME Schenectady. The committee will meet again in December 2022 to go over any other details. I intend to secure a block of rooms at Crowne Plaza Albany The Desmond.
- The State Team Tournament will be held November 3rd, 2023 at the National Tennis Center in NYC.
- The dates/locations for the Section VI Team Sectional Tournament would ideally be held on Saturday September 23rd(Round 1), Tuesday September 26th(Quarterfinals) and Saturday October 7th(Semis/Finals). Winning Division 1 and Division 2 teams will play against Section V on Saturday October 21st in Section V. If we change the format to top 8 teams, we may eliminate the first date.

2023 Proposed Post Season Schedule				
Seeding Meeting:	Sun. Oct. 8, 2023	Zoe Restaurant 5711 Transit Rd. E. Amherst 639-4550 10:00am		
Individual Sectionals:	FriSat Oct. 13 - 14th , 2023	TBD		
Individual States:	Thursday, October 26 <sup>th</sup> – Saturday, October 28 <sup>th</sup> , 2023	Sportime, Schenectady		
Team Sectionals:	Saturday Sept 23rd, Tuesday Sept 26th and Saturday October 7th	TBD		
Team Regionals:	Saturday October 21st, 2023	Section V - TBD		
Team States:	Friday November 3rd, 2023	National Tennis Center, NYC		

## Other pertinent data

The seeding meeting was held Sunday, October 9<sup>th</sup> at Zoes. The NFL, ECIC, CCAA and BPS leagues were all represented. The seedings and tournament draw were completed at this meeting with input from everyone present (Jamie Sposato, Paul Biddle, John Lemar and Chris Meszaros). We were all in agreement it was a fair draw and allowed the draw to be available to all immediately following the meeting. This procedure seems to work well.

The committee would like to propose a top 8 teams bracket for Team Sectionals.

## Sectional and Post-Sectional Results

## \*\* All Post Season results can be found on the Rick Schneider Score Reporting Site

 The Section 6 Team Tournament was held over 3 days and top two finishers were as follows: Division 1 Winners: Clarence - ECIC - won regionals match to Section 5 Pittsford-Mendon (4-3) 2nd Place: Williamsville East (ECIC)

Division 2 **Winners: East Aurora - ECIC -** lost regionals to Section 5, Honeoye Falls - Lima (4-1) 2nd Place: Southwestern - CCAA

- 2. <u>The Section 6 Individual Tournament</u> was held at the MTC on October 14th and 15th. The tournament started at 12:00PM on Friday, and at 3:00PM on Saturday. The tournament ran smoothly, with no issues to be discussed.
- 3. The top 4 finishers were as follows.

<u>Singles</u>

- 1. Julia Laspro (12) Clarence (ECIC)
- 2. Maya Clinard (12) Orchard Park (ECIC)
- 3. Syanne Tyson (10) Williamsville South (ECIC)
- 4. Anna Wheat Amherst (ECIC)

## **Doubles**

- 1. Sofia Banifatemi(8)/Ava Casell(12) Clarence (ECIC)
- 2. Sophie Wang (10)/Sarah Qiu (11) Williamsville East (ECIC)
- 3. Tulesi Suresh (11)/Jasmin Nagra (9) Williamsville EAst (ECIC)
- 4. Venera Kalinina (11)/ Amanda Rottenberg(12) Williamsville North (ECIC)

**<u>4.</u>** <u>The State Individual Tournament</u> was held at SPORTIME Schenectady October 27<sup>th</sup> – October 29<sup>th</sup>, 2022. Each school and coach was responsible for getting their athletes to the State Tournament. This procedure works well. As always, it was very nice having each coach there to help supervise their athletes and to assist in them getting lunch on their own each day. I tried keeping the team together as

much as possible (i.e. practice, room proximity, breakfast & dinner). The individual results are as follows:

- Julia Laspro(#7 seed overall- volted on by State Committee) Won 1<sup>st</sup> round 6-4,6-4 (Anselma Petrie - Eastchester, Section 1), Won 2nd round 6-0, 6-0 (Samantha Dalmolen -Binghamton, Section 4), Lost Quarterfinal match 6-3, 6-2 (Victoria Matos - Longwood, Section 11 - # 2 seed overall), Lost medals consolation round 6-0, 6-3 (Nina Wiese - Garden City, Section 8 - #6 seed overall),Lost to Isabella Sha 6-4, 6-4 - Friends Academy, Section 8 - #1 Seed overall)
- Maya Clinard Won 1<sup>st</sup> round 6-0,6-0 (Ella Repas Beekmantown, Section 7), Lost round of 16 - 6-3, 6-1 (Victoria McEnroe - Bronxville, Section 1 # 5 seed overall)
- Syanne Tyson Won 1<sup>st</sup> round 6-7(5-7), 6-4, 6-3 (Samantha Jaros Marlboro, Section 9), Lost round of 16 – 6-0, 6-2 (#3 seed Mia Palladino - Brewster, Section 1)
- > Anna Wheat Lost 1st round 6-0, 6-2 (#1 Seed Isabella Sha Friends Academy, Section 8)
- Casell/Banifatemi- Won 1<sup>st</sup> round 6-4, 6-4 (Anna Peles/ Hope Brown, Section 2), Lost round of 16 6-3, 6-4 (Farah/Pollock Jamesville Dewitt, Section 3 #6 seed)
- > Qiu/Wang Lost 1st round 6-4, 6-4(# 5 seed Tolat/ Veneziano Roslyn, Section 8)
- Suresh/Nagra Lost 1st round 6-0, 6-0 (#1 seed Perfiliev/Ross Port Washington, Section 8)


# • Sophie Wang – Williamsville East was our Sportsmanship winner.

It was a fun but hectic 4 days for all involved. The girls were well behaved throughout the entire trip. We had a hotel scavenger hunt on Thursday night with all of our players and some coaches. The host hotel was clean and hospitable.

Respectfully submitted

11/1/2022 - to be updated if information becomes available on sportsmanship and team state tournament.

Kristin Janese Section VI Girls Tennis Chairperson



# All WNY Sportsmanship Winners

Boy's X-Country	League	Division	<u>School</u>	Individual
	Buffalo		City Honors	Henry Peterson
	CCAA		Southwestern	Nate Lewis
	ECIC	1	Frontier	Cameron Bogdan
	ECIC	2	Starpoint	Peyton Spatorico
	ECIC	3	East Aurora	Owen Rung
	ECIC	4	Alden	Matt Strasser
	NFL		Kenmore East	Sidney Morris
	NO		Barker	Mason Allee-Castro
Girl's X-Country	<u>League</u>	<u>Division</u>	<u>School</u>	<u>Individual</u>
	Buffalo		City Honors	Evelyn Gardner
	CCAA		Allegany-Limestone	Angelina Napoleon
	ECIC	1	Frontier	Lillie Bogdan
	ECIC	2	Starpoint	Shannon Zugelder
	ECIC	3	East Aurora	Emilia O'Leary
	ECIC	4	Springville	Kirsten Melnik
	NFL		Niagara Wheatfield	Miranda Gatto
	NO		Newfane	Kylie Bowman

# 2022-2023 Coaches Sportsmanship Nomination: Mary Doud: Pioneer, Jenny Koeppel: Amherst

## Report on changes in Policy or Practice that were implemented:

Sectional Championships 8<sup>th</sup> Runner Participation: This was the first season a team could enter an 8<sup>th</sup> runner participant at the Sectional Championships. This added participant was a great additional opportunity for every cross country team in Section 6 and added valuable experience for that individual. With many sections in NYS allowing 8-10 participants at their Section Championship Meet, this was a positive step for Section 6 keeping up with state participation norms.

## Problems encountered/concerns:

Sectionals at Alden: Due to some construction and subsequent course changes at Alden, we needed to make some last minute improvements prior to Sectionals. A big thank you to the Alden administration and grounds crew for working with us to provide the best experience and venue possible for the event.

It is our desire and recommendation to continue to pursue returning to Elma Meadows Golf Course for our Section Championship Meet in the future. It is a challenging, neutral course that is spectator friendly. In short, it is one of the best courses in NY State and if and when the opportunity presents itself to return to that venue we would recommend that asap.

# Other pertinent data:

<u>Cross Country Committee Proposals for the 2023 season</u>: (\*any proposals for a change in policy or practice must be submitted on the post season report of the season prior to requested implementation. All proposals are held to the governance process: sport committee approval, Sectional Intersectional Committee (and/or Finance Committee) review and recommendation, Athletic Council action item)

\*None at this time...

*2023 Proposed Post Season Schedule								
<u>Event</u>	<u>Date</u>	Location & Time						
Sectionals:	Friday, 11-3-23	Bemus Point, First Race 10:00am						
States:	Saturday, 11-11-23	VVS HS, Section 3, First Race 10:00am						
NYS Federation Meet	Saturday, 11-18-23	Bowdoin Park, Wappingers Falls, 12:15 and 1:00						

# \*Sectional and State Meet Results

# 2022 SECTION VI BOYS CROSS COUNTRY CHAMPIONSHIPS

BOYS Class	Boys Team School Winner	Section 6 Individual Winner	School	Section 6 First Finisher in NYSPHSA A Meet	School	Place in State Meet	Section 6 School Finish
A	Orchard Park	Joseph Bertola	Orchard Park	Joseph Bertola	Orchard Park	23	9
B1	Starpoint	Peyton Spatorico	Starpoint	Х	X	40	7
B2	Lewiston Porter	Henry Peterson	City Honors	Henry Peterson	City Honors	18	X
C1	Alden	Owen Rung	East Aurora	Owen Rung	East Aurora	17	4
C2	Southwestern	Nate Lewis	South- western	Х	Х	24	Х
D	Frewsburg	Roan Kelly	Randolph	Roan Kelly	Randolph	6	5

# 2022 NYS GIRLS CROSS COUNTRY CHAMPIONSHIPS

GIRLS Class	Girls Team School Winner	Section 6 Individual Winner	School	Section 6 First Finisher in NYSPHSA A Meet	School	Place in State Meet	Section 6 School Finish
A	Orchard Park	Lillie Bogdan	Frontier	Lillie Bogdan	Frontier	2	5
B1	Starpoint	Shannon Zugelder	Starpoint	Shannon Zugelder	Starpoint	12	7
B2	Iroquois	Brooklyn Lazarz	Pioneer	Х	X	23	X
C1	East Aurora	Kailyn Houghton	East Aurora	Emilia O'Leary	East Aurora	3	1
C2	Allegany- Limestone	Angelina Napoleon	Allegany- Limestone	Angelina Napoleon	Allegany- Limestone	1	X
D	Clymer- Sherman- Panama	Tess Flikkema	C-S-P	Tess Flikkema	C-S-P	28	4

<u>Sectional Results:</u> Results Websites: <u>milesplitny.com, tullyrunners.com, righttimeresults.com</u> Attached Results: Overall Merged Boys and Girls, Boys and Girls Class A, B1 + B2 + Overall B, C1 + C2 + Overall C, and Class D Boys and Girls Results.

<u>Section VI State Champions</u>: \*East Aurora Class C Girls State Champions \*Angelina Napoleon, Allegany-Limestone Individual Class C State Champion

Respectfully submitted Date 12-28-22 Pete Szymanski and Walt McLaughlin/Jason Longo Section VI Cross Country Chairpersons

12/27/22, 3:09 PM https://mail-attachment.googleusercontent.com/attachment/u/0/?ui=2&ik=7515113bc1&attid=0.10&permmsgid=msg-f:174859206...

East Aurora High School

High School HY-TEK's Meet Manager Section VI State Qualifier XC Championship - 11/4/2022 ALDEN HIGH SCHOOL Last Completed Event

	Name		Year	School	Avg Mile	Finals	Points
1	#819	BERTOLA, JOSEPH BOGDAN, CAMERON ZHANG, JEFF REID, THOMAS	12	ORCHARD PARK	5:13.4 5:14.8 5:21.9 5:24.2	16:11.36	1
2	#547	BOGDAN, CAMERON	12	FRONTIER	5:14.8	16:15.67	2
3	#417	ZHANG, JEFF	12	CLARENCE	5:21.9	16:37.82	3
4	#680	REID, THOMAS	12				
5	#414	HOLDEN, NOAH	11	CLARENCE	5:26.1		5
6		BETRUS, BENJAMIN		ORCHARD PARK	5:31.0		
7	#664	STINNER, MAX	10	KENMORE WEST	5:31.8	17:08.50	7
8	#821	BLAKE, THOMAS	11	ORCHARD PARK ORCHARD PARK WEST SENECA WEST CLARENCE	5:33.1	17:12.49	8
9	#822	BRETH, MICHAEL VANDERLIP, RYAN	12	ORCHARD PARK	5:33.2	17:12.75	9
10	#958	VANDERLIP, RYAN	11	WEST SENECA WEST	5:34.6	17:17.20	10
11	#416	RUSSO, PHILLIP	10	CLARENCE	5:34.7	17:17.35	11
12				WEST SENECA WEST			
13		RANALLETTA, NICO			5:36.6		
14	#636	KNIGHT, MAXWELL	11	JAMESTOWN	5:38.4	17:28.90	
15	#638	ZWALD, IYLER	10	JAMESTOWN	5:40.1	17:34.34	
17	#//4	TEZAK, KYAN	12	NIAGAKA FALLS	5:42.9	17:42.87 17:43.98	16 17
10	#025	ZWALD, TYLER TEZAK, RYAN FISHER, COLETON CURIEL, RICKY	10	ORCHARD PARK CLARENCE	5:42.9 5:43.3 5:43.5	17:43.98	
10	#412 #052	TACHIELICKT NATUAN	11	VEST SENECA WEST	5:43.5		18
20	#955	BRANCATO CHARITE	10	WEST SENECA WEST CLARENCE	5:47.5		
20		HALLBERG, STEPHEN			5:47.7		
22		CASWELL, OWEN			5:48.8		22
23		VALLELY, MCKEAN	12		5:50.4		23
24	#825	WINIEWICZ, LIAM	12	ORCHARD PARK	5:52.1	18:11.34	
25	#700	MORAN, ATDEN		LOCKPORT	5:55.0	18:20.48	25
26	#413	MORAN, AIDEN FREEBURG, NOAH	12	CLARENCE	5:55.2	18:20.92	
27	#665	STUFF, DYLAN	12	KENMORE WEST	5:52.1 5:55.0 5:55.2 5:56.4	18:24.83	
28	#956	MOHAMED, XAVIER	11	WEST SENECA WEST	5:56.5	18:24.91	
29	#818	BARLETTÉ, STEVEN			5:57.7		
30	#667	TYREE, CONOR	10	KENMORE WEST	5:59.2	18:33.32	30
31	#703	REED, SHAWN	11	LOCKPORT NIAGARA-WHEATFIELD HUTCHINSON C WILLIAMSVILLE NORTH FRONTIER	5:59.3	18:33.68	31
32	#785	CIRAOLO, VINCENT	12	NIAGARA-WHEATFIELD	5:59.7	18:34.97	32
33	#609	KOSHI, GALLA	12	HUTCHINSON C	6:01.0	18:38.88	
34	#998	STANFORD, JACK	10	WILLIAMSVILLE NORTH	6:01.0	18:39.06	33
35	#552	MERCADO, EDWARD	12	FRONTIER	6:02.5	18:43.58	34
36	#663	HODGES, JONATHAN	11	KENMORE WEST	6:03.9	18:47.83	35
37				NIAGARA-WHEATFIELD		18:48.37	36
38		KRUGER, IAN		NIAGARA-WHEATFIELD		18:50.17	37
39	#677	DUNNING, LIAM	8	LANCASTER	6:05.0		38
40	#701	O'DELL, ANDREW	11	LOCKPORT NIAGARA-WHEATFIELD	6:05.5		39
41	#784	BRADY, TIERNAN	11	NIAGARA-WHEATFIELD	6:05.7		40
42	#702	POWLEY, JEROME	11	LUCKPURI	6:05.9		41
43		ARNONE, LUCAS		JAMESTOWN	6:05.9		42
44		TOUMA, JOHNATHAN		NIAGARA FALLS	6:06.0		43
45		CORNWELL, EVAN			6:06.5		44
46		SEVERANCE, XAVIER		NIAGARA-WHEATFIELD			45
47 10		BROWN, CONNOR		WILLIAMSVILLE NORTH	6:08.9		46 47
48 49		MILLER, ZACHARY LODOVICO, VINCENT		FRONTIER	6:09.8		47 48
		WILSON, DEVON		NIAGARA FALLS	6:11.1	19:10.17	
50 51		ZUBA, CARSON		LOCKPORT LANCASTER	6:12.3 6:14.2		49 50
51	#003 #796	DAVIES CARSON		NIAGARA-WHEATFIELD	6:14.2		50 51
52 53				NIAGARA-WHEATFIELD			51
54		LODOVICO, LOUIS			6:17.0		53
55		HAGELIN, AYDEN			6:17.6		54
	1000	HAGELIN, AIDLIN			0.1/.0	17.30.4/	24

12/27/22, 3:09 PM https://mail-attachment.googleusercontent.com/attachment/u/0/?ui=2&ik=7515113bc1&attid=0.10&permmsgid=msg-f:174859206...

-/	21,22,	0.001		ont.g	joogleusereentent.eent/attaenthent/c		e le l'ibbe l'addia	0.1
	56	#699	LILLEY, HUNTER	11	LOCKPORT	6:18.3	19:32.53	55
	57	#550	GEORGE, ZACH	11	FRONTIER	6:19.1	19:35.02	56
	58	#637	SMERALDO, JACOB	12	JAMESTOWN	6:19.9	19:37.69	57
	59	#791	THOMAS, CAMERON	12	NIAGARA-WHEATFIELD	6:21.6	19:42.98	
	60	#994	FANARA, AIZEN	10	WILLIAMSVILLE NORTH	6:22.6	19:45.90	58
	61	#612	MOHAMMED, ABDIKARI	12	HUTCHINSON C	6:23.5	19:48.60	
	62	#549	FORTH, ALEC	10	FRONTIER	6:23.5	19:48.87	59
	63	#773	RICK, ADAM	9	NIAGARA FALLS	6:23.8	19:49.62	60
	64		FREEMAN, SHAW	10	KENMORE WEST	6:25.3	19:54.21	61
	65	#679	GULLO, MATT		LANCASTER	6:26.0	19:56.62	62
	66	#824	HOMER, KARSTEN	9	ORCHARD PARK	6:26.4	19:57.71	
	67	#768	COOK, NOAH	12	NIAGARA FALLS	6:26.6	19:58.45	63
	68		BARDEN, CHASE	12	KENMORE WEST	6:28.1	20:02.94	64
	69	#411	DORIGO, JASON	9	CLARENCE	6:28.7	20:04.84	
	70		VITORINO, ETHAN	11	WILLIAMSVILLE NORTH	6:30.0	20:08.97	65
	71	#698	FRANK, ZACHARY	10	LOCKPORT	6:30.5	20:10.46	66
	72	#661	ENGEL, DOMINIK	10	KENMORE WEST	6:30.5	20:10.56	67
	73		GREGOIRE, MICHAEL	9	WILLIAMSVILLE NORTH	6:32.6	20:16.95	68
	74		FURMINGER, TREVOR	10	LANCASTER	6:33.1	20:18.50	69
	75	#954	KOLEK, TIMOTHY	12	WEST SENECA WEST	6:33.7	20:20.46	70
	76	#928	STEPHAN, AIDEN	12	TAPESTRY CHARTER	6:34.3	20:22.26	71
	77		JACHLEWSKI, JACOB	9	WEST SENECA WEST	6:36.0	20:27.42	72
	78	#635	HIMES, JULIAN	10	JAMESTOWN	6:38.6	20:35.67	
	79	#607	AWOT, ISRAEL	12	HUTCHINSON C	6:43.7	20:51.26	
	80	#769	GARRISON, SEAN	12	NIAGARA FALLS	6:45.4	20:56.75	73
	81	#927	KUTNYAK, RAVI	10	TAPESTRY CHARTER	6:46.7	21:00.62	74
	82		TYREE, CAIDEN	9	KENMORE WEST	6:47.8	21:04.20	
	83		LEWANDOWSKI, JON	9	WEST SENECA WEST	6:51.3	21:15.03	75
	84	#772	PHILLIPS, JARETT	9	NIAGARA FALLS	6:54.0	21:23.42	
	85	#996	GRICE, JOSH	10	WILLIAMSVILLE NORTH	6:56.7	21:31.62	76
	86	#925	BANDOMO BOSCH, YUS	9	TAPESTRY CHARTER	6:59.7	21:40.91	77
	87	#992	BLOCHER, DAVID	11	WILLIAMSVILLE NORTH	7:00.2	21:42.52	78
	88	#929	VASILE, DONOVAN	10	TAPESTRY CHARTER	7:06.2	22:01.17	79
	89	#951	CARROLL, NICHOLAS	10	WEST SENECA WEST	7:09.3	22:10.78	
	90	#930	VASILE, VINCENT	10	TAPESTRY CHARTER	7:14.8	22:27.71	80
	91	#926	HAZELTON, HARPER	9	TAPESTRY CHARTER	7:15.4	22:29.55	81
	92	#997	ROMITO, NATHAN	10	WILLIAMSVILLE NORTH	7:15.8	22:30.98	
	93	#611	MARTINEZ, JACOREY	12	HUTCHINSON C	7:42.1	23:52.54	

pres

====:	==================	==============	=======	=====	=====:	=====	=====	=====	=====:	=====:	=====	====
Rank	Team		Total	1	2	3	4	5	*6	*7	*8	*9
====:		=======================================	=======	=====	=====	=====	=====	=====	=====	=====	=====	====
1	ORCHARD PARK		41	1	6	8	9	17	24	29		
	Total Time:	1:25:26.55										
	Average:	17:05.31										
2	CLARENCE		50	3	5	11	13	18	20	26		
	Total Time:	1:25:53.80										
	Average:	17:10.76										
3	JAMESTOWN		114	14	15	21	22	42	54	57		
	Total Time:	1:29:56.51										
	Average:	17:59.31										
4	WEST SENECA W	IEST	139	10	12	19	28	70	72	75		
	Total Time:	1:31:19.55										
	Average:	18:15.91										
5	LANCASTER		159	4	23	38	44	50	62	69		
	Total Time:	1:31:58.33										
	Average:	18:23.67										
6	KENMORE WEST		160	7	27	30	35	61	64	67		
	Total Time:	1:32:48.69										
	Average:	18:33.74										
7	LOCKPORT		185	25	31	39	41	49	55	66		
	Total Time:	1:33:55.19										
	Average:	18:47.04										
8	NIAGARA-WHEAT	FIELD	190	32	36	37	40	45	51	52		

https://mail-attachment.googleusercontent.com/attachment/u/0/?ui=2&ik=7515113bc1&attid=0.10&permmsgid=msg-f:1748592066353006097&th=184... 2/3

12/27/22, 3:09 PM https://mail-attachmen	t.googleu	serconte	ent.com	/attachm	nent/u/0	/?ui=2&	ik=7515	i113bc1&attid=0.10&permmsgid=msg-f:174859206
Total Time: 1:34:07.57 Average: 18:49.52								
9 FRONTIER	198	2	34	47	56	59		
Total Time: 1:33:29.26								
Average: 18:41.86								
10 NIAGARA FALLS	220	16	43	48	53	60	63	73
Total Time: 1:35:05.88								
Average: 19:01.18								
11 WILLIAMSVILLE NORTH	270	33	46	58	65	68	76	78
Total Time: 1:37:54.36								
Average: 19:34.88								
12 TAPESTRY CHARTER	381	71	74	77	79	80	81	
Total Time: 1:47:32.67								
Average: 21:30.54								

12/27/22, 3:08 PM https://mail-attachment.googleusercontent.com/attachment/u/0/?ui=2&ik=7515113bc1&attid=0.2&permmsgid=msg-f:1748592066...

East Aurora High School

55

#766 RODRIGUEZ-PEDRAZA, 10 NIAGARA FALLS

HY-TEK's Meet Manager Section VI State Qualifier XC Championship - 11/4/2022 ALDEN HIGH SCHOOL Last Completed Event

	Name			School	Avg Mile		
1	#542	BOGDAN, LILLIE	10	FRONTIER	5:45.0		
2	#779	GATTO, MIRANDA	12	NIAGARA-WHEATFIELD	5:57.8	18:29.15	2
3	#810	BARLETTE, NOEL	11	ORCHARD PARK	6:00.2	18:36.59	
				ORCHARD PARK		19:09.45	4
5	#984	AMERLINCK, BRIER		WILLIAMSVILLE NORTH		19:22.22	5
6	#544	FISHER, CHLOE	12	FRONTIER	6:23.0	19:47.30	6
7	#817	WIERER, HANNAH	12	ORCHARD PARK	6:31.1	20:12.29	7
					6:37.5	20:32.22	8
9		WOLFLEY, LILY		CLARENCE	6:39.8	20:39.41	9
10		PODGORSKI, BROOKE		CLARENCE	6:40.0		
11		-		CLARENCE	6:42.1		
12		SERVIS, MIA		CLARENCE			
13				WILLIAMSVILLE NORTH			13
14		ROWE, MAKAYLA		FRONTIER	6:49.0		14
15		BUCK, ISABELLA			6:51.5		
16		LAWRENCE, KASIA			6:53.5		16
17		BRADY, TEAGHAN		NIAGARA-WHEATFIELD	6:54.7		
18		CZEKANSKI, ANNABEL		ORCHARD PARK	6:54.8		
19		AMERLINCK, KELSEY		WILLIAMSVILLE NORTH NIAGARA-WHEATFIELD			19
20							
21 22		NUSMUSKI, GRACE	10		6:56.1 6:56.2		21
23		WIERER, ALICE	10	NIAGARA-WHEATFIELD ORCHARD PARK	6:56.7		22
23 24		MCMAHON, PAIGE	11	WEST SENECA WEST	7:00.5	21:43.34	23 24
24 25		WOLFLEY, EVA	10	WEST SENECA WEST CLARENCE	7:00.3	21:45.54	24
26		SNOWBERGER, AMANDA		NIAGARA-WHEATFIELD	7:01.8	21:51.75	26
27		JOHNSON, CAROLINE		CLARENCE	7:03.9		20
28		GEIBEL, HAYDEN		NIAGARA-WHEATFIELD	7:08.8		28
29		DORAN, KENNEDY		LOCKPORT	7:10.3		20
30		WISNOSKI, ISABELLE			7:10.8		
31				LANCASTER	7:11.4	22:17.33	29
32		ZACK, CARLY ROE, KENDAL	12	WEST SENECA WEST	7:14.3		
33	#767	WAGNER, ELIZABETH	11	NIAGARA FALLS	7:19.3		
34	#782	RAGIOW-DEFRANCO.	= 12	NIAGARA-WHEATFIELD			
35				LANCASTER	7:19.8		33
36		SANELLI, ALEXIS		ORCHARD PARK	7:20.5	22:45.43	34
37		BEUTLER, ISABELLA		FRONTIER	7:23.3	22:54.14	35
38		KNIGHT, GABRIELLA	9	JAMESTOWN	7:23.7	22:55.20	36
39		SHAH, SOHA		WILLIAMSVILLE NORTH	7:25.7	23:01.42	37
10		BROWN, GABY	12	WILLIAMSVILLE NORTH	7:27.1	23:06.01	38
41	#656	BRACH, CHARLOTTE	10	KENMORE WEST	7:27.3	23:06.65	39
12		LAWSON, RACHEL	10	LANCASTER	7:27.4	23:06.85	40
43	#814	PERRYMAN, ELLA	10	ORCHARD PARK	7:28.1	23:09.07	41
14	#924	HAZELTON, AYNSLEY	11	TAPESTRY CHARTER	7:32.4	23:22.45	
45	#812	MESSORE, SAMANTHA	8	ORCHARD PARK	7:32.6	23:22.81	
16	#697	SCHULZ, LILY	12	LOCKPORT	7:32.8	23:23.51	
47		MARIANI, MARA	12	WEST SENECA WEST	7:33.6	23:26.02	42
18	#673	PALUMBO, EMMA	11	LANCASTER	7:34.1	23:27.67	43
19		BAGINSKI, KATHERIN	19	FRONTIER	7:35.1	23:30.84	44
50		MALIK, YASMIN		WILLIAMSVILLE NORTH	7:37.2	23:37.19	45
51		LONG, CASSIE		KENMORE WEST	7:41.2	23:49.55	46
52		MAY, CHRISTINE		NIAGARA-WHEATFIELD	7:43.6	23:56.92	
53		COWÁRT, AMAYAH		NIAGARA FALLS	7:43.9	23:58.04	47
54		HILL, D'RAJENEA			7:44.4	23:59.63	48
	11766	DODDTCUEZ DEDDAZA	10		7.47 5	24.00 00	40

7:47.5

24:09.00

49

2/27/22	, 3:08 P	M https://mail-attachm	ent.	googleuse	rconter	nt.com/	attachn	nent/u/C	)/?ui=2&i	ik=751	5113bc	1&attic	l=0.2&per	rmmsgid=msg-'
56	#987	CAVANAGH, LEAH	11	WILLIA	MSVI	LLE N	IORTH	-	7:51.1	. 24	4:20.	21	50	
57	#545	KUWIK, LUCY	9	FRONTI	ER			7	7:53.0	2	4:26.	24	51	
58	#944	DONOHUE, GRACE	10	WEST S	ENEC	A WES	т	-	7:55.8	2	4:34.	89	52	
59	#602	HARRIS, OLIVIA	10	HUTCHI	NSON	С		-	7:56.8	2	4:37.	93	53	
60	#923	CUDMORE, AMARIS	12	TAPEST	RY C	HARTE	R	-	7:56.8	2	4:38.	04		
61	#655	BOEHMER, SHONA	11	KENMOR	E WE	ST		7	7:57.4	- 24	4:39.	97	54	
62	#695	MONROE, AUBREY	11	LOCKPC	RT			-	7:57.8	2	4:41.	11		
63	#626	HAMILTON, NOLAH	10	JAMEST	OWN			-	7:59.0	2	4:44.	69	55	
64	#762	BIERY, ABIGAIL	11	NIAGAR	A FA	LLS		8	3:02.7	2	4:56.	17	56	
65	#625	CROSSLEY, MYAH	10	JAMEST	OWN			8	3:04.7	2	5:02.	54	57	
66	#668	DRAYER, JULIA	12	LANCAS	TER			8	3:07.7	2	5:11.	65		
67	#659	MANG, AUDREY	11	KENMOR	E WE	ST		8	8:12.0	2	5:24.	94	58	
68	#764	HEMPHILL, ETHE	12	NIAGAR	A FA	LLS		8	8:24.8	2	6:04.	75	59	
69	#991	SNYDER, LAURA	10	WILLIA	MSVI	LLE N	IORTH	8	8:25.9	2	6:08.	20		
70	#946	KELLEHER, ABIGAIL	12	WEST S	ENEC	A WES	т	8	8:27.6	2	6:13.	40	60	
71	#945	HAMILTON, LILIANA	12	WEST S	ENEC	A WES	т	8	3:35.2	2	6:36.	99	61	
72	#657	KIEL, NORA	11	KENMOR	E WE	ST		8	3:35.7	2	6:38.	57	62	
73	#696	O'DELL, KATIE	8	LOCKPC	RT			8	8:36.6	2	6:41.	29		
74	#630	LUTGEN, HANNAH	12	JAMEST	OWN			8	8:51.8	2	7:28.	61	63	
75	#603	MCGUIRE, JORDAN	12	HUTCHI	NSON	С		9	9:13.8	2	8:36.	72	64	
76	#629	LANG, AUDISTY	10	JAMEST	OWN			9	9:26.0	2	9:14.	54	65	
77	#601	GENERAL, KYLA	11	HUTCHI	NSON	С		<u>c</u>	9:39.1	2	9:55.	06	66	
78	#605	SIDDIQUI, LINA	12	HUTCHI	NSON	С		12	2:10.5	3	7:44.	38	67	
79		BISWA, PRAMITA	12	HUTCHI	NSON	С		12	2:35.6	3	9:02.	37	68	
80	#604	PAW, EH THA GAY	11	HUTCHI	NSON	С		12	2:38.6	3	9:11.	51	69	
81	#606	SOE, MAH NER	12	HUTCHI	NSON	С		13	3:04.5	4	0:31.	79	70	
					Sco									
	Team			======= otal	1	===== 2	3	4	===== 5	*6	===== *7	*8	===== *9	
			===									====		
T		ARD PARK al Time: 1:40:55.76		55	3	4	7	18	23	34	41			
n	CLARI	Average: 20:11.16		57	9	10	11	12	15	25	27			
	CLARI			57	2	10	ТT	12	12	23	27			

TOCAL TIME. I.	40.00.70								
Average:	20:11.16								
CLARENCE		57	9	10	11	12	15	25	27
Total Time: 1:	44:15.75								
Average:	20:51.15								
NIAGARA-WHEATFIE	LD	87	2	17	20	22	26	28	32
Total Time: 1:	44:43.75								
0	20:56.75								
		100	1	6	14	35	44	51	
Total Time: 1:	45:09.52								
0	21:01.91								
		107	8	16	21	29	33	40	43
0									
		112	5	13	19	37	38	45	50
0									
		208	24	30	42	52	60	61	
- 0-	23:40.78								
		231	31	47	48	49	56	59	
0	23:56.93								
		259	39	46	54	58	62		
0	24:43.94								
		276	36	55	57	63	65		
0				~ •	~ ~		~~	~~	
	-	318	53	64	66	6/	68	69	70
Average:	31:29.30								
	Average: CLARENCE Total Time: 1: Average: NIAGARA-WHEATFIE Total Time: 1: Average: FRONTIER Total Time: 1: Average: UANCASTER Total Time: 1: Average: WILLIAMSVILLE NO Total Time: 1: Average: WEST SENECA WEST Total Time: 1: Average: NIAGARA FALLS Total Time: 1: Average: NIAGARA FALLS Total Time: 1: Average: SAMESTOWN Total Time: 2: Average: JAMESTOWN Total Time: 2: Average: HUTCHINSON CENTR	Average: 20:11.16 CLARENCE Total Time: 1:44:15.75 Average: 20:51.15 NIAGARA-WHEATFIELD Total Time: 1:44:43.75 Average: 20:56.75 FRONTIER Total Time: 1:45:09.52 Average: 21:01.91 LANCASTER Total Time: 1:48:24.50 Average: 21:40.90 WILLIAMSVILLE NORTH Total Time: 1:48:03.01 Average: 21:36.61 WEST SENECA WEST Total Time: 1:58:23.89 Average: 23:40.78 NIAGARA FALLS Total Time: 1:59:44.64 Average: 23:56.93 KENMORE WEST Total Time: 2:03:39.68 Average: 25:53.12 HUTCHINSON CENTRAL TECHNI Total Time: 2:39:56.46	Average:       20:11.16         CLARENCE       57         Total Time:       1:44:15.75         Average:       20:51.15         NIAGARA-WHEATFIELD       87         Total Time:       1:44:43.75         Average:       20:56.75         FRONTIER       100         Total Time:       1:45:09.52         Average:       21:01.91         LANCASTER       107         Total Time:       1:48:24.50         Average:       21:40.90         WILLIAMSVILLE NORTH       112         Total Time:       1:48:03.01         Average:       21:36.61         WEST SENECA WEST       208         Total Time:       1:58:23.89         Average:       23:40.78         NIAGARA FALLS       231         Total Time:       1:59:44.64         Average:       23:56.93         KENMORE WEST       259         Total Time:       2:03:39.68         Average:       2:4:43.94         JAMESTOWN       276         Total Time:       2:09:25.58         Average:       2:553.12         HUTCHINSON CENTRAL TECHNI       318         Total Time:	Average:       20:11.16         CLARENCE       57       9         Total Time:       1:44:15.75       4         Average:       20:51.15       87       2         NIAGARA-WHEATFIELD       87       2         Total Time:       1:44:43.75       4         Average:       20:56.75       7       7         FRONTIER       100       1         Total Time:       1:45:09.52       4         Average:       21:01.91       4         LANCASTER       107       8         Total Time:       1:48:24.50       4         Average:       21:40.90       4         WILLIAMSVILLE NORTH       112       5         Total Time:       1:48:03.01       4         Average:       21:36.61       4         WEST SENECA WEST       208       24         Total Time:       1:59:44.64       4         Average:       23:56.93       5         KENMORE WEST       259       39         Total Time:       2:09:25.58       4         Average:       2:53.12       5         HUTCHINSON CENTRAL TECHNI       318       53         Total Time:	Average:       20:11.16         CLARENCE       57       9       10         Total Time:       1:44:15.75       4       4       5       7       9       10         Total Time:       1:44:15.75       4       4       7       17       7         Total Time:       1:44:43.75       87       2       17         Average:       20:56.75       7       7         FRONTIER       100       1       6         Total Time:       1:45:09.52       7       8       16         Average:       21:01.91       7       8       16         LANCASTER       107       8       16         Total Time:       1:48:24.50       7       13         Average:       21:40.90       7       13         WILLIAMSVILLE NORTH       112       5       13         Total Time:       1:48:03.01       7       7       13         Average:       21:36.61       7       7       14         WEST SENECA WEST       208       24       30       30         Total Time:       1:59:44.64       7       7       7         Average:       23:56.93       7	Average:       20:11.16         CLARENCE       57       9       10       11         Total Time:       1:44:15.75	Average:       20:11.16         CLARENCE       57       9       10       11       12         Total Time:       1:44:15.75       Average:       20:51.15       Average:       20:51.15         NIAGARA-WHEATFIELD       87       2       17       20       22         Total Time:       1:44:43.75       Average:       20:56.75       FRONTIER       100       1       6       14       35         Total Time:       1:45:09.52       Average:       21:01.91       Average:       21       29         LANCASTER       107       8       16       21       29         Total Time:       1:48:24.50       Average:       21:40.90       VILLIAMSVILLE NORTH       112       5       13       19       37         Total Time:       1:48:03.01       Average:       21:36.61       VEST       208       24       30       42       52         Total Time:       1:58:23.89       Average:       23:1       31       47       48       49         Total Time:       1:59:44.64       Average:       259       39       46       54       58         Total Time:       2:09:39.68       Average:       24:39.4       54	Average:       20:11.16         CLARENCE       57       9       10       11       12       15         Total Time:       1:44:15.75       Average:       20:51.15       NIAGARA-WHEATFIELD       87       2       17       20       22       26         Total Time:       1:44:43.75       Average:       20:56.75       7       7       20       22       26         Total Time:       1:44:43.75       Average:       20:56.75       7       7       44       35       44         Total Time:       1:45:09.52       Average:       21:01.91       7       8       16       21       29       33         Total Time:       1:48:24.50       Average:       21:40.90       7       8       16       21       29       33         Total Time:       1:48:03.01       Average:       21:36.61       7       8       7       7       8         WEST SENECA WEST       208       24       30       42       52       60         Total Time:       1:58:23.89       7       7       8       62       7       64       54       58       62         Total Time:       1:59:44.64       7       7 <td>Average:       20:11.16         CLARENCE       57       9       10       11       12       15       25         Total Time:       1:44:15.75       Average:       20:51.15       NIAGARA-WHEATFIELD       87       2       17       20       22       26       28         Total Time:       1:44:43.75       Average:       20:56.75       -</td>	Average:       20:11.16         CLARENCE       57       9       10       11       12       15       25         Total Time:       1:44:15.75       Average:       20:51.15       NIAGARA-WHEATFIELD       87       2       17       20       22       26       28         Total Time:       1:44:43.75       Average:       20:56.75       -

12/27/22, 3:11 PM https://mail-attachment.googleusercontent.com/attachment/u/0/?ui=2&ik=7515113bc1&attid=0.7&permmsgid=msg-f:1748592066...

1

2

3

4

5

6

7

8

9

10

11

12

13

14

15

16

17

18

19

20

21

22

23

24

25

26

27

28

29

30

31

32

33

34

35

36

37

38

39

40

41

42

43

44

45

46

47

48

49

50

21:50.47

21:58.25

21:59.58

22:00.26

22:03.25

22:21.96

22:27.25

22:29.54

47

48

49

50

51

52

53

54

#597 YOUNG, EVAN

#918 HAEN, ARMAND

#901 FULL, ETHAN

#583 WATKINS, LUKE

#795 ALRICHE, ROMEON

#576 FRANCO, NOAH

#649 CIANCHETTI, GEORGE

#577 HAWKINS, DANIEL

East Aurora High School HY-TEK's Meet Manager Section VI State Qualifier XC Championship - 11/4/2022 ALDEN HIGH SCHOOL Last Completed Event

Event 706 Men 3.1 Mile Run CC CLASS B BOYS Year School Avg Mile Name Finals Points CLASS B1 Results 3.1Mile Mile Run #906 SPATORICO, PEYTON 12 STARPOINT 5:33.4 17:13.33 1 12 KENMORE EAST #652 MORRIS, SIDNEY
#979 FRANCE, MAREK
#900 FARRELL, GAVIN
#366 OLSEN, OWEN
#982 KRAMER, JOSEPH 2 5:34.3 17:16.21 3 12 WILLIAMSVILLE EAST 5:40.3 17:34.75 4 11 STARPOINT 5:41.5 17:38.67 5 9 AMHERST 5:42.2 17:40.59 12 WILLIAMSVILLE EAST 6 5:44.0 17:46.26 7 #593 MIHALLOFSKI, KRIST 11 HAMBURG 5:47.5 17:57.07 #976 COSTELLO, DANIEL 8 11 WILLIAMSVILLE EAST 5:47.9 17:58.27 9 #361 BALFE, SEBASTIAN 12 AMHERST 5:50.7 18:06.91 10 #902 LUKASIK, TIMOTHY **10 STARPOINT** 5:52.9 18:13.99 #904 PAYNE, FRANKLIN 5:53.5 11 10 STARPOINT 18:15.81 #592 KOCH, NICHOLAS 11 HAMBURG 5:55.3 18:21.24 12 13 #1312 RIZZO, MATTHEW 12 WILLIAMSVILLE SOUTH 5:55.3 18:21.36 #594 NEUDECK, JOHN 11 HAMBURG 14 5:58.5 18:31.26 #903 OLSON, BENJAMIN 15 10 STARPOINT 5:59.6 18:34.49 #917 GROVER, ZEPHRYM 11 SWEET HOME 16 6:01.2 18:39.52 17 #596 WHITTEMORE, ALAN 10 HAMBURG 6:01.9 18:41.64 18 #796 BOZEK, EVAN 10 NORTH TONAWANDA 6:01.9 18:41.85 19 #905 PREISCH, AIDAN 11 STARPOINT 6:04.0 18:48.23 20 #367 SENEY, ALEXANDER 12 AMHERST 6:04.9 18:51.17 12 HAMBUKG 12 GRAND ISLAND 21 #598 ZIELINSKI, ANDREW 6:06.9 18:57.28 22 #579 MAY, SAM 6:10.9 19:09.71 23 #899 ARMITAGE, NOLAN 24 #591 COOK, SULLIVAN 25 #1305 BECK, LUCAS 26 #798 BURNS, JAYDEN 6:11.3 19:11.06 10 HAMBURG 6:11.6 19:11.73 12 WILLIAMSVILLE SOUTH 10 NORTH TONAWANDA 6:19.5 19:36.26 6:21.4 19:42.24 11 WILLIAMSVILLE SOUTH 27 #1309 KUDRYTSKI, SASHA 6:23.5 19:48.67 28 #653 REINHART, DANIEL 12 KENMORE EAST 6:24.8 19:52.77 29 #983 WANG, MAXIMILIAN 9 WILLIAMSVILLE EAST 6:25.2 19:54.13 #980 GARTLAND, MATTHEW 12 WILLIAMSVILLE EAST 30 #980 GARTLAND, MATTHEW
31 #368 TILLOU, ADAM
32 #362 BROMBOS, KYLE
33 #595 TOBIN, BRADLEY
34 #981 KRAMER, ANTHONY
35 #916 COLLINS, ELIJAH
36 #915 COGDEN, EMANUEL
37 #977 ENIS, OZZY
38 #978 FAUST, JACOB
39 #1308 GAWEL, COLLIN
40 #582 TOWER, JACKSON
41 #365 KLEE, NATHAN
42 #654 WOJNOWSKI, BEN
43 #650 DABNEY, BRENDON
44 #363 FREELAND, MATTHEW 30 6:27.2 20:00.17 12 AMHERST 6:27.4 20:00.80 12 AMHERST 6:28.0 20:02.82 12 HAMBURG 6:28.9 20:05.48 10 WILLIAMSVILLE EAST 6:29.5 20:07.22 12 SWEET HOME 6:30.7 20:11.14 **10 SWEET HOME** 6:31.0 20:11.94 10 WILLIAMSVILLE EAST 6:32.6 20:16.82 12 WILLIAMSVILLE EAST 6:32.9 20:18.02 11 WILLIAMSVILLE SOUTH 6:36.9 20:30.41 7 GRAND ISLAND 6:37.3 20:31.58 12 AMHERST 6:45.2 20:56.02 9 KENMORE EAST 6:45.9 20:58.07 9 KENMORE EAST 6:51.1 21:14.17 44 #363 FREELAND, MATTHEW 12 AMHERST 6:53.5 21:21.77 45 #648 CHAPMAN, EVAN 11 KENMORE EAST 6:55.4 21:27.75 46 #364 KERRISON, JAMES 12 AMHERST 7:01.2 21:45.50

10 HAMBURG

11 SWEET HOME

10 STARPOINT

9 KENMORE EAST

12 GRAND ISLAND

9 GRAND ISLAND

10 GRAND ISLAND

11 NORTH TONAWANDA

7:02.8

7:05.3

7:05.7

7:05.9

7:06.9

7:12.9

7:14.6

7:15.4

12/27/22, 3:11 PM https://mail-attachn	nent.g	oogleusercontent.com/attachmer	nt/u/0/?ui=2&ik=	7515113bc1&att	id=0.7&permmsgid=msg-f:1748592066…
55 #797 BUKOSKEY, GAVIN 56 #799 PIORKOWSKI, ISAAC 57 #922 VEGA, CARDEN 58 #1307 FOURTNER, CHARLIE 59 #580 MEINHOLD, ROBERT	9	NORTH TONAWANDA	7:19.8	22:43.15	51
56 #799 PIORKOWSKI, ISAAC	9	NORTH TONAWANDA	7:20.7		52
57 #922 VEGA, CARDEN	9	SWEET HOME	7:23.9		53
58 #1307 FOURTNER, CHARLIE	11	WILLIAMSVILLE SOUTH	7:39.6		54
59 #580 MEINHOLD, ROBERT	10	GRAND ISLAND	7:42.0		55
60 #919 MARTIN, ÁLEX	9	SWEET HOME	7:47.5		56
61 #578 KRAWCZYK, CHRISTIA					57
62 #921 PETERMANN, LUCAS				24:20.46	58
63 #1310 LI, TIGER	11	WILLIAMSVILLE SOUTH	7:56.1	24:35.78	59
64 #651 DOYLE, LIAM	9	KENMORE EAST	8:02.5	24:55.70	60
65 #1306 DIMOPOULOS, GEORGE	12	WILLIAMSVILLE SOUTH	8:16.9	25:40.38	61
64 #651 DOYLE, LIAM 65 #1306 DIMOPOULOS, GEORGE 66 #581 PYC, COOPER	9	GRAND ISLAND	8:56.6	27:43.30	
CLASS B2 Results 3.1Mile Mile					
1 #400 PETERSON, HENRY				17:06.13	1
2 #1344 BECKER, BLAYZE 3 #399 HATTON, FELIX		LAKE SHORE	5:48.6	18:00.63	2
3 #399 HATTON, FELIX	10	CITY HONORS SCHOOL	5:50.4	18:06.11	3
4 #619 BOVE, BRENDEN	12	IROQUOIS	6:02.4	18:43.40	4
5 #461 SANTIGO, WILLJARIE			6:06.3	18:55.40	5
			6:09.0	19:03.92	6
7 #688 JOHNSON, KADEN	12	LEWISTON-PORTER	6:09.7	19:06.10	7
8 #687 CLARK, LEO	10	LEWISTON-PORTER	6:12.4	19:14.35	8
9 #1353 HARDING, AUSTIN 10 #459 LAWRIE, LUCAS		SOUTH PARK	6:12.7	19:15.11	
10 #459 LAWRIE, LUCAS	11	DUNKIRK	6:12.7	19:15.25	9
11 #620 CANTIE, PARKER	11	IROQUOIS	6:16.4	19:26.82	10
12 #690 PACILLO, DOMINIC	10	LEWISTON-PORTER	6:19.9		11
<pre>13 #624 WYZYKOWSKI, SETH 14 #686 BROWN, BEN 15 #693 TAMUL, BRANDON 16 #831 KOLASNY, CHARLES 17 #622 KUEHNER, LUCAS 18 #1347 JONES, KAIVAN</pre>	12	IROQUOIS	6:22.5		12
14 #686 BROWN, BEN	10	LEWISTON-PORTER	6:24.8	19:52.62	13
15 #693 TAMUL, BRANDON	9	LEWISTON-PORTER	6:25.0		14
16 #831 KOLASNY, CHARLES	10	PIONEER	6:25.6	19:55.23	15
17 #622 KUEHNER, LUCAS	10	IROQUOIS	6:31.4	20:13.27	16
18 #1347 JONES, KAIVAN		LAKE SHORE	6:34.2	20:21.75	17
18 #1347 JONES, KAIVAN 19 #395 BOHLEN, ETIENNE 20 #833 SONNER, TIMOTHY 21 #398 GLYNN, CASEY 22 #832 PEIRICK, WESTON 23 #1346 HENRY, KOLE	10	CITY HONORS SCHOOL	6:36.2	20:28.14	18
20 #833 SONNER, TIMOTHY	11	PIONEER	6:36.9		19
21 #398 GLYNN, CASEY	11	CITY HONORS SCHOOL	6:37.1		20
22 #832 PEIRICK, WESTON	/	PIONEER	6:37.3		21
23 #1346 HENRY, KULE	4.2	LAKE SHURE	6:37.5		22
24 #401 VARNEY, OLIVER			6:37.6	20:32.33	23
25 #464 ZENTZ, ZACHARY		DUNKIRK	6:38.4	20:34.93	24
26 #732 SCHMIDT, JACOB		MARYVALE	6:38.6	20:35.68	25
27 #733 SCHWARTZ, CHRISTIA			6:43.4	20:50.38	26
28 #462 THOMAS, JOHNEE		DUNKIRK	6:44.5	20:53.73	27
29 #691 SCHMITT, RILEY 30 #621 FREDERICKS, MATT		LEWISTON-PORTER	6:44.8	20:54.71	28
31 #397 DONLON, ELIJAH		IROQUOIS CITY HONORS SCHOOL	6:45.2	20:56.08	29 30
32 #1350 HERC, CADEN		LAKE SHORE	6:45.5 6:47.5	20:57.01 21:03.27	31
33 #836 WAGNER, JOSH		PIONEER	6:51.3	21:14.83	32
34 #689 NGUYEN, PHILLIP		LEWISTON-PORTER	6:53.6	21:22.08	33
		IROQUOIS	6:55.8	21:22.00	34
36 #396 DELISLE, JULIAN		CITY HONORS SCHOOL	6:56.3	21:30.51	35
37 #692 SEE, PEYTON		LEWISTON-PORTER	7:00.2	21:42.37	55
38 #731 REYNOLDS, AIDEN		MARYVALE	7:02.6	21:49.90	36
39 #371 PIOSCA, DESMOND		APPLIED TECH	7:05.6	21:59.37	50
40 #729 FLICK, GARRETT		MARYVALE	7:20.3	22:44.86	37
41 #1349 GOLEMBIEWSKI, BRAE			7:22.8	22:52.49	38
		LAKE SHORE	7:23.2	22:53.78	39
43 #734 SODA, DYLAN		MARYVALE	7:36.9	23:36.40	40
44 #369 FLOYD, JAMES		APPLIED TECH	7:48.2	24:11.45	-
45 #370 LAWRENCE, MARCELLU			7:54.9	24:32.00	
46 #1351 ZUGGER, CHRISTOPHE		LAKE SHORE	7:58.1	24:42.14	
47 #372 WORTHY, JAMARI		APPLIED TECH	8:01.0	24:50.86	
		PIONEER	8:01.5	24:52.55	41
49 #458 CRUZ, RAFAEL		DUNKIRK	8:01.8	24:53.53	42
50 #463 WOLOSZYN, MATTHEW		DUNKIRK	8:13.6	25:29.94	43
51 #835 VANCURAN, DARIUS			8:43.0	27:01.18	44
		MARYVALE	8:44.1	27:04.50	45
,	-				

 $https://mail-attachment.googleusercontent.com/attachment/u/0/?ui=2\&ik=7515113bc1\&attid=0.7\&permmsgid=msg-f:1748592066353006097\&th=1844\dots 2/3$ 

12/27/22, 3:11 PM https://mail-attachment.googleusercontent.com/attachment/u/0/?ui=2&ik=7515113bc1&attid=0.7&permmsgid=msg-f:1748592066...

53	#728 CRUZ,	FZFKTFI	10 MARYVALE

53	#/28 CRUZ, EZEKIEL	10 MARYVALE
54	#727 CAFFERY, FRANK	8 MARYVALE

8:51.9 27:28.79

8:48.6

27:18.40

46

	-	am Sc								
Rank Team	Total	1	2	3	4	5	*6	*7	*8	*9
CLASS B1 Results 3.1Mile Mile	Run									
1 STARPOINT	41	1	4	10	11	15	19	23		
Total Time: 1:29:56.29										
Average: 17:59.26 2 HAMBURG	71	7	12	14	17	21	24	33		
Total Time: 1:32:28.49	/1	,	12	14	17	21	24	55		
Average: 18:29.70										
3 WILLIAMSVILLE EAST	76	3	6	8	29	30	34	37		
Total Time: 1:33:13.58		-	-	-			•			
Average: 18:38.72										
4 AMHERST	97	5	9	20	31	32	40	43		
Total Time: 1:34:42.29										
Average: 18:56.46										
5 KENMORE EAST	157	2	28	41	42	44	46	60		
Total Time: 1:40:48.97										
Average: 20:09.80										
6 WILLIAMSVILLE SOUTH	157	13	25	27	38	54	59	61		
Total Time: 1:42:01.46										
Average: 20:24.30										
7 SWEET HOME	185	16	35	36	45	53	56	58		
Total Time: 1:43:56.75										
Average: 20:47.35	405	10	26	40	- 4	5.2				
8 NORTH TONAWANDA	195	18	26	48	51	52				
Total Time: 1:46:15.33										
Average: 21:15.07 9 GRAND ISLAND	207	22	20	47	40	го		<b>F7</b>		
Total Time: 1:46:38.34	207	22	39	47	49	50	55	57		
Average: 21:19.67										
CLASS B2 Results 3.1Mile Mile	Run									
1 LEWISTON-PORTER	53	7	8	11	13	14	28	33		
Total Time: 1:37:44.05		,	U		10	<b>1</b> -1	20	55		
Average: 19:32.81										
2 CITY HONORS SCHOOL	65	1	3	18	20	23	30	35		
Total Time: 1:36:43.73			_	_	-	_				
Average: 19:20.75										
3 IROQUOIS	71	4	10	12	16	29	34			
Total Time: 1:39:05.16										
Average: 19:49.04										
4 LAKE SHORE	78	2	6	17	22	31	38	39		
Total Time: 1:39:01.79										
Average: 19:48.36										
5 DUNKIRK	107	5	9	24	27	42	43			
Total Time: 1:44:32.84										
Average: 20:54.57										
6 PIONEER	128	15	19	21	32	41	44			
Total Time: 1:47:04.35										
Average: 21:24.87	101	25	26	26	77	40	4 -	10		
7 MARYVALE	164	25	26	36	37	40	45	46		
Total Time: 1:49:37.22										
Average: 21:55.45										

12/27/22, 3:12 PM https://mail-attachment.googleusercontent.com/attachment/u/0/?ui=2&ik=7515113bc1&attid=0.5&permmsgid=msg-f:1748592066...

East Aurora High School

High School HY-TEK's Meet Manager Section VI State Qualifier XC Championship - 11/4/2022 ALDEN HIGH SCHOOL Last Completed Event

	Name		Year	School	Avg Mile	Finals	Points
1	#400	PETERSON, HENRY	8	CITY HONORS SCHOOL STARPOINT KENMORE EAST WILLIAMSVILLE EAST STARPOINT	5:31.0	17:06.13	1
2	#906	SPATORICO, PEYTON	12	STARPOINT	5:33.4	17:13.33 17:16.21	2
3	#652	MORRIS, SIDNEY	12	KENMORE EAST	5:34.3	17:16.21	3
4	#979	FRANCE, MAREK	12	WILLIAMSVILLE EAST	5:40.3	17:34.75	
5	#900	FARRELL, GAVIN	11	STARPOINT	5:41.5	17:38.67	
6	#366	OLSEN, OWEN	9	AMHERSI	5:42.2	1/:40.59	
7		KRAMER, JOSEPH		WILLIAMSVILLE EAST			
8		MIHALLOFSKI, KRIST	11	HAMBURG	5:47.5		8
9		COSTELLO, DANIEL		WILLIAMSVILLE EAST			9
		BECKER, BLAYZE	10	LAKE SHORE CITY HONORS SCHOOL AMHERST STARPOINT	5:48.6 5:50.4		10
11		HATTON, FELIX BALFE, SEBASTIAN	10	AMUEDST	5:50.4	18:06.11 18:06.91	11 12
12		LUKASIK, TIMOTHY	10		5:50.7		
		PAYNE, FRANKLIN	10	STARPOINT	5:53.5		
15		KOCH, NICHOLAS		HAMBURG	5:55.3		
		RIZZO, MATTHEW		WILLIAMSVILLE SOUTH			16
17	#1912	NEUDECK, JOHN	11	HAMBURG	5:58.5		
	#903	OLSON BENJAMIN	10	STARPOINT	5:59.6		
19	#917	OLSON, BENJAMIN GROVER, ZEPHRYM	11	SWEET HOME	6:01.2		19
20		WHITTEMORE, ALAN		SWEET HOME HAMBURG	6:01.9	18:41.64	
21		BOZEK, EVAN		NORTH TONAWANDA	6:01.9		
22		BOVE, BRENDEN		IROQUOIS	6:02.4		
23		PREISCH, AIDAN		STARPOINT	6:04.0		23
24		SENEY, ALEXANDER	12	AMHERST	6:04.9		24
25		SANTIGO, WILLJARIE	11	DUNKIRK	6:06.3		25
26		ZIELINSKI, ANDREW	12	HAMBURG	6:06.9	18:57.28	26
27	#1345	NICKOLAI, LONDON		LAKE SHORE	6:09.0	19:03.92	
28	#688	JOHNSON, KADEN		LEWISTON-PORTER	6:09.7		
29		MAY, SAM		GRAND ISLAND	6:10.9		
		ARMITAGE, NOLAN	11	STARPOINT	6:11.3	19:11.06	
		COOK, SULLIVAN		HAMBURG	6:11.6		
32	#687	CLARK, LEO	10	LEWISTON-PORTER	6:12.4		32
33	#1353	HARDING, AUSTIN		SOUTH PARK	6:12.7	19:15.11	
34	#459	LAWRIE, LUCAS CANTIE, PARKER BECK, LUCAS	11	DUNKIRK	6:12.7	19:15.25	
35	#620	CANTIE, PARKER	11	IROQUOIS	6:16.4	19:26.82	
				WILLIAMSVILLE SOUTH	6:19.5		35
		PACILLO, DOMINIC		LEWISTON-PORTER		19:37.50	
		BURNS, JAYDEN	10	NORTH TONAWANDA	6:21.4		37
		WYZYKOWSKI, SETH			6:22.5		
40 41		KUDRYTSKI, SASHA BROWN, BEN		WILLIAMSVILLE SOUTH LEWISTON-PORTER	6:24.8		39 40
41		REINHART, DANIEL		KENMORE EAST	6:24.8		40 41
43		TAMUL, BRANDON		LEWISTON-PORTER	6:25.0		41
44		WANG, MAXIMILIAN	9	WILLIAMSVILLE EAST	6:25.2		42
45		KOLASNY, CHARLES	10	PIONEER	6:25.6		44
46		GARTLAND, MATTHEW		WILLIAMSVILLE EAST			45
47		TILLOU, ADAM		AMHERST	6:27.4		46
48		BROMBOS, KYLE		AMHERST	6:28.0		47
49				HAMBURG	6:28.9		48
50	#981	TOBIN, BRADLEY KRAMER, ANTHONY COLLINS, ELIJAH	10	WILLIAMSVILLE EAST			49
51	#916	COLLINS, ELIJAH	12	SWEET HOME	6:30.7		
52	#915	COGDEN, EMANUEL	10	SWEET HOME	6:31.0		
	#622	KUEHNER, LUCAS	10	IROQUOIS	6:31.4		
53							-
53 54	#977	ENIS, OZZY FAUST, JACOB	10	WILLIAMSVILLE EAST WILLIAMSVILLE EAST	6:32.6		53

12/27/22, 3:12 PM https://mail-attachment.googleusercontent.com/attachment/u/0/?ui=2&ik=7515113bc1&attid=0.5&permmsgid=msg-f:1748592066... 56 #1347 JONES, KAIVAN LAKE SHORE 6:34.2 20:21.75 54 #395 BOHLEN, ETIENNE 10 CITY HONORS SCHOOL 57 20:28.14 55 6:36.2 #833 SONNER, TIMOTHY 58 6:36.9 20:30.30 56 59 #1308 GAWEL, COLLIN 11 WILLIAMSVILLE SOUTH 11 WILLIAMSVILLE SOUTH 11 CITY HONORS SCHOOL 20:30.41 57 6:36.9 60 #398 GLYNN, CASEY 6:37.1 20:31.02 58 #832 PEIRICK, WESTON 6:37.3 59 61 20:31.44 6:37.3 7 GRAND ISLAND 62 #582 TOWER, JACKSON 20:31.58 60 LAKE SHORE 6:37.5 12 CITY HONORS SCHOOL 6:37.6 11 DUNKIRK 6:30.4 63 #1346 HENRY, KOLE 20:32.22 61 64 #401 VARNEY, OLIVER 20:32.33 62 #464 ZENTZ, ZACHARY 65 11 DUNKIRK 6:38.4 20:34.93 63 #732 SCHMIDT, JACOB 66 11 MARYVALE 6:38.6 20:35.68 64 #733 SCHWARTZ, CHRISTIA 12 MARYVALE 67 6:43.4 20:50.38 65 68 #462 THOMAS, JOHNEE 10 DUNKIRK 6:44.5 20:53.73 66 8 LEWISTON-PORTER #691 SCHMITT, RILEY 69 6:44.8 20:54.71 67 70 #365 KLEE, NATHAN 12 AMHERST 6:45.2 20:56.02 68 #621 FREDERICKS, MATT 71 11 IROQUOIS 6:45.2 20:56.08 69 11 CITY HONORS SCHOOL 6:45.5 #397 DONLON, ELIJAH 70 72 20:57.01 9 KENMORE EAST 73 #654 WOJNOWSKI, BEN 71 6:45.9 20:58.07 74 #1350 HERC, CADEN LAKE SHORE 6:47.5 21:03.27 72 6:51.1 6:51.3 9 KENMORE EAST 75 #650 DABNEY, BRENDON 21:14.17 73 #836 WAGNER, JOSH 76 **10 PIONEER** 21:14.83 74 
 10
 LEWISTON-PORTER
 6:53.5

 11
 KENMORE
 EAST
 6:55.4

 9
 IROQUOIS
 6:55.4
 77 #363 FREELAND, MATTHEW 75 21:21.77 #363 FREELAND, MATTHEW #689 NGUYEN, PHILLIP #648 CHAPMAN, EVAN #623 STODOLKA, TYLER #396 DELISLE, JULIAN #692 SEE, PEYTON #364 KERRISON, JAMES #731 REYNOLDS, AIDEN #597 YOUNG, EVAN #918 HAEN, ARMAND #371 PIOSCA, DESMOND #649 CTANCHETTI GEORGE 78 21:22.08 76 79 21:27.75 77 80 78 21:28.81 10 CITY HONORS SCHOOL 10 LEWISTON-PORTER 79 81 6:56.3 21:30.51 82 

 10
 LEWISTON-PORTER
 7:00.2

 12
 AMHERST
 7:01.2

 12
 MARYVALE
 7:02.6

 10
 HAMBURG
 7:02.8

 11
 SWEET HOME
 7:05.3

 12
 APPLIED TECH
 7:05.6

 9
 KENMORE EAST
 7:05.7

 12
 GRAND ISLAND
 7:05.9

 10
 STARPOINT
 7:06.9

 11
 NORTH TONAWANDA
 7:12.9

 9
 GRAND ISLAND
 7:14.6

 10
 GRAND ISLAND
 7:19.8

 12
 MARYVALE
 7:20.3

 9
 NORTH TONAWANDA
 7:20.7

 LAKE SHORE
 7:22.8

 LAKE SHORE
 7:23.2

 7:00.2 21:42.37 83 21:45.50 21:49.90 84 80 85 21:50.47 86 21:58.25 81 87 21:59.37 88 #649 CIANCHETTI, GEORGE 21:59.58 82 89 #577 HAWKINS, DANIEL 22:00.26 83 90 #901 FULL, ETHAN 22:03.25 91 #795 ALRICHE, ROMEON 22:21.96 84 92 #576 FRANCO, NOAH 22:27.25 85 93 #583 WATKINS, LUKE 22:29.54 86 94 #797 BUKOSKEY, GAVIN 22:43.15 87 95 #729 FLICK, GARRETT 22:44.86 88 #799 PIORKOWSKI, ISAAC 96 22:46.13 89 97 #1349 GOLEMBIEWSKI, BRAE 22:52.49 90 98 #1348 HIMMELEIN, ELI LAKE SHORE 7:23.2 22:53.78 91 7:25. 7:36.9 7:36.9 7:36.9 9 SWEET HOME 99 #922 VEGA, CARDEN 22:55.90 92 100 #1352 TROUTMAN, RAMONE SOUTH PARK 23:36.22 101 #734 SODA, DYLAN 9 MARYVALE 23:36.40 93 11 WILLIAMSVILLE SOUTH 7:39.6 10 GRAND TSLAND 7:42.0 102 #1307 FOURTNER, CHARLIE 23:44.76 94 #580 MEINHOLD, ROBERT 10 GRAND ISLAND 7:42.0 95 103 23:52.04 104 #919 MARTIN, ALEX 9 SWEET HOME 7:47.5 24:09.14 96 #369 FLOYD, JAMES 10 APPLIED TECH 7:48.2 105 24:11.45 106 #578 KRAWCZYK, CHRISTIA 10 GRAND ISLAND 7:48.3 97 24:11.53 > SWEET HOME7:51.210 APPLIED TECH7:54.911 WILLIAMSVILLE SOUTH7:56.1LAKE SHORE #921 PETERMANN, LUCAS 107 24:20.46 98 108 #370 LAWRENCE, MARCELLU 24:32.00 109 #1310 LI, TIGER 24:35.78 99 110 #1351 ZUGGER, CHRISTOPHE LAKE SHORE 7:58.1 24:42.14 111 #372 WORTHY, JAMARI 11 APPLIED TECH 8:01.0 24:50.86 112 #834 STAMPONE, THOMAS 7 PIONEER 8:01.5 24:52.55 100 #458 CRUZ, RAFAEL 113 12 DUNKIRK 8:01.8 24:53.53 101 9 KENMORE EAST 114 #651 DOYLE, LIAM 8:02.5 24:55.70 102 #463 WOLOSZYN, MATTHEW 11 DUNKIRK 8:13.6 25:29.94 103 115 116 #1306 DIMOPOULOS, GEORGE 12 WILLIAMSVILLE SOUTH 8:16.9 25:40.38 104 117 #835 VANCURAN, DARIUS 9 PIONEER 8:43.0 27:01.18 105 #730 HOLGATE, NICHOLAS 10 MARYVALE 8:44.1 27:04.50 118 106 10 MARYVALE 119 #728 CRUZ, EZEKIEL 8:48.6 27:18.40 107 #727 CAFFERY, FRANK 8 MARYVALE 8:51.9 27:28.79 120

12/27/22, 3:12 PM

 $https://mail-attachment.googleusercontent.com/attachment/u/0/?ui=2\&ik=7515113bc1\&attid=0.5\&permmsgid=msg-f:1748592066\ldots$ 

121 #581 PYC, COOPER

9 GRAND ISLAND

8:56.6 27:43.30

		ores									
	Team	Total	1	2	3		5	*6	*7	*8	*9
	STARPOINT Total Time: 1:29:56.29	52	2	 5	13	 14	18	23	30		
	Average: 17:59.26										
2	HAMBURG	86	8	15	17	20	26	31	48		
	Total Time: 1:32:28.49										
	Average: 18:29.70										
3	WILLIAMSVILLE EAST	108	4	7	9	43	45	49	53		
	Total Time: 1:33:13.58										
	Average: 18:38.72	125	~	40	24		47	60			
4	AMHERST	135	6	12	24	46	47	68	75		
	Total Time: 1:34:42.29										
-	Average: 18:56.46	170	20	22	26	10	10	67	76		
5	LEWISTON-PORTER Total Time: 1:37:44.05	178	28	32	36	40	42	67	76		
	Average: 19:32.81										
6	CITY HONORS SCHOOL	187	1	11	55	58	62	70	79		
0	Total Time: 1:36:43.73	107	1	11	55	50	02	70	,,		
	Average: 19:20.75										
7	IROQUOIS	215	22	34	38	52	69	78			
	Total Time: 1:39:05.16	-		_		-	-	_			
	Average: 19:49.04										
8	LAKE SHORE	224	10	27	54	61	72	90	91		
	Total Time: 1:39:01.79										
	Average: 19:48.36										
9	WILLIAMSVILLE SOUTH	241	16	35	39	57	94	99	104		
	Total Time: 1:42:01.46										
	Average: 20:24.30										
10	KENMORE EAST	265	3	41	71	73	77	82	102		
	Total Time: 1:40:48.97										
11	Average: 20:09.80	200	25	22	62	~~	101	100			
11	DUNKIRK Total Time: 1:44:32.84	288	25	33	63	66	101	103			
12	Average: 20:54.57 SWEET HOME	293	19	50	51	81	92	96	98		
12	Total Time: 1:43:56.75	295	19	50	71	01	52	50	50		
	Average: 20:47.35										
13	NORTH TONAWANDA	318	21	37	84	87	89				
	Total Time: 1:46:15.33			•							
	Average: 21:15.07										
14	PIONEER	333	44	56	59	74	100	105			
	Total Time: 1:47:04.35										
	Average: 21:24.87										
15	GRAND ISLAND	343	29	60	83	85	86	95	97		
	Total Time: 1:46:38.34										
	Average: 21:19.67										
16	MARYVALE	390	64	65	80	88	93	106	107		
	Total Time: 1:49:37.22										
	Average: 21:55.45										

https://mail-attachment.googleusercontent.com/attachment/u/0/?ui=2&ik=7515113bc1&attid=0.6&permmsgid=msg-f:1748592066... 12/11/22, 3:05 PM

East Aurora High School

HY-TEK's Meet Manager Section VI State Qualifier XC Championship - 11/4/2022

 Jar Brigh St.

 Jar Barten St.

 Jar Barten St.

 Jar Barten St.

 Jarten St.
 Year School Avg Mile Finals Points 19:27.45 1 19:39.19 2 19:39.58 3 20:00.64 4 21:04.48 5 21:30.04 6 21:40.91 7 21:57.06 8 21:59.76 22:24.43 9 22:47.47 10 23:01.14 11 23:10.35 12 23:11.14 23:13.36 23:37.19 13 23:54.44 14 24:05.13 15 24:05.91 16 24:21.36 17 24:26.57 18 24:29.27 19 24:33.65 #303 JANIK, SOPHIA #319 NESBITT, GRACE #519 LUCE, BROOKE #322 SIDARI, GINA 24:48.46 20 8 ALBION 9 FREDONIA HS 11 ALBION 11 ALDEN 9 MEDINA 9 TONAWANDA 10 ALBION 12 AKRON 24:52.28 21 24:54.49 22 27 #322 SIDARI, GINA 8:03.0 24:57.15 23 28 #331 CLIFFORD, REBECCA 8:04.7 25:02.39 24 #735 BAKER-AUSTIN, FALL
#735 BAKER-AUSTIN, FALL
#932 BROWNING, EMILY
9 TONAWANDA
#320 OLLES, MAGGIE
10 ALBION
#301 ESPOSITO, EMMA
12 AKRON
#301 ESPOSITO, EMMA
#878 KUJAWA, ABBY
8 SPRINGVILLE#522 ROBB, KALEY
#1 FREDONIA HS
#318 MOORE, MEGANNE
#1 ALBION
#518 KAISER CALLEN, MOS
9 FREDONIA HS
#935 LASHER, CHLOE
7 TONAWANDA
9 DEDEW 29 #735 BAKER-AUSTIN, FAIT 9 MEDINA 8:06.9 25:09.19 8:09.8 25:18.24 25 30 31 8:15.0 25:34.27 26 32 8:19.3 25:47.76 27 33 8:30.2 26:21.62 28 34 8:33.9 29 26:33.08 8:35.2 8:37.0 8:37.7 35 26:36.88 30 36 26:42.62 31 8:37.7 37 26:44.80 32 #449 RODRIGUES, ARIANNA 9 DEPEW 38 8:38.1 26:45.96 10 FREDONIA HS 10 FREDONIA HS 39 #520 MCCANN, EMILY
40 #521 PRYLL, GLASYA 8:39.2 26:49.26 33 8:42.5 26:59.64 34 41 #800 BROWN, JABRE-YAH 9 OLEAN 8:47.3 27:14.54 42 #801 RUCINSKI, SOFIA 10 OLEAN 8:58.1 27:48.10 9 FREDONIA HS 9 FREDONIA HS 10 MEDINA 12 DEPEW 9 ALBION 11 TONAWANDA 10 TONAWANDA 11 FALCONER 43 #517 HENDERSON, MARLA 9:06.1 28:12.74 35 44 #516 HELLWIG, ALLISON 9:11.0 28:28.10 36 45 #736 BIESINGER, TESSA 9:13.4 28:35.33 46 #447 PENDERS, JASMINE 9:18.7 28:51.97 #447 PENDERS, JASMINE #317 MATHES, SHANIA 47 9:23.2 29:05.89 37 #933 CASTILLO, OLIVIA 48 9:27.7 29:19.76 38 #934 GRIMALDI, ALEXA #501 WILCOX, MIRANDA 49 9:38.8 29:54.18 39 50 11 FALCONER 9:54.7 30:43.57 11 SPRINGVILLE-8 SPRINGVILLE-10 FALCONFR #881 SPRAGUE, NORALEE 51 10:01.5 31:04.46 40 #882 TARTICK, AMANDA 10:04.0 31:12.17 41 52 #500 SHELDON, ANASASTIA 10 FALCONER 53 10:33.9 32:44.97

CLASS C2 Results 3.1Mile Mile Run

12/11/2	2, 3:05 Pl	M https://mail-attachm	ent.g	oogleusercontent.com/attachm	nent/u/0/?ui=2&ik	=7515113bc1&att	id=0.6&perm	msgid=msg-f:1748592066…
1	#347	NAPOLEON, ANGELINA	12	ALLEGANY-LIMESTONE	5:46.1	17:52.76	1	
		BOWMAN, KYLIE		NEWFANE	6:08.7		2	
3				SOUTHWESTERN	6:15.2	19:23.12	3	
4		PETERS, LILIANNA		ALLEGANY-LIMESTONE	6:33.0	20:18.29	4	
5				SOUTHWESTERN	6:37.4	20:31.87	5	
6		COLLINS, ASHLYN		ALLEGANY-LIMESTONE	6:51.0	21:13.90	6	
7		ERSING, CATALENA		NEWFANE	6:51.4	21:15.13	7	
8				ALLEGANY-LIMESTONE	6:54.3	21:24.18	8	
9		COULTER, LILLY		ALLEGANY-LIMESTONE	7:00.8	21:44.43	9	
10		LUNDMARK, LEXI		SOUTHWESTERN	7:07.6	22:05.44	10	
11		BOWERS, ÉMILY	11	SILVER CREEK	7:07.7	22:05.76		
12		FODOR, GIULIANA		EDEN	7:11.6	22:17.93	11	
13		CENTNER, JORDYN		NEWFANE	7:13.7	22:24.30	12	
14		STALKER, OLIVIA		EDEN	7:17.2	22:35.05	13	
		PASQUALÉ, ISABELLA	10	NEWFANE	7:18.4	22:39.01	14	
		SHEEHY, ÉRIN		ALLEGANY-LIMESTONE	7:23.9	22:55.96	15	
		PINEAU, HANNAH		EDEN	7:24.6	22:58.26	16	
18		SHULZ, HANNAH		NEWFANE	7:26.6	23:04.33	17	
19		BRYANT, MARISSA		ROYALTON HARTLAND	7:28.0	23:08.60	18	
20	#752	SIEGMANN, SARA	12	NEWFANE	7:30.4	23:16.13	19	
21		WILSON, MELANIE	12	SILVER CREEK	7:30.7	23:17.01		
			9	EDEN	7:32.2	23:21.74	20	
		SCHRECENGOST, MYA	12	EDEN	7:36.0	23:33.43	21	
24	#851	LOCKWOOD, AMBER	12	SILVER CREEK	7:38.3	23:40.53		
25	#345	KOLB, HAYDEN	12	ALLEGANY-LIMESTONE	7:39.9	23:45.65	22	
26	#346	KOLB, LINDSEY	12	ALLEGANY-LIMESTONE	7:42.0	23:52.06		
27	#1334	STANCZYK, LILIANA		ROYALTON HARTLAND	7:45.1	24:01.75	23	
28	#488	WRAY, JULIANA	12	EDEN	7:46.7	24:06.78	24	
29	#1332	SILSBY, SAMANTHA		ROYALTON HARTLAND	7:57.0	24:38.73	25	
30	#1329	MILES, JULIA		ROYALTON HARTLAND	8:00.1	24:48.16	26	
31	#868	OHL, MARLEY	11	SOUTHWESTERN	8:01.0	24:51.05	27	
32	#1330	OSSONT, JILLIAN		ROYALTON HARTLAND	8:02.1	24:54.48	28	
33	#864	COLBURN, LUCY	11	SOUTHWESTERN	8:20.4	25:51.10	29	
34	#639	CIESLAK, CATHERINE	12	JFK BUFFALO	8:22.9	25:58.75		
35			7	NEWFANE	8:22.9	25:58.83	30	
36	#640	HIRNER, VICTORIA	10	JFK BUFFALO	8:23.2	25:59.85		
37	#861	ANDERSON, GRACE	11	SOUTHWESTERN	8:39.3	26:49.82	31	
38			9	SOUTHWESTERN	8:43.0	27:01.03	32	
39	#482	JOHNSON, EMMA	11	EDEN	8:58.3	27:48.73	33	
40	#753	THOMPSON, NIAMH	10	NEWFANE	9:04.1	28:06.70		
41	#866	LONG, BROOKE		SOUTHWESTERN	9:09.1	28:22.17		
42		HOLLISTER, SYDNEY		CLEVELAND HILL	9:54.7	30:43.59		
43	#418	BOGDANETS, JESSICA	11	CLEVELAND HILL	9:59.1	30:57.12		

### Team Scores

	=======		=====	=====	=====		=====		=====	====
Rank Team	Total	1	2	3	4	5	*6	*7	*8	*9
	=======		=====	=====	=====		=====		=====	===
CLASS C1 Results 3.1Mile Mile	Run									
1 EAST AURORA	19	1	3	4	5	6	7	8		
Total Time: 1:41:42.19										
Average: 20:20.44										
2 ALDEN	72	10	11	13	14	24				
Total Time: 1:58:22.63										
Average: 23:40.53										
3 AKRON	82	12	16	17	18	19	20	27		
Total Time: 2:00:33.46										
Average: 24:06.70										
4 SPRINGVILLE-GRIFFITH INST	120	2	9	28	40	41				
Total Time: 2:10:41.87										
Average: 26:08.38										
5 ALBION	137	21	23	26	30	37				
Total Time: 2:11:06.47										
Average: 26:13.30										
6 FREDONIA HS	149	22	29	31	33	34	35	36		

12/11/22, 3:05 PM https://mail-attachn	nent.googleu	serconte	ent.com	/attachr	nent/u/(	)/?ui=28	ik=751	5113bc1&attid=0.6&permmsgid=msg-f:1748592066…
Total Time: 2:11:59.09								
Average: 26:23.82								
7 TONAWANDA	149	15	25	32	38	39		
Total Time: 2:15:22.11								
Average: 27:04.43								
CLASS C2 Results 3.1Mile Mile	Run							
1 ALLEGANY-LIMESTONE	28	1	4	6	8	9	15	22
Total Time: 1:42:33.57								
Average: 20:30.72								
2 NEWFANE	52	2	7	12	14	17	19	30
Total Time: 1:48:25.58								
Average: 21:41.12								
3 SOUTHWESTERN	74	3	5	10	27	29	31	32
Total Time: 1:52:42.58		2	2		_,		-	
Average: 22:32.52								
4 EDEN	81	11	13	16	20	21	24	33
Total Time: 1:54:46.41	-			-0	20		- ·	55
Average: 22:57.29								
5 ROYALTON HARTLAND	120	18	23	25	26	28		
		10	25	25	20	20		
Total Time: 2:01:31.72								
Average: 24:18.35	1							

12/11/22, 3:06 PM https://mail-attachment.googleusercontent.com/attachment/u/0/?ui=2&ik=7515113bc1&attid=0.8&permmsgid=msg-f:1748592066...

East Aurora High School

High School HY-TEK's Meet Manager Section VI State Qualifier XC Championship - 11/4/2022 ALDEN HIGH SCHOOL Last Completed Event

Event 707 Women 3.1 Mile Run CC CLASS C GIRL

===	Name			School	-	Finals	
1	#347	NAPOLEON, ANGELTNA	12	ALLEGANY-LTMESTONE	5:46.1	17:52.76	1
2	#746	BOWMAN, KYLIE	11	NEWFANE	6:08.7	19:02.81	2
3	#865	LEWIS, EMMA	8	NEWFANE SOUTHWESTERN EAST AURORA SPRINGVILLE- EAST AURORA	6:15.2	19:23.12	3
4	#466	HOUGHTON, KAILYN	9	EAST AURORA	6:16.6	19:27.45	4
5	#879	MELNIK, KIRSTEN	10	SPRINGVILLE-	6:20.4	19:39.19	5
6	#469	O'LEARY, EMILIA	10	EAST AURORA	6:20.5	19:39.58	6
7	#471	SCHOENEMAN, CATHER	10	EAST AURORA	6:27.3	20:00.64	7
8		PETERS, LILIANNA		ALLEGANY-LIMESTONE			
9	#862	BROWN, LUCY	9	SOUTHWESTERN	6:37.4	20:31.87	9
10	#470	OWENS, HOPE	9	EAST AURORA ALLEGANY-LIMESTONE NEWFANE ALLEGANY-LIMESTONE EAST AURORA	6:47.9	21:04.48	10
11	#342	COLLINS, ASHLYN	12	ALLEGANY-LIMESTONE	6:51.0	21:13.90	11
12	#748	ERSING, CATALENA	12	NEWFANE	6:51.4	21:15.13	12
13	#344	DUGGAN, ELEXA	7	ALLEGANY-LIMESTONE	6:54.3	21:24.18	13
14	#467	HULME, SAMANTHA	12	EAST AURORA	6:56.2	21:30.04	14
15	#472	WANGELIN, LILY	8	EAST AURORA	6:59.7	21:40.91	15
	#343	COULTER, LILLY	11	ALLEGANY-LIMESTONE	7:00.8		16
17	#468	MALONEY, KATHERINE	8	EAST AURORA	7:04.9	21:57.06	17
18	#465	HOAK, EVELYN	10	EAST AURORA	7:05.8	21:59.76	
19	#867	LUNDMARK, LEXI	12	SOUTHWESTERN	7:07.6	22:05.44	18
20	#850	HOAK, EVELYN LUNDMARK, LEXI BOWERS, EMILY FODOR, GIULIANA	11	SILVER CREEK	7:05.8 7:07.6 7:07.7 7:11.6 7:13.7	22:05.76	
21	#481	FODOR, GIULIANA	9	EDEN	7:11.6	22:17.93	19
22	#/4/	CENINER, JORDYN	9	NEWFANE	7:13.7	22:24.30	20
23	#877	BOGNER, ISABELLA	7	SPRINGVILLE-	7:13.7	22:24.43	21
24		STALKER, OLIVIA					22
25	#750	PASQUALE, ISABELLA	10	NEWFANE	7:18.4	22:39.01	23
26	#334	WITMER, SYLVIA	10	ALDEN	7:21.2	22:47.47	24
27	#349	SHEEHY, ERIN	11	ALDEN ALLEGANY-LIMESTONE EDEN ALDEN NEWFANE	7:23.9		25
28	#484	PINEAU, HANNAH	10	EDEN	7:23.9 7:24.6	22:58.26	26
29	#332	MIKULSKI, SOPHIA	10	ALDEN	7:25.6	23:01.14	27
30	#751	SHULZ, HANNAH	11	NEWFANE	7:26.6	23:04.33	
31	#1325	BRYANT, MARISSA		ROYALTON HARTLAND AKRON	7:28.0		29
32	#307	WALL, KRISTINE	9	ROYALTON HARTLAND AKRON MEDINA DEPEW NEWFANE SILVER CREEK EDEN EDEN	7:28.5	23:10.35	30
33	#738	SMITH, ARIEL	9	MEDINA	7:28.8	23:11.14	
34	#446	DURHAM, JULIE	11	DEPEW	7:29.5	23:13.36	
35	#752	SIEGMANN, SARA	12	NEWFANE	7:30.4	23:16.13	31
36	#852	WILSON, MELANIE	12	SILVER CREEK	7:30.7	23:17.01	
37	#483	LENZ, GIA	9	EDEN	7:32.2	23:21.74	32
38	#485	SCHRECENGOST, MYA	12	EDEN	7:36.0	23:33.43	33
		SENTZ, EMILY		ALDEN	7:37.2		
				SILVER CREEK			
41				ALLEGANY-LIMESTONE			35
42		KOLB, LINDSEY		ALLEGANY-LIMESTONE			
43		BISHOP, HANNAH		ALDEN	7:42.8		36
		STANCZYK, LILIANA		ROYALTON HARTLAND	7:45.1		37
45	#936	SEVENSKI, AUBREY	8	TONAWANDA	7:46.2		38
	#304	KOOPMAN, WHITLEY	9	AKRON	7:46.5		39
		WRAY, JULIANA		EDEN	7:46.7		40
		FORRESTEL, EMMA MA		AKRON	7:51.4		41
		RODRIGUEZ, JULIANA		AKRON	7:53.1		42
		BORYNSKI, JAZMINE		AKRON	7:54.0		43
51		MARK, MADELINE		MEDINA	7:55.4		75
		SILSBY, SAMANTHA		ROYALTON HARTLAND	7:57.0		44
		MILES, JULIA		ROYALTON HARTLAND	8:00.1		44 45
	サエンイン	DULIA (CLU)		NOTALION HARTLAND	0.00.1	24.40.10	40
55	#202	JANIK, SOPHIA	17		8:00.2	24:48.46	46

12/11/2:	22, 3:06 PM https://mail-attac	nment.	googleusercontent.com/attach	iment/u/0/?ui=2&ik=	7515113bc1&att	id=0.8&permmsgid=msg-f:1748592066
56	#319 NESBITT, GRACE	8	ALBION	8:01.4	24:52.28	48
	#1330 OSSONT, JILLIAN	-	ROYALTON HARTLAND	8:02.1	24:54.48	49
58	•	9	FREDONIA HS	8:02.1	24:54.49	50
59			ALBION	8:03.0	24:57.15	51
60	-		ALDEN	8:04.7	25:02.39	52
	#735 BAKER-AUSTIN, FAI		MEDINA	8:06.9	25:09.19	-
	#932 BROWNING, EMILY		TONAWANDA	8:09.8	25:18.24	53
63			ALBION	8:15.0	25:34.27	54
64			AKRON	8:19.3	25:47.76	55
65	-		SOUTHWESTERN	8:20.4	25:51.10	56
66			JFK BUFFALO	8:22.9	25:58.75	
67	•		NEWFANE	8:22.9	25:58.83	57
68			JFK BUFFALO	8:23.2	25:59.85	
69	-		SPRINGVILLE-	8:30.2	26:21.62	58
70	-		FREDONIA HS	8:33.9	26:33.08	59
71	,		ALBION	8:35.2	26:36.88	60
72			FREDONIA HS	8:37.0	26:42.62	61
73			TONAWANDA	8:37.7	26:44.80	62
74	-		DEPEW	8:38.1	26:45.96	
75	-		FREDONIA HS	8:39.2	26:49.26	63
76			SOUTHWESTERN	8:39.3	26:49.82	64
77			FREDONIA HS	8:42.5	26:59.64	65
78			SOUTHWESTERN	8:43.0	27:01.03	66
79	-		OLEAN	8:47.3	27:14.54	
80	-		OLEAN	8:58.1	27:48.10	
81			EDEN	8:58.3	27:48.73	67
82	-		NEWFANE	9:04.1	28:06.70	
83	-		FREDONIA HS	9:06.1	28:12.74	68
84	-		SOUTHWESTERN	9:09.1	28:22.17	
85	-		FREDONIA HS	9:11.0	28:28.10	69
86			MEDINA	9:13.4	28:35.33	
87			DEPEW	9:18.7	28:51.97	
88			ALBION	9:23.2	29:05.89	70
89	-		TONAWANDA	9:27.7	29:19.76	71
90			TONAWANDA	9:38.8	29:54.18	72
91			FALCONER	9:54.7	30:43.57	, <u>-</u>
92			CLEVELAND HILL	9:54.7	30:43.59	
93	-		CLEVELAND HILL	9:59.1	30:57.12	
94			SPRINGVILLE-	10:01.5	31:04.46	73
95			SPRINGVILLE-	10:01.0	31:12.17	74
96			FALCONER	10:33.9	32:44.97	
20	SOU SHEEDON, ANASASTI	. 10		10.00.0	52,77,57	

====================		========	=====:	=====	=====:	=====:	=====:	=====:	=====:	=====:	====
Rank Team		Total	1	2	3	4	5	*6	*7	*8	*9
1 EAST AURORA		41		 6		===== 10	===== 14	15 <sup>15</sup>	===== 17		
Total Time:	1:41:42.19										
Average:	20:20.44										
2 ALLEGANY-LIME	STONE	49	1	8	11	13	16	25	35		
Total Time:	1:42:33.57										
Average:	20:30.72										
3 NEWFANE		85	2	12	20	23	28	31	57		
Total Time:	1:48:25.58										
Average:	21:41.12										
4 EDEN		132	19	22	26	32	33	40	67		
Total Time:	1:54:46.41										
Average:	22:57.29										
5 SOUTHWESTERN		133	3	9	18	47	56	64	66		
Total Time:	1:52:42.58										
Average:	22:32.52										
6 ALDEN		173	24	27	34	36	52				
Total Time:	1:58:22.63										
Average:	23:40.53										
7 AKRON		195	30	39	41	42	43	46	55		

12/11/22, 3:06 PM https://mail-attachment.googleusercontent.com/attachment/u/0/?ui=2&ik=7515113bc1&attid=0.8&permmsgid=ms	sg-f:1748592066
Total Time: 2:00:33.46 Average: 24:06.70	
8 ROYALTON HARTLAND 204 29 37 44 45 49	
Total Time: 2:01:31.72	
Average: 24:18.35	
9 SPRINGVILLE-GRIFFITH INST 231 5 21 58 73 74	
Total Time: 2:10:41.87	
Average: 26:08.38	
10 ALBION 283 48 51 54 60 70	
Total Time: 2:11:06.47	
Average: 26:13.30	
11 TONAWANDA 296 38 53 62 71 72	
Total Time: 2:15:22.11	
Average: 27:04.43	
12 FREDONIA HS 298 50 59 61 63 65 68 69	
Total Time: 2:11:59.09	
Average: 26:23.82	

12/27/22, 3:09 PM https://mail-attachment.googleusercontent.com/attachment/u/0/?ui=2&ik=7515113bc1&attid=0.9&permmsgid=msg-f:1748592066...

East Aurora High School

High School HY-TEK's Meet Manager Section VI State Qualifier XC Championship - 11/4/2022 ALDEN HIGH SCHOOL Last Completed Event

	Name	۲ ۲	′ear	School	Avg Mile	Finals	Points
		KELLY, ROAN VERBOSKY, ETHAN			5:17.1 5:23.8 5:27.0 5:36.3 5:39.9 5:41.1	16:22.84	1
2	#720	VERBOSKY, ETHAN	9	MAPLE GROVE	5:23.8	16:43.52	2
3	#379	ALLEE-CASTRO, MASO	12	BARKER	5:27.0	16:53.66	3
4	#1324	RUBLE, JAYDAN	10	WILSON (SEC 6)	5:36.3	17:22.42	4
		DIAZ, JUVENAL		FREWSBURG	5:39.9	17:33.57	5
		CORNELL, GRANT		FRANKLINVILL			
		KENT, CODY		FREWSBURG	5:41.9		6
		BARBER, MICAH		FREWSBURG	5:44.2		7
		VERBOSKY, SEAN	11	MAPLE GROVE	5:50.2	18:05.52	8
		DUNNEWOLD, LUCAS	11	CLYMER-SHERM	5:52.3	18:11.86	9
		FAY, LUKE	10	MAPLE GROVE CLYMER-SHERM BARKER WILSON (SEC 6) GOWANDA	5:52.7	18:13.33	10
		JONES, JOEY-DANE	10	WILSON (SEC 6)	5:55.5	18:21.83	11 12
		SHULL, DREW CORNELL, BEN	12	MAPLE GROVE	5:56.9	18:26.31 18:28.97	12 13
		DONOVAN, DAWSON		BARKER	5:57.8		
		TWOGUNS, JAYSON			6:00.9		14
17	#300	SANDOLFINI, NOAH	10	BARKER	6:03.8		16
18	#1320 #1320	FOXVOG, KEEGAN	12		6:04 5	18:49.85	17
19	#538	DTTTC VANDED	11	WILSON (SEC 6) FREWSBURG	6:06.7	18:56.58	18
		BOLEN, CHASE	10	GOWANDA	6:06.7 6:07.1	18:57.86	
21	#967	THARNISH, JACK	10	WEST VALLEY	6:07.7	18:59.62	
		COLLINS, NOAH	12	FREWSBURG	6:07.7	18:59.88	21
23		ASHBAUGH, JOSHUA			6:08.5		
					6:08.7		23
25		STEVENS, HA'TSLHGA	10		6:11.2		24
26		WILSON, MASON		GOWANDA	6:12.5		25
27	#381	CIMATO, ALBERT	11	BARKER	6:15.7	19:24.63	26
28	#843	KELLY, RHYS	9	RANDOLPH	6:15.7 6:17.3	19:29.66	27
29		CANTRELL, BRADFORD			6:20.1	19:38.24	
30		BARTON, CALEB			6:20.4		29
31		PARSON, JORDAN			6:21.7		30
32	#386	VOSS, AIDAN	12	BARKER	6:25.4		31
33	#719	LEWIS, JACOB	9	MAPLE GROVE	6:25.4		32
34	#384	HARRIS, OWEN HUDSON, MADDOX GUZMAN, MAX	10	BARKER	6:25.4	19:54.69	
35	#562	HUDSON, MADDOX	8	GOWANDA	6:26.1 6:26.3	19:56.65	33
36	#440	GUZMAN, MAX	10	CLYMER-SHERM	6:26.3		
37	#437	COOKE, BEN	11	CLYMER-SHERM		19:57.87	
		PETERS, NICHOLAS			6:27.5		36
				CLYMER-SHERM			37
		JOHNSTON, TYLER					38
41	#963			WEST VALLEY	6:35.4		39
42	#539	SEARS, JACOB		FREWSBURG	6:36.1	20:27.81 20:30.69	40
45	#130	MESSING, RYAN FADALE, FINN	11	WILSON (SEC 6) CLYMER-SHERM	6:37.0 6:37.1		41 42
44	#439	PETERSON, DANIEL	10		6:38.2		42
				CLYMER-SHERM	6:48.1		44
		BROWN, TYLER					44 45
48				FREWSBURG	6:53.2		
	#444		11	CLYMER-SHERM	6:58.8		46
50	#514	MURRAY, AIDAN	12				
51	#842	FISCHER, DAMON	12	RANDOLPH	7:02.6		47
52	#718	CORNELL, NICK	8	MAPLE GROVE	7:07.4		48
		MARTIN-LACAYO, ISH				22:28.78	
		KOWALSKI, JOSH		WEST VALLEY		22:34.74	49
55		MERRILL, GRADY					
			-		,		

107/00	2.00 DM	ttaa.//mail attaahm	opt googlouv	oroonto	nt com/	ottoobr	nonthul	v		E110ha	10	4-0	09 normonid-mag fi1
						attachi						u-0.:	9&permmsgid=msg-f:17
	#716 CARR, S		10 MAPLE		/E			7:24.		2:58.			
57	#845 MCDONALI		10 RANDO					7:25.9		3:02.		50	
	#1319 EDMISTE	•	9 WILSO	•	•			7:31.0		3:19.		51	-
59	#511 BRETON,		12 FRAN					7:36.		3:33.			
60	#515 RILING,		12 FRAN					7:44.	-	3:59.	-	<b>F</b> 2	
61	#966 SMITH, 3		10 WEST 9 RANDO		ΞY			7:57.9 8:34.0		4:41. 6:33.		52	
62	#841 ASHDOWN	, NICHULAS	9 KANDU	JLPH				8:34.0	0 Z	0:33.	32	53	)
			Теа	am Sco	ores								
	======================================		Total	====== 1	===== 2	:====: 3	===== 4	=====	===== *6	===== *7	==== א*	==== }	=== *9
-				_		:====:		=====	-		====	:===	==
1	FREWSBURG		57	5	6	7	18	21	40	43			
	Total Time:	1:30:56.79											
	Average:	18:11.36											
2	BARKER		69	3	10	14	16	26	28	31			
	Total Time:	1:31:48.62											
	Average:	18:21.73											
3	MAPLE GROVE		74	2	8	13	22	29	32	48			
	Total Time:	1:31:59.32											
	Average:	18:23.87											
4	GOWANDA		93	12	15	19	23	24	25	33			
	Total Time:	1:34:16.25											
	Average:	18:51.25											
5	WILSON (SEC	6)	111	4	11	17	38	41	45	51			
	Total Time:	1:35:25.56											
	Average:	19:05.12											
6	RANDOLPH		155	1	27	30	47	50	53				
	Total Time:	1:40:28.03											
	Average:	20:05.61											
7	CLYMER-SHERM	AN-PANAMA	157	9	34	35	37	42	44	46			
	Total Time:	1:38:50.39											
	Average:	19:46.08											
8	WEST VALLEY		196	20	36	39	49	52					
	Total Time:	1:46:42.65											
	Average:	21:20.53											

12/27/22, 3:09 PM https://mail-attachment.googleusercontent.com/attachment/u/0/?ui=2&ik=7515113bc1&attid=0.1&permmsgid=msg-f:1748592066...

East Aurora High School

High School HY-TEK's Meet Manager Section VI State Qualifier XC Championship - 11/4/2022 ALDEN HIGH SCHOOL Last Completed Event

Event 708 Women 3.1 Mile Run CC CLASS D GIRL

Name         Year School         Avg Mile         Finals Points           1         #429 FLIKKEMA, TESS         10         CLYMER-SHERM         6:36.1         20:27.67         1           1         #429 FLIKKEMA, TESS         10         CLYMER-SHERM         6:36.1         20:27.67         1           1         #434 SCHAUMAN, HANNAH         12         CLYMER-SHERM         6:55.2         21:17.08         4           4         #34 SCHAUMAN, HANNAH         12         CLYMER-SHERM         6:59.0         21:33.63         5           6         #335 SUAN, LEIGHANNE         12         CLYMER-SHERM         6:59.0         21:33.63         5           7         #31 TROCKI, JADYN         8         FREWSBURG         7:08.2         21:51.78         6           9         #32 DOELL, HALEY         11         CLYMER-SHERM         7:07.3         22:04.62         9           12         #1316 JOWDY, MADELYNNE         10         WILSON (SEC 6)         7:07.7         22:06.72         10           13         #710         FLIZS         LIY         MAPLE GROVE         7:08.0         22:06.70         11           4         #376 SAMSON, LYDIA         12         BARKER         7:12.5         22:07.00														
1       #429 FLIKKEMA, TESS       10 CLWMER-SHERM       6:36.1       20:27.67       1         2       #373 EVANS, EMMA       11 BARKER       6:42.2       20:46.68       2         3       #359 HARMONY, OLITIA       9 WEST VALLEY       6:52.0       21:17.08         4       #434 SCHAUMAN, HANNAH       12 CLYMER-SHERM       6:55.9       21:29.26       3         5       #558 HUDSON, CALTE       11 GONANDA       6:57.3       21:33.53       4         6       #435 SWAN, LEIGHANNE       12 CLYMER-SHERM       6:59.0       21:38.63       5         7       #531 TROCKI, JADYN       8 FREWSBURG       7:00.4       21:43.21         8       #712 HAINES, PRESLEY       10 MAPLE GROVE       7:03.2       22:06.7       7         18       #713 MARTIN-LACAYO, SOL       10 CLYMER-SHERM       7:07.3       22:06.7       10         13       #106 ULISS, ILIY       7 MAPLE GROVE       7:08.1       22:07.00       12         13       #713 BOOCK, MIKALA       10 BARKER       7:12.5       22:06.7       11         14       #788 BOOLKI, NIKALA       10 BARKER       7:13.8       22:24.5       14         7       #388 ROWLAND, GRACYN       9 RANDOLPH       7:18.9		Name	`	Year	School				Avg	Mile		Fina	ls	Points
2       #733 EVANS, EMMA       11 BARKER       6:42.2       20:46.68       2         3       #959 MARMONY, OLIVIA       9 WEST VALLEY       6:52.0       21:27.08         4       #434 SCHAUMAN, HANNAH       12 CLYMER-SHERM       6:55.9       21:29.26       3         5       #558 HUDSON, CALTE       11 GOMANDA       6:57.3       21:33.53       4         6       #353 SWAN, LETCHANNE       12 CLYMER-SHERM       6:59.0       21:33.63       5         7       #531 TROCKI, JADYN       8 FREWSBURG       7:00.4       21:43.21       6         9       #32 ODELL, HALEY       11 CLYMER-SHERM       7:06.1       22:06.67       7         10       #1316 JOMDY, MADELYNNE       10 ULYMER-SHERM       7:07.3       22:04.62       9         11       #3710 ELLISS, LILY       7 MAPLE GROVE       7:08.0       22:06.70       11         14       #708 BOHALL, LILY       9 MAPLE GROVE       7:08.1       22:06.70       12         15       #376 SAMSON, LYDIA       12 BARKER       7:13.8       22:24.52       14         17       #88 ROMLAND, GRACYN       9 RANDOLPH       7:18.9       22:40.41       15         16       #739 BURINAVAS, FUNCHN       10 GOMANDA <t< td=""><td></td><td></td><td></td><td></td><td></td><td></td><td></td><td></td><td></td><td></td><td></td><td></td><td></td><td></td></t<>														
4       #434 SUBANMAN, HANNAH       12 CLYMER-SHERM       6:55.9       21:23.26       3         5       #558 HUDSON, CALIE       11 GOWANDA       6:57.3       21:33.53       4         6       #435 SWAN, LEIGHANNE       12 CLYMER-SHERM       6:59.0       21:38.63       5         7       #531 TROCKI, JADYN       8 FREWSBURG       7:00.4       21:43.21       8         8       #712 HAINES, PRESLEY       10 MAPLE GROVE       7:00.2       21:60.67       7         10       #1316 JONDY, MADELYNNE       10 WILSON (SEC 6)       7:07.3       22:04.62       9         11       #4708 BOHALL, LILY       7 MAPLE GROVE       7:08.0       22:06.70       11         14       #708 BOHALL, LILY       9 MAPLE GROVE       7:08.1       22:07.00       12         15       #376 SAMSON, LVDIA       12 BARKER       7:11.8       22:240.41       13         16       #378 WOOCK, MIKALA       10 BARKER       7:18.8       22:240.41       14         17       #838 ROWLAND, GRACYN       9 RANDOLPH       7:18.9       22:246.17       15         19       #711 FESSEL, EVALYN       8 MAPLE GROVE       7:20.7       22:46.17       15         19       #711 FESSEL, EVALYN	2	#373	EVANS, EMMA	11	BARKER				6	:42.2	20			
4       #434 SUBANMAN, HANNAH       12 CLYMER-SHERM       6:55.9       21:23.26       3         5       #558 HUDSON, CALIE       11 GOWANDA       6:57.3       21:33.53       4         6       #435 SWAN, LEIGHANNE       12 CLYMER-SHERM       6:59.0       21:38.63       5         7       #531 TROCKI, JADYN       8 FREWSBURG       7:00.4       21:43.21       8         8       #712 HAINES, PRESLEY       10 MAPLE GROVE       7:00.2       21:60.67       7         10       #1316 JONDY, MADELYNNE       10 WILSON (SEC 6)       7:07.3       22:04.62       9         11       #4708 BOHALL, LILY       7 MAPLE GROVE       7:08.0       22:06.70       11         14       #708 BOHALL, LILY       9 MAPLE GROVE       7:08.1       22:07.00       12         15       #376 SAMSON, LVDIA       12 BARKER       7:11.8       22:240.41       13         16       #378 WOOCK, MIKALA       10 BARKER       7:18.8       22:240.41       14         17       #838 ROWLAND, GRACYN       9 RANDOLPH       7:18.9       22:246.17       15         19       #711 FESSEL, EVALYN       8 MAPLE GROVE       7:20.7       22:46.17       15         19       #711 FESSEL, EVALYN	3	#959	HARMONY, OLIVIA	-9	WEST VA	ALLEY			6	:52.0	21	:17.0	28	
6       #435       SWAN, LEIGHANNE       12 (LYMEK-SHERM       6:59.0       21:33.63       5         7       #531       TROCKI, JADYN       8       FRENSBURG       7:00.4       21:33.21         8       #712 HAINES, PRESLEY       10       MAPLE GROVE       7:03.2       21:51.78       6         9       #432       ODELL, HALEY       11       CLYMER-SHERM       7:06.4       21:38.63       5         11       #431       MARTIN-LACAYO, SOL       10       CLYMER-SHERM       7:07.3       22:04.62       9         12       #1315       INGWERSEN, ELLA       10       WILSON (SEC 6)       7:07.7       22:06.70       11         14       #708       BOHALL, LILY       9       MAPLE GROVE       7:08.0       22:06.70       12         15       #376       SAMSON, LYDIA       12       BARKER       7:13.8       22:24.52       14         17       #838       ROWLAND, GRACYN       9       RANDOLPH       7:18.9       22:44.51       15         18       #711       IAJ       IAJ       IAVER - SHERM       7:32.2       22:51.57       17         19       #711       FESSEL, EVALYN       MAPLE GROVE       7:22.4       22:51.	4	#434	SCHAUMAN, HANNAH	12	CLYMER-	-SHERM			6	:55.9	21	:29.2	26	3
6       #435       SWAN, LEIGHANNE       12 (LYMEK-SHERM       6:59.0       21:33.63       5         7       #531       TROCKI, JADYN       8       FRENSBURG       7:00.4       21:33.21         8       #712 HAINES, PRESLEY       10       MAPLE GROVE       7:03.2       21:51.78       6         9       #432       ODELL, HALEY       11       CLYMER-SHERM       7:06.4       21:38.63       5         11       #431       MARTIN-LACAYO, SOL       10       CLYMER-SHERM       7:07.3       22:04.62       9         12       #1315       INGWERSEN, ELLA       10       WILSON (SEC 6)       7:07.7       22:06.70       11         14       #708       BOHALL, LILY       9       MAPLE GROVE       7:08.0       22:06.70       12         15       #376       SAMSON, LYDIA       12       BARKER       7:13.8       22:24.52       14         17       #838       ROWLAND, GRACYN       9       RANDOLPH       7:18.9       22:44.51       15         18       #711       IAJ       IAJ       IAVER - SHERM       7:32.2       22:51.57       17         19       #711       FESSEL, EVALYN       MAPLE GROVE       7:22.4       22:51.	5	#558	HUDSON, CALIE	11	GOWANDA	4			6	:57.3	21			
8       #712 HAINES, PRESLEY       10       MAPLE GROVE       7:03.1       21:51.78       6         9       #432 ODELL, HALEY       11       CLYMER-SHERM       7:06.1       22:00.67       7         10       #1316 JOMDY, MADELYNE       10       WILSON (SEC 6)       7:07.3       22:04.46       8         11       #431 MARTIN-LACAYO, SOL       10       CLYMER-SHERM       7:07.3       22:06.70       11         13       #710       ELLISS, LILY       7       MAPLE GROVE       7:08.0       22:06.70       11         14       #708       BOHALL, LILY       9       MAPLE GROVE       7:20.5       22:04.61       13         15       #376       SAMSON, LYDIA       12       BARKER       7:13.8       22:24.52       14         16       #378       MOOCK, MIXALA       10       BARKER       7:13.8       22:40.41       15         17       #838       ROMLAND, GRACYN       9       RANDOVE       7:22.4       22:51.23       16         20       #560       PUPO, AUTUMN       10       GOMANDA       7:32.2       22:67.7       17         21       #433       PESSONS, TAYDEN       11       CLYMER-SHERM       7:38.2       23	6	#435	SWAN, LEIGHANNE	12	CLYMER-	-SHERM			6	:59.0	21			
8       #712 HAINES, PRESLEY       10       MAPLE GROVE       7:03.1       21:51.78       6         9       #432 ODELL, HALEY       11       CLYMER-SHERM       7:06.1       22:00.67       7         10       #1316 JOMDY, MADELYNE       10       WILSON (SEC 6)       7:07.3       22:04.46       8         11       #431 MARTIN-LACAYO, SOL       10       CLYMER-SHERM       7:07.3       22:06.70       11         13       #710       ELLISS, LILY       7       MAPLE GROVE       7:08.0       22:06.70       11         14       #708       BOHALL, LILY       9       MAPLE GROVE       7:20.5       22:04.61       13         15       #376       SAMSON, LYDIA       12       BARKER       7:13.8       22:24.52       14         16       #378       MOOCK, MIXALA       10       BARKER       7:13.8       22:40.41       15         17       #838       ROMLAND, GRACYN       9       RANDOVE       7:22.4       22:51.23       16         20       #560       PUPO, AUTUMN       10       GOMANDA       7:32.2       22:67.7       17         21       #433       PESSONS, TAYDEN       11       CLYMER-SHERM       7:38.2       23									7	:00.4	21			
9       #432 ODELL, HALEY       11 CLYMER-SHERM       7:66.1       22:00.67       7         10       #1316 JOWDY, MADELYNNE       10       WILSON (SEC 6)       7:07.3       22:04.62       9         11       #431 MARTIN-LACAYO, SOL       10       CLYMER-SHERM       7:07.3       22:06.70       11         12       #1315 INGMERSEN, ELLA       10       WILSON (SEC 6)       7:07.7       22:07.00       12         13       #710 ELLISS, LILY       7       MAPLE GROVE       7:08.1       22:07.00       12         14       #708 BOHALL, LILY       9       MAPLE GROVE       7:08.1       22:07.00       12         15       #375 SAMSON, LYDIA       12       BARKER       7:13.8       22:240.41       17         17       #388 ROMLAND, GRACYN       9       RANDOLPH       7:18.9       22:40.41       18         18       #711 FESSEL, EVALYN       8       MAPLE GROVE       7:22.4       22:55.7       17         21       #433 PERSONS, TAYDEN       11       CLYMER-SHERM       7:38.2       23:15.50       18         22       #1317 WAGNER, CASSIDY       12       WILSON (SEC 6)       7:39.1       23:43.09       19         23       #430 KRINER, CAITL	8			10	MAPLE (	GROVE			7	:03.2	21	:51.7	78	6
11       #431       MARTIN-LACAYO, SOL       10       CLYMER-SHERM       7:07.3       22:04.62       9         12       #1315       INGWERSEN, ELLA       10       WILSON (SEC 6)       7:07.7       22:06.70       11         13       #710       ELLISS, LILY       7       MAPLE GROVE       7:08.0       22:06.70       11         14       #708       BOHALL, LILY       9       MAPLE GROVE       7:08.1       22:07.00       12         15       #375       SAMSON, LYDIA       12       BARKER       7:12.5       22:24.0.41       13         16       #378       WOOCK, MIKALA       10       BANDOLPH       7:28.7       22:40.41       14         18       #713       LAI, LIZZIE       12       MAPLE GROVE       7:22.8       22:51.7       17         21       #433       PERSONS, TAYDEN       11       CLYMER-SHERM       7:30.2       23:15.50       18         22       #1317       WARNER, CASTIDY       8       CLYMER-SHERM       7:43.8       23:57.66       20         24       #709       BUNENAVS, ELLIE       8       MAPLE GROVE       7:47.0       24:07.48       21         25       #960       LECKEY, OLYMPIA	9			11	CLYMER-	-SHERM						2:00.0	57	7
12       #1315       INGNERSEN, ELLA       10       WILSON (SEC 6)       7:07.7       22:05.72       10         13       #710       ELLISS, LILY       7       MAPLE GROVE       7:08.1       22:07.00       12         14       #708       BOHALL, LILY       9       MAPLE GROVE       7:08.1       22:07.00       12         15       #376       SAMSON, LYDIA       12       BARKER       7:12.5       22:20.51       13         16       #378       WOCX, MIKALA       10       BARKER       7:13.8       22:24.52       14         17       #388       ROWLAND, GRACYN       9       RANDOLPH       7:18.9       22:40.11       15         18       #711 FESSEL, EVALYN       8       MAPLE GROVE       7:22.4       22:51.71       15         19       #711 FESSEL, EVALYN       8       MAPLE GROVE       7:30.2       23:15.50       18         22       #1317       MAGNER, CASSIDY       12       WILSON (SEC 6)       7:39.1       23:43.09       19         23       #430       KRINER, CASTIDY       12       WILSON (SEC 6)       7:39.1       23:43.09       12         24       #709       BRUNEAVAS, ELLIE       8       MAPLE GR	10	#1316	JOWDY, MADELYNNE	10	WILSON	(SEC	6)		7	:07.3	22	2:04.4	46	8
12       #1315       INGNERSEN, ELLA       10       WILSON (SEC 6)       7:07.7       22:05.72       10         13       #710       ELLISS, LILY       7       MAPLE GROVE       7:08.1       22:07.00       12         14       #708       BOHALL, LILY       9       MAPLE GROVE       7:08.1       22:07.00       12         15       #376       SAMSON, LYDIA       12       BARKER       7:12.5       22:20.51       13         16       #378       WOCX, MIKALA       10       BARKER       7:13.8       22:24.52       14         17       #388       ROWLAND, GRACYN       9       RANDOLPH       7:18.9       22:40.11       15         18       #711 FESSEL, EVALYN       8       MAPLE GROVE       7:22.4       22:51.71       15         19       #711 FESSEL, EVALYN       8       MAPLE GROVE       7:30.2       23:15.50       18         22       #1317       MAGNER, CASSIDY       12       WILSON (SEC 6)       7:39.1       23:43.09       19         23       #430       KRINER, CASTIDY       12       WILSON (SEC 6)       7:39.1       23:43.09       12         24       #709       BRUNEAVAS, ELLIE       8       MAPLE GR	11	#431	MARTIN-LACAYO, SOL	10	CLYMER-	-SHER₽			7	:07.3	22	2:04.6	52	9
13       #710       ELLISS, LILY       7       MAPLE GROVE       7:08.0       22:06.70       11         14       #708       BOHALL, LILY       9       MAPLE GROVE       7:08.1       22:07.00       12         15       #376       SAMSON, LYDIA       12       BARKER       7:12.5       22:20.51       13         16       #378       WOOCK, MIKALA       10       BARKER       7:13.8       22:24.52       14         17       #388       ROMLAND, GRACYN       9       RANDOLPH       7:18.9       22:40.41         18       #711       JLAI, LZZIE       12       MAPLE GROVE       7:22.4       22:51.23       16         20       #560       PUPO, AUTUMN       10       GOWANDA       7:22.8       22:52.57       17         21       #433       PERSONS, TAYDEN       11       LIMEON (SEC 6)       7:39.1       23:43.09       19         23       #430       KRINER, CASIDY       12       MISON (SEC 6)       7:39.1       23:43.09       12         24       #709       BRUNENAVS, ELLIE       8       MAPLE GROVE       7:47.0       24:207.48       21         25       #960 LECKEY, OLYMPIA       12       MEST VALLEY	12	#1315	INGWERSEN, ELLA							:07.7	22	2:05.3	72	10
15       #376       SAMSON, LYDIA       12       BARKER       7:12.5       22:20.51       13         16       #378       WOOCK, MIKALA       10       BARKER       7:13.8       22:24.52       14         17       #38       ROWLAND, GRACYN       9       RANDOLPH       7:18.9       22:40.41         18       #713       LAI, LIZZIE       12       MAPLE GROVE       7:20.7       22:46.17       15         19       #711       FESSEL, EVALYN       8       MAPLE GROVE       7:22.4       22:52.57       17         11       #33       PERSONS, TAYDEN       11       CLYMER-SHERM       7:30.2       23:15.60       18         22       #1317       WAGNER, CASSIDY       12       WILSON (SEC 6)       7:39.1       23:43.09       19         23       #430       KRINER, CATLIVN       8       CLYMER-SHERM       7:43.8       23:57.66       20         24       #709       BRUNENAVS, ELLIE       8       MAPLE GROVE       7:47.0       24:07.48       21         25       #960       LECKEY, OLYMPIA       12       WEST VALLEY       7:56.8       24:38.01         26       #436       MARNER, BROOKE       9       CLYMER-SHERM	13	#710	ELLISS, LILY	7	MAPLE (	GROVE			7	:08.0	22	2:06.7	70	11
16       #378       WOOCK, MIKALA       10       BARKER       7:13.8       22:24.52       14         17       #838       ROMLAND, GRACYN       9       RANDOLPH       7:18.9       22:40.41         18       #713       LAI, LIZZIE       12       MAPLE GROVE       7:20.7       22:46.17       15         19       #711       FESSLE, EVALYN       8       MAPLE GROVE       7:22.4       22:51.23       16         20       #560       PUPO, AUTUMN       10       GOWANDA       7:22.8       22:52.57       17         21       #433       PRESONS, TAYDEN       11       CLYMER-SHERM       7:30.2       23:15.50       18         22       #1317       WAGNER, CASTIDY       12       WILSON (SEC 6)       7:39.1       23:43.09       19         23       #30       KRINER, CAITLYN       8       CLYMER-SHERM       7:43.8       23:57.66       20         24       #709       BRUNENAVS, ELLIE       8       MAPLE GROVE       7:47.0       24:07.48       21         25       #960       BECKET, OLYMPIA       12       WEST VALLEY       7:52.9       24:25.88       23         26       #345       MARIE       MARIE       RON	14	#708	BOHALL, LILY	9	MAPLE (	GROVE			7	:08.1	22	2:07.0	90	12
17       #838       ROWLAND, GRACYN       9       RANDOLPH       7:18.9       22:40.41         18       #713       LAI, LIZZIE       12       MAPLE GROVE       7:22.7       22:46.17       15         19       #711       FESSEL, EVALYN       8       MAPLE GROVE       7:22.4       22:51.23       16         20       #560       PUPO, AUTUMN       10       GOWANDA       7:22.4       22:52.57       17         21       #433       PERSONS, TAYDEN       11       CLYMER-SHERM       7:30.2       23:15.50       18         22       #1317       WAGNER, CASSIDY       12       WILSON (SEC 6)       7:39.1       23:43.09       19         23       #430       KRINER, CATILYN       8       CLYMER-SHERM       7:43.8       23:57.66       20         24       #709       BRUNENAVS, ELLIE       8       MAPLE GROVE       7:52.9       24:25.88       21         25       #960       LECKEY, OLYMPIA       12       WEST VALLEY       7:56.8       24:38.01       22         27       #532       TROCKI, TEGHAN       10       FKEWSBURG       7:56.8       24:438.01         28       #706       BENEDETTO, MAE       9       MAPLE GROV				12	BARKER				7	:12.5	22	2:20.	51	13
18       #713       LAI, LIZZIE       12       MAPLE GROVE       7:20.7       22:46.17       15         19       #711       FESSEL, EVALYN       8       MAPLE GROVE       7:22.4       22:51.23       16         20       #560       PUPO, AUTUMN       10       GOWANDA       7:22.4       22:52.57       17         11       #433       PERSONS, TAYDEN       11       CLYMER-SHERM       7:30.2       23:15.50       18         22       #1317       WAGNER, CASSIDY       12       WILSON (SEC 6)       7:39.1       23:43.09       19         23       #430       KRINER, CATILYN       8       CLYMER-SHERM       7:43.8       23:57.66       20         24       #709       BRUNENAVS, ELLIE       8       MAPLE GROVE       7:47.0       24:07.48       21         25       #960       LECKEY, OLYMPIA       12       WEST VALLEY       7:52.9       24:25.88       23         26       #436       WARNER, BROOKE       9       CLYMER-SHERM       7:56.8       24:38.01       24:39.02         27       #532       TROCKI, TEGHAN       10       FREMSBURG       7:56.8       24:38.01       28         28       #706       BENEDETTO, MA									7	:13.8	22	2:24.	52	14
19       #711 FESSEL, EVALYN       8 MAPLE GROVE       7:22.4       22:51.23       16         20       #560 PUPO, AUTUMN       10 GOWANDA       7:22.8       22:52.57       17         21       #433 PERSONS, TAYDEN       11 CLYMER-SHERM       7:30.2       23:15.50       18         22       #1317 WAGNER, CASIDY       12 WILSON (SEC 6)       7:39.1       23:43.09       19         23       #430 KRINER, CAITLYN       8 CLYMER-SHERM       7:43.8       23:57.66       20         24       #709 BRUNENAVS, ELLIE       8 MAPLE GROVE       7:47.0       24:07.48       21         25       #960 LECKEY, OLYMPIA       12 WEST VALLEY       7:52.9       24:25.88       26         26       #436 WARNER, BROOKE       9 CLYMER-SHERM       7:56.8       24:38.01       22         27       #532 TROCKI, TEGHAN       10 FREWSBURG       7:56.8       24:38.01       22         28       #706 BENEDETTO, MAE       9 MAPLE GROVE       8:17.6       25:42.41       22         29       #1314 FREATMAN, ABIGAIL       11 WILSON (SEC 6)       8:34.5       26:34.99       23         31       #556 GABEL, ALHANNA       11 GOWANDA       8:36.6       26:41.84       24         28       #39	17	#838	ROWLAND, GRACYN	9	RANDOLF	РН			7	:18.9	22	2:40.4	41	
20       #560       PUPO, AUTUMN       10       GOWANDA       7:22.8       22:52.57       17         21       #433       PERSONS, TAYDEN       11       CLYMER-SHERM       7:30.2       23:15.50       18         22       #1317       WAGNER, CASSIDY       12       WILSON (SEC 6)       7:39.1       23:43.09       19         23       #430       KRINER, CASSIDY       12       WILSON (SEC 6)       7:39.1       23:43.09       19         23       #430       KRINER, CASSIDY       12       WILSON (SEC 6)       7:39.1       23:43.09       19         23       #430       KRINER, CASSIDY       12       WILSON (SEC 6)       7:47.0       24:07.48       21         25       #960       LECKEY, OLYMPIA       12       WEST VALLEY       7:52.9       24:25.88         26       #436       WARNER, BROOKE       9       CLYMER-SHERM       7:56.8       24:38.01         28       #706 BENEDETTO, MAE       9       MAPLE GROVE       8:17.6       25:42.41       22         29       #1314       FREATMAN, ABIGAIL       11       WILSON (SEC 6)       8:34.5       26:34.89       23         30       #962       PARISH, VICTORTA       10 <t< td=""><td></td><td></td><td></td><td>12</td><td>MAPLE (</td><td>GROVE</td><td></td><td></td><td>7</td><td>:20.7</td><td>22</td><td>2:46.3</td><td>17</td><td>15</td></t<>				12	MAPLE (	GROVE			7	:20.7	22	2:46.3	17	15
21#433PERSÓNS, TAYDEN11CLYMER-SHERM7:30.223:15.501822#1317WAGNER, CASSIDY12WILSON (SEC 6)7:39.123:43.091923#430KRINER, CATILYN8CLYMER-SHERM7:43.823:57.662024#709BRUNENAVS, ELLIE8MAPLE GROVE7:47.024:07.482125#960LECKEY, OLYMPIA12WEST VALLEY7:52.924:25.8826#436WARNER, BROOKE9CLYMER-SHERM7:54.524:30.9227#532TROCKI, TEGHAN10FREWSBURG7:56.824:38.0128#706BENEDETTO, MAE9MAPLE GROVE8:17.625:42.412229#1314FREATMAN, ABIGAIL11WILSON (SEC 6)8:34.526:34.892330#962PARISH, VICTORIA10WEST VALLEY8:34.526:34.9031#556GABEL, ALHANNA11GOWANDA8:36.826:41.842432#839ROWLAND, RYANN8RANDOLPH8:40.326:52.8033#509MARCHESE, LUCIANA11FRANKLINVILL8:57.927:47.4834#837OLEJNICZAK, LEAH9RANDOLPH9:24.129:08.5536#530HALLENBECK, OLIVIA10FREWSBURG9:25.729:13.6437#377SAMSON, RACHEL10BARKER9:36.829:47.932538#555FARNER,	19	#711	FESSEL, EVALYN	8	MAPLE C	GROVE			7	:22.4	22	2:51.2	23	
22 #1317 WAGNER, CASSIDY       12 WILSON (SEC 6)       7:39.1       23:43.09       19         23 #430 KRINER, CAITLYN       8 CLYMER-SHERM       7:43.8       23:57.66       20         24 #709 BRUNENAVS, ELLIE       8 MAPLE GROVE       7:47.0       24:07.48       21         25 #960 LECKEY, OLYMPIA       12 WEST VALLEY       7:52.9       24:25.88         26 #436 WARNER, BROOKE       9 CLYMER-SHERM       7:54.5       24:30.92         27 #532 TROCKI, TEGHAN       10 FREWSBURG       7:56.8       24:38.01         28 #706 BENEDETTO, MAE       9 MAPLE GROVE       8:17.6       25:42.41       22         29 #1314 FREATMAN, ABIGAIL       11 WILSON (SEC 6)       8:34.5       26:34.89       23         30 #962 PARISH, VICTORIA       10 WEST VALLEY       8:36.8       26:41.84       24         32 #839 ROWLAND, RYANN       8 RANDOLPH       8:40.3       26:52.80         33 #509 MARCHESE, LUCIANA       11 FRANKLINVILL       8:57.9       27:47.48         34 #837 OLEJNICZAK, LEAH       9 RANDOLPH       9:13.6       28:36.16         35 #840 SMITH, SIERRA       11 RANDOLPH       9:24.1       29:08.55         36 #530 HALLENBECK, OLIVIA       10 FREWSBURG       9:40.7       30:00.12       26         39 #374 HARRIS, E	20			10	GOWANDA	4						2:52.	57	17
23       #430       NAINER, CATTERN       3 CETMERSHENN       7.43.8       23.37.00       20         24       #709       BRUNENAVS, ELLIE       8 MAPLE GROVE       7.47.0       24:07.48       21         25       #960       LECKEY, OLYMPIA       12       WEST VALLEY       7:52.9       24:25.88         26       #436       WARNER, BROOKE       9       CLYMER-SHERM       7:54.5       24:30.92         27       #532       TROCKI, TEGHAN       10       FREWSBURG       7:56.8       24:38.01         28       #706       BENDEDTTO, MAE       9       MAPLE GROVE       8:17.6       25:42.41       22         29       #1314       FREATMAN, ABIGAIL       11       WILSON (SEC 6)       8:34.5       26:34.89       23         30       #962       PARISH, VICTORIA       10       WEST VALLEY       8:34.5       26:41.84       24         24       #839       ROWLAND, RYANN       8       RANDOLPH       8:40.3       26:52.80         33       #509       MARCHESE, LUCIANA       11       FRANKLINVILL       8:57.9       27:47.48         34       #837       OLEJNICZAK, LEAH       9       RANDOLPH       9:24.1       29:68.55				11	CLYMER-	-SHERM						8:15.	50	18
23       #430       NAINER, CATTERN       3 CETMERSHENN       7.43.8       23.37.00       20         24       #709       BRUNENAVS, ELLIE       8 MAPLE GROVE       7.47.0       24:07.48       21         25       #960       LECKEY, OLYMPIA       12       WEST VALLEY       7:52.9       24:25.88         26       #436       WARNER, BROOKE       9       CLYMER-SHERM       7:54.5       24:30.92         27       #532       TROCKI, TEGHAN       10       FREWSBURG       7:56.8       24:38.01         28       #706       BENDEDTTO, MAE       9       MAPLE GROVE       8:17.6       25:42.41       22         29       #1314       FREATMAN, ABIGAIL       11       WILSON (SEC 6)       8:34.5       26:34.89       23         30       #962       PARISH, VICTORIA       10       WEST VALLEY       8:34.5       26:41.84       24         24       #839       ROWLAND, RYANN       8       RANDOLPH       8:40.3       26:52.80         33       #509       MARCHESE, LUCIANA       11       FRANKLINVILL       8:57.9       27:47.48         34       #837       OLEJNICZAK, LEAH       9       RANDOLPH       9:24.1       29:68.55	22			12	WILSON	(SEC	6)							
25       #960 LECKEY, OLYMPIA       12 WEST VALLEY       7:52.9       24:25.88         26       #436 WARNER, BROOKE       9 CLYMER-SHERM       7:54.5       24:30.92         27       #532 TROCKI, TEGHAN       10 FREWSBURG       7:56.8       24:38.01         28       #706 BENEDETTO, MAE       9 MAPLE GROVE       8:17.6       25:42.41       22         29       #1314 FREATMAN, ABIGAIL       11 WILSON (SEC 6)       8:34.5       26:34.89       23         30       #962 PARISH, VICTORIA       10 WEST VALLEY       8:34.5       26:34.90       31         31       #556 GABEL, ALHANNA       11 GOWANDA       8:36.8       26:52.80         33       #509 MARCHESE, LUCIANA       11 FRANKLINVILL       8:57.9       27:47.48         34       #837 OLEJNICZAK, LEAH       9 RANDOLPH       9:13.6       28:36.16         35       #840 SMITH, SIERRA       11 RANDOLPH       9:25.7       29:13.64         37       #377 SAMSON, RACHEL       10 BARKER       9:36.8       29:47.93       25         38<#555 FARNER, KAILYN				0	CL THER.							8:57.0	56	20
26#436WARNER, BROOKE9CLYMER-SHERM7:54.524:30.9227#532TROCKI, TEGHAN10FREWSBURG7:56.824:38.0128#706BENEDETTO, MAE9MAPLE GROVE8:17.625:42.412229#1314FREATMAN, ABIGAIL11WLSON (SEC 6)8:34.526:34.892330#962PARISH, VICTORIA10WEST VALLEY8:34.526:34.9031#556GABEL, ALHANNA11GOWANDA8:36.826:41.842432#839ROWLAND, RYANN8RANDOLPH8:40.326:52.8033#509MARCHESE, LUCIANA11FRANKLINVILL8:57.927:47.4834#837OLEJNICZAK, LEAH9RANDOLPH9:13.628:36.1635#840SMITH, SIERRA11RANDOLPH9:24.129:08.5536#530HALLENBECK, OLIVIA10FREWSBURG9:25.729:13.6437#377SAMSON, RACHEL10BARKER9:36.829:47.932538#555FARNER, KAILYN12GOWANDA9:40.730:00.122639#374HARRIS, EVANGELINE10BARKER9:45.330:14.192740#961PARISH, MAGDELENA10WEST VALLEY9:50.830:31.2741#375PEACE, LILLIA11BARKER9:51.430:33.202842#554ELLIOTT, JAYLYNN10GOWAN				8	MAPLE C	GROVE						1:07.4	48	21
27#532TROCKI, TEGHAN10FREWSBURG7:56.824:38.0128#706BENEDETTO, MAE9MAPLE GROVE8:17.625:42.412229#1314FREATMAN, ABIGAIL11WILSON (SEC 6)8:34.526:34.892330#962PARISH, VICTORIA10WEST VALLEY8:34.526:34.902431#556GABEL, ALHANNA11GOWANDA8:36.826:41.842432#839ROWLAND, RYANN8RANDOLPH8:40.326:52.8033#509MARCHESE, LUCIANA11FRANKLINVILL8:57.927:47.4834#837OLEJNICZAK, LEAH9RANDOLPH9:13.628:36.1635#840SMITH, SIERRA11RANDOLPH9:24.129:68.5536#530HALLENBECK, OLIVIA10FREWSBURG9:25.729:13.6437#377SAMSON, RACHEL10BARKER9:36.829:47.932538#555FARNER, KAILYN12GOWANDA9:40.730:00.122639#374HARRIS, EVANGELINE10BARKER9:51.430:31.27740#961PARISH, MAGDELENA10WEST VALLEY9:50.830:11.2741#375PEACE, LILLIA11BARKER9:51.430:31.2742#554ELLIOTT, JAYLYNN10GOWANDA9:54.030:41.212943#1313CHASE, AURORA9 <td< td=""><td></td><td></td><td>-</td><td>12</td><td>WEST VA</td><td>ALLEY</td><td></td><td></td><td></td><td></td><td></td><td>1:25.8</td><td>88</td><td></td></td<>			-	12	WEST VA	ALLEY						1:25.8	88	
28       #706       BENEDETTO, MAE       9       MAPLE GROVE       8:17.6       25:42.41       22         29       #1314       FREATMAN, ABIGAIL       11       WILSON (SEC 6)       8:34.5       26:34.89       23         30       #962       PARISH, VICTORIA       10       WEST VALLEY       8:34.5       26:34.90         31       #556       GABEL, ALHANNA       11       GOWANDA       8:36.8       26:41.84       24         32       #839       ROWLAND, RYANN       8       RANDOLPH       8:40.3       26:52.80         33       #509       MARCHESE, LUCIANA       11       FRANKLINVILL       8:57.9       27:47.48         34       #837       OLEJNICZAK, LEAH       9       RANDOLPH       9:13.6       28:36.16         35       #840       SMITH, SIERRA       11       RANDOLPH       9:24.1       29:08.55         36       #530       HALLENBECK, OLIVIA       10       FREWSBURG       9:25.7       29:13.64         37       #377       SAMSON, RACHEL       10       BARKER       9:40.7       30:00.12       26         39       #374       HARIS, EVANGELINE       10       BARKER       9:51.4       30:31.27				9	CLYMER-	-SHERM						1:30.9	92	
29 #1314 FREATMAN, ABIGAIL       11 WILSON (SEC 6)       8:34.5       26:34.89       23         30 #962 PARISH, VICTORIA       10 WEST VALLEY       8:34.5       26:34.90         31 #556 GABEL, ALHANNA       11 GOWANDA       8:36.8       26:41.84       24         32 #839 ROWLAND, RYANN       8 RANDOLPH       8:40.3       26:52.80         33 #509 MARCHESE, LUCIANA       11 FRANKLINVILL       8:57.9       27:47.48         34 #837 OLEJNICZAK, LEAH       9 RANDOLPH       9:13.6       28:36.16         35 #840 SMITH, SIERRA       11 RANDOLPH       9:24.1       29:08.55         36 #530 HALLENBECK, OLIVIA       10 FREWSBURG       9:25.7       29:13.64         37 #377 SAMSON, RACHEL       10 BARKER       9:36.8       29:47.93       25         38 #555 FARNER, KAILYN       12 GOWANDA       9:40.7       30:00.12       26         39 #374 HARRIS, EVANGELINE       10 BARKER       9:45.3       30:14.19       27         40 #961 PARISH, MAGDELENA       10 WEST VALLEY       9:50.8       30:31.27       11         41 #375 PEACE, LILLIA       11 BARKER       9:51.4       30:33.20       28         42 #554 ELLIOTT, JAYLYNN       10 GOWANDA       9:54.0       30:41.21       29         43 #1313 CHASE, AURORA<												1:38.0	91	
32       #839 ROWLAND, RYANN       8 RANDOLPH       8:40.3       26:52.80         33       #509 MARCHESE, LUCIANA       11 FRANKLINVILL       8:57.9       27:47.48         34       #837 OLEJNICZAK, LEAH       9 RANDOLPH       9:13.6       28:36.16         35       #840 SMITH, SIERRA       11 RANDOLPH       9:24.1       29:08.55         36       #530 HALLENBECK, OLIVIA       10 FREWSBURG       9:25.7       29:13.64         37       #377 SAMSON, RACHEL       10 BARKER       9:36.8       29:47.93       25         38       #555 FARNER, KAILYN       12 GOWANDA       9:40.7       30:00.12       26         39       #374 HARRIS, EVANGELINE       10 BARKER       9:40.7       30:01.12       26         39       #374 HARRIS, EVANGELINE       10 BARKER       9:40.7       30:01.2       26         40       #961 PARISH, MAGDELENA       10 WEST VALLEY       9:50.8       30:31.27         41       #375 PEACE, LILIA       11 BARKER       9:51.4       30:33.20       28         42       #554 ELLIOTT, JAYLYNN       10 GOWANDA       9:54.0       30:41.21       29         43       #1313 CHASE, AURORA       9 WILSON (SEC 6)       10:11.4       31:35.20       30									8	:17.6	25	5:42.4	41	
32       #839 ROWLAND, RYANN       8 RANDOLPH       8:40.3       26:52.80         33       #509 MARCHESE, LUCIANA       11 FRANKLINVILL       8:57.9       27:47.48         34       #837 OLEJNICZAK, LEAH       9 RANDOLPH       9:13.6       28:36.16         35       #840 SMITH, SIERRA       11 RANDOLPH       9:24.1       29:08.55         36       #530 HALLENBECK, OLIVIA       10 FREWSBURG       9:25.7       29:13.64         37       #377 SAMSON, RACHEL       10 BARKER       9:36.8       29:47.93       25         38       #555 FARNER, KAILYN       12 GOWANDA       9:40.7       30:00.12       26         39       #374 HARRIS, EVANGELINE       10 BARKER       9:40.7       30:01.12       26         39       #374 HARRIS, EVANGELINE       10 BARKER       9:40.7       30:01.2       26         40       #961 PARISH, MAGDELENA       10 WEST VALLEY       9:50.8       30:31.27         41       #375 PEACE, LILIA       11 BARKER       9:51.4       30:33.20       28         42       #554 ELLIOTT, JAYLYNN       10 GOWANDA       9:54.0       30:41.21       29         43       #1313 CHASE, AURORA       9 WILSON (SEC 6)       10:11.4       31:35.20       30				11	WILSON	(SEC	6)		8	:34.5	26	5:34.8	39	23
32       #839 ROWLAND, RYANN       8 RANDOLPH       8:40.3       26:52.80         33       #509 MARCHESE, LUCIANA       11 FRANKLINVILL       8:57.9       27:47.48         34       #837 OLEJNICZAK, LEAH       9 RANDOLPH       9:13.6       28:36.16         35       #840 SMITH, SIERRA       11 RANDOLPH       9:24.1       29:08.55         36       #530 HALLENBECK, OLIVIA       10 FREWSBURG       9:25.7       29:13.64         37       #377 SAMSON, RACHEL       10 BARKER       9:36.8       29:47.93       25         38       #555 FARNER, KAILYN       12 GOWANDA       9:40.7       30:00.12       26         39       #374 HARRIS, EVANGELINE       10 BARKER       9:40.7       30:01.12       26         39       #374 HARRIS, EVANGELINE       10 BARKER       9:40.7       30:01.2       26         40       #961 PARISH, MAGDELENA       10 WEST VALLEY       9:50.8       30:31.27         41       #375 PEACE, LILIA       11 BARKER       9:51.4       30:33.20       28         42       #554 ELLIOTT, JAYLYNN       10 GOWANDA       9:54.0       30:41.21       29         43       #1313 CHASE, AURORA       9 WILSON (SEC 6)       10:11.4       31:35.20       30				10	WEST VA	ALLEY			8	:34.5	26			
33       #509       MARCHESE, LUCIANA       11       FRANKLINVILL       8:57.9       27:47.48         34       #837       OLEJNICZAK, LEAH       9       RANDOLPH       9:13.6       28:36.16         35       #840       SMITH, SIERRA       11       RANDOLPH       9:24.1       29:08.55         36       #530       HALLENBECK, OLIVIA       10       FREWSBURG       9:25.7       29:13.64         37       #377       SAMSON, RACHEL       10       BARKER       9:36.8       29:47.93       25         38       #555       FARNER, KAILYN       12       GOWANDA       9:40.7       30:00.12       26         39       #374       HARRIS, EVANGELINE       10       BARKER       9:45.3       30:14.19       27         40       #961       PARISH, MAGDELENA       10       WEST VALLEY       9:50.8       30:31.27         41       #375       PEACE, LILLIA       11       BARKER       9:51.4       30:33.20       28         42       #554       ELLIOTT, JAYLYNN       10       GOWANDA       9:54.0       30:41.21       29         43       #1313       CHASE, AURORA       9       WILSON (SEC 6)       10:11.4       31:35.20 <t< td=""><td></td><td></td><td></td><td>11</td><td>GOWANDA</td><td>4</td><td></td><td></td><td>8</td><td>:36.8</td><td>26</td><td></td><td></td><td>24</td></t<>				11	GOWANDA	4			8	:36.8	26			24
34       #837 OLEJNICZAK, LEAH       9 RANDOLPH       9:13.6       28:36.16         35       #840 SMITH, SIERRA       11 RANDOLPH       9:24.1       29:08.55         36       #530 HALLENBECK, OLIVIA       10 FREWSBURG       9:25.7       29:13.64         37       #377 SAMSON, RACHEL       10 BARKER       9:36.8       29:47.93       25         38       #555 FARNER, KAILYN       12 GOWANDA       9:40.7       30:00.12       26         39       #374 HARRIS, EVANGELINE       10 BARKER       9:50.8       30:14.19       27         40       #961 PARISH, MAGDELENA       10 WEST VALLEY       9:50.8       30:31.27         41       #375 PEACE, LILLIA       11 BARKER       9:51.4       30:33.20       28         42       #554 ELLIOTT, JAYLYNN       10 GOWANDA       9:54.0       30:41.21       29         43       #1313 CHASE, AURORA       9 WILSON (SEC 6)       10:11.4       31:35.20       30         44       #559 MOHAWK, LEA       12 GOWANDA       10:22.6       32:09.89       31									8	:40.3	26			
35       #840 SMITH, SIERRA       11 RANDOLPH       9:24.1       29:08.55         36       #530 HALLENBECK, OLIVIA       10 FREWSBURG       9:25.7       29:13.64         37       #377 SAMSON, RACHEL       10 BARKER       9:36.8       29:47.93       25         38       #555 FARNER, KAILYN       12 GOWANDA       9:40.7       30:00.12       26         39       #374 HARRIS, EVANGELINE       10 BARKER       9:45.3       30:14.19       27         40       #961 PARISH, MAGDELENA       10 WEST VALLEY       9:50.8       30:31.27         41       #375 PEACE, LILLIA       11 BARKER       9:51.4       30:33.20       28         42       #554 ELLIOTT, JAYLYNN       10 GOWANDA       9:54.0       30:41.21       29         43       #1313 CHASE, AURORA       9 WILSON (SEC 6)       10:11.4       31:35.20       30         44       #559 MOHAWK, LEA       12 GOWANDA       10:22.6       32:09.89       31														
37       #377       SAMSON, RACHEL       10       BARKER       9:36.8       29:47.93       25         38       #555       FARNER, KAILYN       12       GOWANDA       9:40.7       30:00.12       26         39       #374       HARRIS, EVANGELINE       10       BARKER       9:45.3       30:14.19       27         40       #961       PARISH, MAGDELENA       10       WEST VALLEY       9:50.8       30:31.27         41       #375       PEACE, LILLIA       11       BARKER       9:51.4       30:33.20       28         42       #554       ELLIOTT, JAYLYNN       10       GOWANDA       9:54.0       30:41.21       29         43       #1313       CHASE, AURORA       9       WILSON (SEC 6)       10:11.4       31:35.20       30         44       #559       MOHAWK, LEA       12       GOWANDA       10:22.6       32:09.89       31														
37       #377       SAMSON, RACHEL       10       BARKER       9:36.8       29:47.93       25         38       #555       FARNER, KAILYN       12       GOWANDA       9:40.7       30:00.12       26         39       #374       HARRIS, EVANGELINE       10       BARKER       9:45.3       30:14.19       27         40       #961       PARISH, MAGDELENA       10       WEST VALLEY       9:50.8       30:31.27         41       #375       PEACE, LILLIA       11       BARKER       9:51.4       30:33.20       28         42       #554       ELLIOTT, JAYLYNN       10       GOWANDA       9:54.0       30:41.21       29         43       #1313       CHASE, AURORA       9       WILSON (SEC 6)       10:11.4       31:35.20       30         44       #559       MOHAWK, LEA       12       GOWANDA       10:22.6       32:09.89       31									9	:24.1	29	9:08.	55	
38       #555       FARNER, KAILYN       12       GOWANDA       9:40.7       30:00.12       26         39       #374       HARRIS, EVANGELINE       10       BARKER       9:45.3       30:14.19       27         40       #961       PARISH, MAGDELENA       10       WEST VALLEY       9:50.8       30:31.27         41       #375       PEACE, LILLIA       11       BARKER       9:51.4       30:33.20       28         42       #554       ELLIOTT, JAYLYNN       10       GOWANDA       9:54.0       30:41.21       29         43       #1313       CHASE, AURORA       9       WILSON (SEC 6)       10:11.4       31:35.20       30         44       #559       MOHAWK, LEA       12       GOWANDA       10:22.6       32:09.89       31						JRG								
39       #374 HARRIS, EVANGELINE       10       BARKER       9:45.3       30:14.19       27         40       #961 PARISH, MAGDELENA       10       WEST VALLEY       9:50.8       30:31.27         41       #375 PEACE, LILLIA       11       BARKER       9:51.4       30:33.20       28         42       #554       ELLIOTT, JAYLYNN       10       GOWANDA       9:54.0       30:41.21       29         43       #1313       CHASE, AURORA       9       WILSON (SEC 6)       10:11.4       31:35.20       30         44       #559       MOHAWK, LEA       12       GOWANDA       10:22.6       32:09.89       31						_								
40       #961 PARISH, MAGDELENA       10       WEST VALLEY       9:50.8       30:31.27         41       #375 PEACE, LILLIA       11       BARKER       9:51.4       30:33.20       28         42       #554       ELLIOTT, JAYLYNN       10       GOWANDA       9:54.0       30:41.21       29         43       #1313       CHASE, AURORA       9       WILSON (SEC 6)       10:11.4       31:35.20       30         44       #559       MOHAWK, LEA       12       GOWANDA       10:22.6       32:09.89       31						4								
41       #375       PEACE, LILLIA       11       BARKER       9:51.4       30:33.20       28         42       #554       ELLIOTT, JAYLYNN       10       GOWANDA       9:54.0       30:41.21       29         43       #1313       CHASE, AURORA       9       WILSON (SEC 6)       10:11.4       31:35.20       30         44       #559       MOHAWK, LEA       12       GOWANDA       10:22.6       32:09.89       31														27
42       #554       ELLIOTT, JAYLYNN       10       GOWANDA       9:54.0       30:41.21       29         43       #1313       CHASE, AURORA       9       WILSON (SEC 6)       10:11.4       31:35.20       30         44       #559       MOHAWK, LEA       12       GOWANDA       10:22.6       32:09.89       31			-			ALLEY								
43 #1313 CHASE, AURORA       9 WILSON (SEC 6)       10:11.4       31:35.20       30         44 #559 MOHAWK, LEA       12 GOWANDA       10:22.6       32:09.89       31         Team Scores			-											
44 #559 MOHAWK, LEA     12 GOWANDA     10:22.6     32:09.89     31			-				- 1							
Team Scores						•	6)							
	44	#559	MUHAWK, LEA	12	GOWANDA	4			10	:22.6	32	2:09.8	59	31
		Team Scores												
											===== *6	===== *7	:=== *	===== 8 *9

Rank Team	Total	1	2	3	4	5	*6	*7	*8	*9
Total Time: 1:47:40.85	25	1	3	5	7	9	18	20		
Average: 21:32.17 2 MAPLE GROVE Total Time: 1:51:42.88 Average: 22:20.58	60	6	11	12	15	16	21	22		

ALDEN HIGH SCHOOL

### Results

### Event 709 Women 3.1 Mile Run CC CLASS A GIRL

Name	Year	School	Avg Mile	Finals	Н#	Point
Name esults - Women 1 BOGDAN, LILLIE 2 NAPOLEON, ANGELINA 3 GATTO, MIRANDA 4 BARLETTE, NOEL 5 BOWMAN, KYLIE 6 O'ROURKE, JILLIAN 7 AMERLINCK, BRIER 8 LEWIS, EMMA 9 HOUGHTON, KAILYN 10 ZUGELDER, SHANNON 11 MELNIK, KIRSTEN 12 O'LEARY, EMILIA 13 FISHER, CHLOE 14 SCHOENEMAN, CATHERINE 15 WIERER, HANNAH 16 PETERS, LILIANNA 17 FLIKKEMA, TESS 18 PACOULOUTE, ANNABELLE 19 BROWN, LUCY 20 GULLO, JULIA 21 LAZARZ, BROOKLYN 22 SMITH, AURORA 23 WOLFLEY, LILY 24 PODGORSKI, BROOKE 25 PRISET, EMILY 26 EVANS, EMMA 27 SERVIS, MIA 28 OWENS, HOPE 29 KUPCHANKO, MELIA 30 ROWE, MAKAYLA 31 HERMAN, ELLA 32 COLLINS, ASHLYN 33 ERSING, CATALENA 34 BUCK, ISABELLA 35 HARMONY, OLIVIA 36 CEDRO, SARA 37 MEIER, OLIVIA 38 SMITH, JORJA 39 LAWDENCE KASLA						
1 BOGDAN, LILLIE	10	FRONTIER	5:56.5	17:49.31	1	1
2 NAPOLEON, ANGELINA	12	ALLEGANY-LIMESTONE	5:57.6	17:52.76	10	2
3 GATTO, MIRANDA	12	NIAGARA-WHEATFIELD	6:09.8	18:29.15	1	3
4 BARLETTE, NOEL	11	ORCHARD PARK	6:12.2	18:36.59	1	4
5 BOWMAN, KYLIE	11	NEWFANE	6:21.0	19:02.81	10	5
6 O'ROURKE, JILLIAN	12	ORCHARD PARK	6:23.2	19:09.45	1	6
7 AMERLINCK, BRIER		WILLIAMSVILLE NORTH	6:27.4	19:22.22	1	7
8 LEWIS, EMMA	8	SOUTHWESTERN	6:27.7	19:23.12	10	8
9 HOUGHTON, KAILYN	9	EAST AURORA	6:29.2	19:27.45	10	9
LO ZUGELDER, SHANNON	9	STARPOINT	6:32.7	19:38.04	25	10
11 MELNIK, KIRSTEN	10	SPRINGVILLE-	6:33.1	19:39.19	10	11
12 O'LEARY, EMILIA	10	EAST AURORA	6:33.2	19:39.58	10	12
13 FISHER, CHLOE	12	FRONTIER	6:35.8	19:47.30	1	13
14 SCHOENEMAN, CATHERINE	10	EAST AURORA	6:40.3	20:00.64	10	14
5 WIERER, HANNAH	12	ORCHARD PARK	6:44.1	20:12.29	1	15
16 PETERS, LILIANNA	12	ALLEGANY-LIMESTONE	6:46.1	20:18.29	10	16
17 FLIKKEMA, TESS	10	CLYMER-SHERM	6:49.3	20:27.67	20	17
8 PACOULOUTE, ANNABELLE	10	STARPOINT	6:49.7	20:28.95	25	18
9 BROWN, LUCY		SOUTHWESTERN	6:50.7	20:31.87	10	19
O GULLO, JULIA	10	LANCASTER	6:50.8	20:32.22	1	20
1 LAZARZ, BROOKLYN		PIONEEB	6:51.0	20:32.94	2.5	21
2 SMITH, AURORA	12	HAMBURG	6:51.7	20:35.02	2.5	22
3 WOLFLEY, LILY	12	CLARENCE	6.53 2	20.39 41	1	23
24 PODGORSKI BROOKE	12	CLARENCE	6.53.3	20.39.80	1	24
5 PRISET EMILY	12	CLARENCE	6.55 5	20:35:00	2	25
26 EVANS EMMA	11	BARKER	6.55 6	20:46.68	20	25
27 SEDVIS MIN	12	CIADENCE	6.58 3	20:50.65	20	20
28 OWENS HODE	12	ENCE AUDODA	7.01 5	21.04.48	10	27
9 KUDCHANKO MELIA	a	WILLIAMQUILLE NODTH	7.01.3	21.04.40	2	20
O DOME MARAYIA	11	FRONTIED	7.02.4	21.07.04	2	30
1 UEDMAN ETTA	12	LANDIDC	7.02.7	21.07.93	25	31
2 COLLING ACHIVN	12	AMBURG	7:03.7	21.13 90	2J 11	30
2 COLLINS, ASHLIN	10	ALLEGANI-LIMESIONE	7:04.7	21:13.90	11	22
A DUCK TONDELLA	11	NEWFANE CLADENCE	7:05.1	21:15.15	1 T	22
E HADMONY OF THE	11	CLARENCE WEOR WALLEY	7:05.2	21:15.01	20	54
S HARMONI, ULIVIA	10	WEST VALLEI	7:05.7	21:17.08	20	25
NO CEDRU, SARA	11	IROQUOIS	7:06.1	21:10.13	20	35
7 MEIER, OLIVIA	11	WILLIAMSVILLE SOUTH	7:06.3	21:18.00	20	36
8 SMITH, JORJA 9 LAWRENCE, KASIA	10	KENMORE EAST	7:06.7	21:19.98	26	27
) LAWRENCE, NASIA	ΤU	LANCASIER	1.01.5	21.21.00	2	57
O DUGGAN, ELEXA		ALLEGANY-LIMESTONE				
1 BRADY, TEAGHAN						
2 CZEKANSKI, ANNABELLE	10	ORCHARD PARK	7:08.7	21:25.87	2	
3 AMERLINCK, KELSEY		WILLIAMSVILLE NORTH NIAGARA-WHEATFIELD	7:08.8	21:26.32	2	41
4 DESIDERIO, EMILY	7	NIAGARA-WHEATFIELD	/:09.1	21:27.10		42
		CLYMER-SHERM	7:09.8			43
6 KOSMOSKI, GRACE		LANCASTER		21:29.89		44
17 UEBELHOER, SIENNA			7:10.1			
8 HULME, SAMANTHA	12	EAST AURORA	7:10.1	21:30.04	11	
9 DAVIES, JILLIAN	10	NIAGARA-WHEATFIELD	7:10.1	21:30.16	3	47
OU WIERER, ALICE	9	ORCHARD PARK GOWANDA	7:10.6	21:31.56	3	48
51 HUDSON, CALIE	11	GOWANDA	7:11.2	21:33.53	20	49
52 SCHMITT, GRETA	10	HAMBIIDC	7:12.0	21:36.00	26	50

ALDEN HIGH SCHOOL

### Results

### .... Event 709 Women 3.1 Mile Run CC CLASS A GIRL

•	Evenc 709 Women 5.1
53	SWAN, LEIGHANNE
54	WANGELIN, LILY
55	DRENNAN, KEVINA
56	ASCONE, BELLA
	TROCKI, JADYN
	MCMAHON, PAIGE
	COULTER, LILLY
60	WOLFLEY, EVA
61	WALISZEWSKI, SOPHIA
	SNOWBERGER, AMANDA
	HAINES, PRESLEY
	JOHNSON, CAROLINE
65	TANSKI, GRACE
66	MALONEY, KATHERINE
67	CLASSER, PEYTON
	HOAK, EVELYN
	ODELL, HALEY
	JOWDY, MADELYNNE
72	MARTIN-LACAYO, SOLKI LUNDMARK, LEXI
	INGWERSEN, ELLA
	BOWERS, EMILY
	ELLISS, LILY
	BOHALL, LILY
70	GEIBEL, HAYDEN ZENTZ, SOPHIE
70	DORAN, KENNEDY
	WISNOSKI, ISABELLE
	ZACK, CARLY
	FODOR, GIULIANA
81	JENSEN, ALEXANDRA SAMSON, LYDIA
	SCHERER, FELICITY
	NUGENT, TAYLOR
	ZIMMERMAN, SYDNEY
	CENTNER, JORDYN
	BOGNER, ISABELLA
	WOOCK, MIKALA
91	ZUPO, MEGAN
	ROE, KENDAL
	TOWER, CHARLOTTE
	BAUER, MAYA
	SMALDINO, CLAIRE
	CHEN, JOLIN
97	STALKER, OLIVIA
	SPANITZ, AVA
	PASQUALE, ISABELLA
	FRONCZAK, ALEXIS
	ROWLAND, GRACYN
102	WAGNER, ELIZABETH
103	PIEGZA, ERIN
	RAGLOW-DEFRANCO, ELAINE
	WITUCKI, MEADOW
	FESMIRE, OLIVIA
	PEIRICK, ACADIA
	- ,

тте	Rull CC CLASS A GIRL				
12	CLYMER-SHERM EAST AURORA PLONEER	7:12.9	21:38.63	20	51
8	EAST AURORA	7:13.7	21:40.91	11	52
		7:13.7	21:40.91 21:40.98	25	53
11	WILLIAMSVILLE EAST	7:14.3	21:42.90	26	
			21:43.21		
11	WEST SENECA WEST	7:14.5	21:43.34	3	54
	ALLEGANY-LIMESTONE		21:44.43		
10	~	7:15.9	21:47.44	3	56
10	STARPOINT	7:15.9	21:47.44 21:47.59	26	57
12	NIAGARA-WHEATFIELD	7:17.3	21:51.75	3	58
	MAPLE GROVE		21:51.78		
	CLARENCE		21:53.99		
	HAMBURG		21:55.36		
	EAST AURORA	7.19 1	21.57 06	11	62
	WILLIAMSVILLE EAST	7.19.3	21:57.06 21:57.79	27	02
10		7.20 0	21:59.76	11	
11			22:00.67		63
	WILSON (SEC 6)		22:00.07		
	CLYMER-SHERM				
	SOUTHWESTERN	7.21.0	22:04.62	21 11	66
		7.21.9	22:05.44 22:05.72	11 21	67
11	WILSON (SEC 6) SILVER CREEK	7.21.9	22:05.72	10	07
			22:05.78		
			22:07.00		
12	NIAGARA-WHEATFIELD		22:09.10	3	70
11	GRAND ISLAND	1:23.1	22:10.89 22:13.90	27	71
12	LOCKPORT	7:24.7	22:13.90	3	
9	GRAND ISLAND LOCKPORT CLARENCE LANCASTER				
			22:17.33		
	EDEN		22:17.93		
	GRAND ISLAND	7:26.3	22:18.65	27	74
	BARKER	7:26.9	22:20.51 22:21.02	21	75
	AMHERST	7:27.0	22:21.02	27	76
	SWEET HOME		22:21.11		
			22:23.55		
	NEWFANE		22:24.30		
	SPRINGVILLE-	7:28.2	22:24.43	11	80
	BARKER	7:28.2	22:24.52 22:26.14	21	81
11	STARPOINT	7:28.8	22:26.14	28	82
12	WEST SENECA WEST			4	83
9	GRAND ISLAND	7:28.8	22:26.29	28	84
	LAKE SHORE	7:29.0		25	
	LAKE SHORE	7:29.1	22:27.29	26	
12	AMHERST	7:30.3	22:30.77	28	85
9	EDEN	7:31.7	22:35.05	12	86
9	IROQUOIS	7:32.9	22:38.61	26	87
10	NEWFANE	7:33.0	22:39.01	12	88
10	MARYVALE	7:33.4	22:40.14	26	89
9	RANDOLPH	7:33.5	22:40.41	21	
11	NIAGARA FALLS	7:34.0	22:41.80	4	90
12	AMHERST	7:34.3	22:42.70	28	91
12	NIAGARA-WHEATFIELD	7:34.3	22:42.77	4	92
8	LANCASTER	7:34.4	22:43.20	4	93
10	LEWISTON-PORTER	7:34.5	22:43.35	26	
10	PIONEER	7:34.6		26	94

ALDEN HIGH SCHOOL

Event 709 Women 3.1	Mile	Run CC CLASS A GIRL			
Event 709 Women 3.1 108 DEJOY, ANGELINA 109 SANELLI, ALEXIS 110 LAI, LIZZIE 111 WITMER, SYLVIA 112 FESSEL, EVALYN 113 PUPO, AUTUMN 114 BEUTLER, ISABELLA 115 KNIGHT, GABRIELLA 116 SHEEHY, ERIN 117 KAUR, GURMANN 118 PINEAU, HANNAH 119 MIKULSKI, SOPHIA 120 SHAH, SOHA 121 GARDNER, EVELYN 122 SHULZ, HANNAH 123 BROWN, GABY 124 BRACH, CHARLOTTE 125 LAWSON, RACHEL		LAKE SHORE	7:35.1	22:45.28	27
109 SANELLI, ALEXIS	9	ORCHARD PARK	7:35.2	22:45.43	4 95
110 LAI, LIZZIE	12	MAPLE GROVE	7:35.4	22:46.17	21 96
111 WITMER, SYLVIA	10	ALDEN	7:35.9	22:47.47	12 97
112 FESSEL, EVALYN	8	MAPLE GROVE	7:37.1	22:51.23	21 98
113 PUPO, AUTUMN	10	GOWANDA	7:37.6	22:52.57	21 99
114 BEUTLER, ISABELLA	10	FRONTIER	7:38.1	22:54.14	4 100
115 KNIGHT GABRIELLA	± 0 9	TAMESTOWN	7.38 4	22.55 20	4 101
116 SHEEHY ERIN	11	ALLEGANY-LIMESTONE	7.38.7	22:55.20	13 102
117 KAUR GURMANN	11	STARPOINT	7.39 0	22:55.96	29 103
118 DINFALL HANNAH	10	FDEN	7.39.5	22:50:50	13 104
119 MIKULSKI SOPHIA	10	ALDEN	7.40 4	22:00:20	12 105
120 SHAH SOHA	11	WILLIAMSVILLE NORTH	7.40.5	23.01.14	4 106
121 CADNED EVELVN	12	CITY HONORS SCHOOL	7.40.5	23.01.42	27
121 GARDNER, EVELIN	11	NEWEANE	7.41.0	23.03.00	13 107
122 DOWN CARY	12	MEMEANE WILLIAMQUILLE NODUU	7.41.5	23.04.33	1 1 0 9
124 DDACH CHADIOTTE	10	VILLIAMSVILLE NORTH	7.42.0	23.00.01	4 100 5 100
124 BRACH, CHARLOTTE	10	LANCACEED	7:42.3	23:06.05	5 IU9 E 110
125 LAWSON, RACHEL	10	LANCASTER	7:42.3	23:00.85	5 IIU
120 SCHAUB, MARIN	ΙI	IKUQUUIS	7:42.9	23:08.55	27 III 12 112
127 BRYANT, MARISSA	1.0	ROYALTON HARTLAND	7:42.9	23:08.60	13 112
128 PERRYMAN, ELLA	10	ORCHARD PARK	7:43.1	23:09.07	5 113
129 LAUBACKER, HANNAH	12	STARPOINT	/:43.4	23:10.01	29 114
130 WALL, KRISTINE	9	AKRON	7:43.5	23:10.35	12 115
131 SMITH, ARIEL	9	MEDINA	7:43.8	23:11.14	12
132 DURHAM, JULIE	11	DEPEW	1:44.5	23:13.36	12
133 PERSONS, TAYDEN	11	CLYMER-SHERM	7:45.2	23:15.50	22 116
134 SIEGMANN, SARA	12	NEWFANE	7:45.4	23:16.13	13 117
<ul> <li>124 BRACH, CHARLOTTE</li> <li>125 LAWSON, RACHEL</li> <li>126 SCHAUB, MARIN</li> <li>127 BRYANT, MARISSA</li> <li>128 PERRYMAN, ELLA</li> <li>129 LAUBACKER, HANNAH</li> <li>130 WALL, KRISTINE</li> <li>131 SMITH, ARIEL</li> <li>132 DURHAM, JULIE</li> <li>133 PERSONS, TAYDEN</li> <li>134 SIEGMANN, SARA</li> <li>135 WILSON, MELANIE</li> <li>136 SATTERLEE, AUDREY</li> <li>137 LENZ, GIA</li> <li>138 HAZELTON, AYNSLEY</li> </ul>	12	SILVER CREEK	7:45.7	23:17.01	14
136 SATTERLEE, AUDREY	11	GRAND ISLAND	7:47.1	23:21.23	29 118
137 LENZ, GIA	9	EDEN	7:47.3	23:21.74	14 119
<pre>138 HAZELTON, AYNSLEY 139 MESSORE, SAMANTHA 140 SCHULZ, LILY 141 MARIANI, MARA 142 PALUMBO, EMMA 143 BAGINSKI, KATHERINE 144 SCHRECENGOST, MYA 145 MALIK, YASMIN</pre>	11	TAPESTRY CHARTER	7:47.5	23:22.45	5
139 MESSORE, SAMANTHA	8	ORCHARD PARK	7:47.6	23:22.81	5
140 SCHULZ, LILY	12	LOCKPORT	7:47.9	23:23.51	5
141 MARIANI, MARA	12	WEST SENECA WEST	7:48.7	23:26.02	5 120
142 PALUMBO, EMMA	11	LANCASTER	7:49.3	23:27.67	5 121
143 BAGINSKI, KATHERINE	9	FRONTIER	7:50.3	23:30.84	5 122
144 SCHRECENGOST, MYA	12	EDEN	7:51.2	23:33.43	14 123
	10	WILLIAMSVILLE NORTH	7:52.4	23:37.19	5 124
145 SENTZ, EMILY	10	ALDEN			13 125
147 WAGNER, LYNDZIE		STARPOINT	7:52.6		29 126
148 LOCKWOOD, AMBER	12	SILVER CREEK	7:53.6	23:40.53	14
149 JOSEPH, RACHEL	11	GRAND ISLAND	7:54.3	23:42.63	29 127
150 WAGNER, CASSIDY	12	WILSON (SEC 6)	7:54.4	23:43.09	22 128
151 KOLB, HAYDEN	12	ALLEGANY-LIMESTONE	7:55.3	23:45.65	14 129
152 LONG, CASSIE	7	KENMORE WEST	7:56.6	23:49.55	6 130
153 KOLB, LINDSEY	12	ALLEGANY-LIMESTONE	7:57.4	23:52.06	15
154 HEARY, ALEXIS	11	HAMBURG	7:57.9	23:53.55	30 131
155 BISHOP, HANNAH	11	ALDEN	7:58.2	23:54.44	13 132
156 MAY, CHRISTINE	12	NIAGARA-WHEATFIELD	7:59.0	23:56.92	6
157 KRINER, CAITLYN		CLYMER-SHERM	7:59.3	23:57.66	22 133
158 COWART, AMAYAH		NIAGARA FALLS	7:59.4		
159 HILL, D'RAJENEA		NIAGARA FALLS	7:59.9		6 135
160 WOHLLEBER, AVA		STARPOINT	8:00.2		
161 STANCZYK, LILIANA		ROYALTON HARTLAND			
162 LEMBKE, MAEVE	12	AMHERST	8:00.7		

ALDEN HIGH SCHOOL

### Results

# ....Event 709 Women 3.1 Mile Run CC CLASS A GIRL

	Event 709 women 5.1					
163	SEVENSKI, AUBREY KOOPMAN, WHITLEY JETTER, NORA WRAY, JULIANA BRUNENAVS, ELLIE	8	TONAWANDA	8:01.8	24:05.13	13 138
164	KOOPMAN, WHITLEY	9	AKRON	8:02.0	24:05.91	13 139
165	JETTER, NORA	11	KENMORE EAST	8:02.1	24:06.06	30
166	WRAY, JULIANA	12	EDEN	8:02.3	24:06.78	15 140
167	BRUNENAVS, ELLIE	8	MAPLE GROVE	8:02.5	24:07.48	22 141
168	RODRIGUEZ-PEDRAZA, ELSA	10	NIAGARA FALLS	8:03.0	24:09.00	6 142
169	DABNEY, LONDON	8	KENMORE EAST	8:05.7	24:17.07	30
170	DABNEY, LONDON GILBERT, VALERIE KURTZHALTS, CASSIDY CAVANAGH, LEAH	10	PIONEER	8:05.9	24:17.55	27 143
171	KURTZHALTS, CASSIDY	9	GRAND ISLAND	8:06.4	24:19.01	30 144
172	CAVANAGH, LEAH	11	WILLIAMSVILLE NORTH	8:06.8	24:20.21	6 145
173	FORRESTEL, EMMA MARIE	11	AKRON	8:07.2	24:21.36	13 146
174	KOSEK, KALEIGHA	8	IROQUOIS	8:07.2	24:21.52	27 147
175	CAVANAGH, LEAH FORRESTEL, EMMA MARIE KOSEK, KALEIGHA LECKEY, OLYMPIA KUWIK, LUCY RODRIGUEZ, JULIANA BARTHOLOMEW, CLARA BORYNSKI, JAZMINE WARNER, BROOKE	12	WEST VALLEY	8:08.7	24:25.88	22
176	KUWIK, LUCY	9	FRONTIER	8:08.8	24:26.24	6 148
177	RODRIGUEZ, JULIANA	12	AKRON	8:08.9	24:26.57	14 149
178	BARTHOLOMEW, CLARA	9	WILLIAMSVILLE EAST	8:09.5	24:28.30	30
179	BORYNSKI, JAZMINE	11	AKRON	8:09.8	24:29.27	14 150
180	WARNER, BROOKE	9	CLYMER-SHERM	8:10.3	24:30.92	22
181	WARNER, BROOKE MARK, MADELINE DONOHUE, GRACE LIPA, EMMA HARRIS, OLIVIA TROCKI, TEGHAN	8	MEDINA	8:11.3	24:33.65	14
182	DONOHUE, GRACE	10	WEST SENECA WEST	8:11.7	24:34.89	6 151
183	LIPA, EMMA	10	AMHERST	8:12.4	24:37.14	30 152
184	HARRIS, OLIVIA	10	HUTCHINSON C	8:12.7	24:37.93	6 153
185	TROCKI, TEGHAN	10	FREWSBURG	8:12.7	24:38.01	22
186	CUDMORE, AMARIS	12	TAPESTRY CHARTER	8:12.7	24:38.04	6
187	SILSBY, SAMANTHA		ROYALTON HARTLAND	8:13.0	24:38.73	15 154
188	BOEHMER, SHONA	11	KENMORE WEST	8:13.4	24:39.97	7 155
189	CELIK, BERIN	12	GRAND ISLAND	8:13.5	24:40.37	31 156
190	CUDMORE, AMARIS SILSBY, SAMANTHA BOEHMER, SHONA CELIK, BERIN MONROE, AUBREY HAMILTON, NOLAH MILES, JULIA DECKER, RILEY JANIK, SOPHIA OHL, MARLEY NESBITT, GRACE ANSON, LEAH OSSONT, JILLIAN LUCE, BROOKE BIERY, ABIGAIL SIDARI, GINA GRIFFO, OLIVIA CLIFFORD, REBECCA	11	LOCKPORT	8:13.7	24:41.11	/
191	HAMIL'TON, NOLAH	10	JAMES'I'OWN	8:14.9	24:44.69	/ 15/
192	MILES, JULIA	1.0	ROYALTON HARTLAND	8:16.1	24:48.16	15 158
193	DECKER, RILEY	12	GRAND ISLAND	8:16.1	24:48.28	31 14 150
194	JANIK, SOPHIA	11	AKRON	8:16.2	24:48.46	14 159
195	OHL, MARLEY	11	SOUTHWESTERN	8:1/.1 0.17 E	24:51.05	16 160
107	NESBITT, GRACE	11	ALBION	0.17 7	24:52.28	14 101 21
100	ANSON, LEAH	ΤT	NORTH TONAWANDA	0.10 2	24:55.05	31 16 162
100	USSONI, JILLIAN	Q	EDEDONIA US	0.10.2	24:54.40	10 102
200	DIEDY ADICATI	11	NIACADA EALLO	0.10.2	24.54.49	7 164
200	SIDARI CINA	11	ALBION	8.19.1	24.50.17	15 165
201	CRIFFO OLIVIA	11	AMHERST	8.20 1	25.00 22	31 166
202	CLIFFORD, REBECCA	11	ALDEN	8:20.8	25:00.22	15 167
	CROSSLEY, MYAH		JAMESTOWN	8:20.9	25:02.59	
	KAPUSZCAK, KENDRA		SWEET HOME	8:22.6		
	BAKER-AUSTIN, FAITH		MEDINA	8:23.1	25:09.19	15
	DRAYER, JULIA		LANCASTER	8:23.9	25:11.65	7
	VEATCH, ABIGAIL		HAMBURG	8:24.0		, 31 170
	COURTNEY, AVA		CITY HONORS SCHOOL			28
	BROWNING, EMILY		TONAWANDA	8:26.1	25:18.24	15 171
	MANG, AUDREY		KENMORE WEST	8:28.4	25:24.94	7 172
	ZIMMER, TARYN		PIONEER	8:29.4		28 173
	SENALL, OLIVIA		AMHERST	8:30.1		31
	OLLES, MAGGIE		ALBION	8:31.5		16 174
	KAHN, HANA		IROQUOIS		25:42.03	
	BENEDETTO, MAE		MAPLE GROVE	8:34.2		
	ZAK, MADELYN		HAMBURG	8:35.5		31 177
	-					

ALDEN HIGH SCHOOL

### Results

### ....Event 709 Women 3.1 Mile Run CC CLASS A GIRL

Event /09 Women 3.1	Mile	RUN CC CLASS A GIRL			
218 ESPOSITO, EMMA 219 COLBURN, LUCY 220 WALENTYNOWICZ, BRYNNE 221 CIESLAK, CATHERINE 222 GIBSON, SIENNA 223 DELISLE, SOPHIA 224 HIRNER, VICTORIA 225 HEMPHILL, ETHE 226 SNYDER, LAURA 227 KELLEHER, ABIGAIL 228 KUJAWA, ABBY 229 DRAPER, SAMANTHA 230 ROBB, KALEY 231 FREATMAN, ABIGAIL 232 PARISH, VICTORIA 233 MOORE, MEGANNE 234 HAMILTON, LILIANA 235 KIEL, NORA 236 ANTOULINAKIS, CATHERINE	12	AKRON	8:36.0	25:47.76	16 178
219 COLBURN, LUCY	11	SOUTHWESTERN	8:37.1	25:51.10	16 179
220 WALENTYNOWICZ, BRYNNE	12	CITY HONORS SCHOOL	8:37.5	25:52.44	28
221 CIESLAK, CATHERINE	12	JFK BUFFALO	8:39.6	25:58.75	16
222 GIBSON, SIENNA	7	NEWFANE	8:39.7	25:58.83	16 180
223 DELISLE, SOPHIA	8	CITY HONORS SCHOOL	8:39.9	25:59.63	28
224 HIRNER, VICTORIA	10	JFK BUFFALO	8:40.0	25:59.85	17
225 HEMPHILL, ETHE	12	NIAGARA FALLS	8:41.6	26:04.75	7 181
226 SNYDER, LAURA	10	WILLIAMSVILLE NORTH	8:42.8	26:08.20	7
227 KELLEHER, ABIGAIL	12	WEST SENECA WEST	8:44.5	26:13.40	7 182
228 KUJAWA, ABBY	8	SPRINGVILLE-	8:47.2	26:21.62	16 183
229 DRAPER, SAMANTHA	9	LEWISTON-PORTER	8:49.4	26:27.93	29
230 ROBB, KALEY	11	FREDONIA HS	8:51.1	26:33.08	16 184
231 FREATMAN, ABIGAIL	11	WILSON (SEC 6)	8:51.7	26:34.89	22 185
232 PARISH, VICTORIA	10	WEST VALLEY	8:51.7	26:34.90	22
233 MOORE, MEGANNE	11	ALBION	8:52.3	26:36.88	16 186
234 HAMILTON, LILIANA	12	WEST SENECA WEST	8:52.4	26:36.99	8 187
235 KIEL, NORA	11	KENMORE WEST	8:52.9	26:38.57	8 188
236 ANTOULINAKIS, CATHERINE	11	WILLIAMSVILLE SOUTH	8:52.9	26:38.70	31 189
237 O'DELL, KATIE 238 GABEL, ALHANNA 239 KAISER CALLEN, MOSS 240 LASHER, CHLOE 241 RODRIGUES, ARIANNA 242 MCCANN, EMILY 243 ANDERSON CRACE	8	LOCKPORT	8:53.8	26:41.29	8
238 GABEL, ALHANNA	11	GOWANDA	8:54.0	26:41.84	23 190
239 KAISER CALLEN, MOSS	9	FREDONIA HS	8:54.2	26:42.62	17 191
240 LASHER, CHLOE	./	TONAWANDA	8:55.0	26:44.80	17 192
241 RODRIGUES, ARIANNA	9	DEPEW	8:55.4	26:45.96	17
242 MCCANN, EMILY	10	FREDONIA HS	8:56.5	26:49.26	17 193
243 ANDERSON, GRACE 244 DUFFY, ELIZABETH 245 ROWLAND, RYANN 246 MAHER, SULLIVAN	11	SOUTHWESTERN	8:56.6	26:49.82	17 194
244 DUFFY, ELIZABETH	12	NORTH TONAWANDA	8:56.9	26:50.62	31
245 ROWLAND, RYANN	8	RANDOLPH	8:57.6	26:52.80	23
246 MAHER, SULLIVAN	11	MARYVALE	8:58.8	26:56.28	29 195
246 MAHER, SULLIVAN 247 PRYLL, GLASYA 248 CARD, TRYNITI 249 BROWN, JABRE-YAH 250 RADICE, SOPHIA 251 LUTGEN, HANNAH 252 PALMER, TRINNITY 253 CARMEN, CLAIRE	10	FREDONIA HS	8:59.9	26:59.64	17 196 17 107
248 CARD, TRINITI	9	SOUTHWESTERN	9:00.4	27:UI.U3	1/ 19/
249 BROWN, JABRE-IAH	11	OLEAN CHEEM HOME	9:04.9	27:14.54	18 22 100
250 RADICE, SOPHIA	12	JAME CHONN	9:05.8	27.20 61	32 198 0 100
251 LUIGEN, MANNAM	12	JAMESIOWN	9:09.0	27:20.01	20
252 PALMER, TRINNITY	1 1	LARE SHORE	9:09.7	27:20.00	29
253 CARMEN, CLAIRE	11 11	FDANKI INVILLE SOULA	9:14.5	27:43.29	32 200
255 DUCINERI COFIA	10	OIEAN	9.15.9	27.47.40	2.5
255 ROCINSKI, SOFIA 256 JOHNSON EMMA	11	FDEN	9.10.1	27.40.10	17 201
254 MARCHESE, LUCIANA 255 RUCINSKI, SOFIA 256 JOHNSON, EMMA 257 KELLAR, ERIKA	11	ИОРТН ТОИРМАИРА	9.20.8	28.02 37	32
258 THOMPSON, NIAMH		NEWFANE	9:20.0	28:06.70	17
259 HENDERSON, MARLA		FREDONIA HS	9:22.3		18 202
260 LONG, BROOKE		SOUTHWESTERN	9:27.4		18 18
261 HELLWIG, ALLISON		FREDONIA HS	9:29.4		18 203
262 KHAN, MARLEE		KENMORE EAST	9:29.7		32
263 MITTNIGHT, ALLISON		WILLIAMSVILLE SOUTH		28:34.79	32 204
264 BIESINGER, TESSA		MEDINA	9:31.8		18
265 OLEJNICZAK, LEAH		RANDOLPH	9:32.1		23
•		HUTCHINSON C	9:32.3		8 205
267 PENDERS, JASMINE		DEPEW	9:37.4	28:51.97	18
268 MATHES, SHANIA		ALBION	9:42.0		18 206
269 SMITH, SIERRA		RANDOLPH	9:42.9		23
270 HALLENBECK, OLIVIA			9:44.6		23
271 LANG, AUDISTY		JAMESTOWN	9:44.9		8 207
272 WOODWARD, AUBREY		MARYVALE	9:45.0		29 208
,					

Total Time: 1:44:15.75 Average: 20:51.15

Total Time: 1:42:33.57 Average: 20:30.72

Total Time: 1:44:43.75 Average: 20:56.75

4 ALLEGANY-LIMESTONE

5 NIAGARA-WHEATFIELD

Section VI State Qualifier XC Championship - 11/4/2022

ALDEN HIGH SCHOOL

143 2 16 32 38 55 102 129

189 3 39 42 47 58 70 92

### Results

### ....Event 709 Women 3.1 Mile Run CC CLASS A GIRL

Event /09 women 5.1 Mi	ше	Run		122 .	A GIRL						
273 CASTILLO, OLIVIA	11	TONA	WANDA				9:46.6	2	29:19.7	6 19	209
273 CASTILLO, OLIVIA 274 SAMSON, RACHEL 275 RODRIGUEZ, CAMILA 276 MYERS, JADYN 277 GRIMALDI, ALEXA	10	BARK	ER				9:56.0	2	29:47.9	3 23	210
275 RODRIGUEZ, CAMILA	10	MARY	VALE				9:56.3	2	29:48.8	5 29	211
276 MYERS, JADYN	11	WILL	IAMSVI	LLE	SOUTH	1	9:57.4	2	29:51.9	4 32	212
277 GRIMALDI, ALEXA	10	TONA	WANDA			1	9:58.1	2	29:54.1	8 19	213
278 GENERAL, KYLA	11	HUTC	HINSON	С			9:58.4	2	29:55.0	6 8	214
279 KIELBASA, TESSA	9	SWEE	T HOME				9:59.6	2	29:58.6	6 32	215
280 FARNER, KAILYN	12	GOWA	NDA			10	0:00.1		30:00.1		
281 HARRIS, EVANGELINE	10	BARK	ER			10	0:04.8		30:14.1		
282 CHEN, NICOLE	11	SWEE	T HOME			10	0:05.4	3	30 <b>:</b> 16 <b>.</b> 1	0 32	218
283 PARISH, MAGDELENA	10	WEST	VALLE	Y		10	0:10.5	3	30:31.2	7 23	5
284 PEACE, LILLIA						10	0:11.1	3	30:33.2	0 24	219
285 ELLIOTT, JAYLYNN	10	GOWA	NDA			10	0:13.8	3	30:41.2	1 24	220
286 WILCON MIDANDA	11	FATC	ONFD			10	0:14.6	3	30:43.5	7 19	)
287 HOLLISTER, SYDNEY							0:14.6	3	30 <b>:</b> 43.5	9 18	3
288 BOGDANETS, JESSICA							0:19.1	-	30 <b>:</b> 57.1	2 18	3
289 SPRAGUE, NORALEE						10	0:21.5		31:04.4		
290 TARTICK, AMANDA	8	SPRI	NGVILL	Е-		10	0:24.1	-	31:12.1	7 19	222
291 CHASE, AURORA	9	WILS	ON (SE	C 6)			0:31.8		31:35.2		
292 MOHAWK, LEA	12	GOWA	NDA			10	0:43.3	3	32:09.8	9 24	224
		FALC	ONER			10	0:55.0	3	32:44.9	7 19	)
294 ORTOLANO, KALEIGHA	10	MARY	VALE			1	1:34.0	-	34:41.7	4 30	225
295 SANCHEZ, GLORIANA	10	DUNK	IRK			12	2:27.3	3	37:21.7	7 30	)
296 SIDDIQUI, LINA	12	HUTC	HINSON	С		12	2:34.8	3	37 <b>:</b> 44.3	8 8	226
297 BISWA, PRAMITA	12	HUTC	HINSON	С		1	3:00.8	3	39:02.3	7 8	227
298 PAW, EH THA GAY	11	HUTC	HINSON	С					39 <b>:</b> 11.5	1 8	228
299 SOE, MAH NER	12	HUTC	HINSON HINSON HINSON	С		1	3:30.6	4	10:31.7	9 9	229
		-	am Sco								
Rank Team			1				5				*9
			=====	====		====	=	====		=====	===
Results - Women		1 0 0	0	10	1 /	0.0	10	F 0	60		
1 EAST AURORA		109	9	12	14	28	46	52	62		
Total Time: 1:41:42.19											
Average: 20:20.44		110	4	~	1 -	4.0	4.0	0 5	110		
2 ORCHARD PARK		τīЗ	4	6	15	40	48	95	113		
Total Time: 1:40:55.76											
Average: 20:11.16		1 0 0	0.0	0.4	0.5	07	2.4	5.0	6.0		
3 CLARENCE		133	23	24	25	27	34	56	60		

# Section VI State Qualifier XC Championship - 11/4/2022 ALDEN HIGH SCHOOL

	Event 709	Women 3.1 Mile	Run	CC CI	ASS A	GIR	L			
	CLYMER-SHERM		239	17	43	51	63	65	116	133
0	Total Time:		200	± /	15	51	00	00	110	100
	Average:									
7	LANCASTER		266	20	37	44	72	93	110	121
	Total Time:	1:48:24.50			•					
	Average:									
8	FRONTIER		266	1	13	30	100	122	148	
	Total Time:	1:45:09.52								
	Average:	21:01.91								
9	STARPOINT		270	10	18	57	82	103	114	126
	Total Time:	1:47:17.68								
	Average:	21:27.54								
10	WILLIAMSVILL	E NORTH	291	7	29	41	106	108	124	145
	Total Time:	1:48:03.01								
	Average:	21:36.61								
11	HAMBURG		295	22	31	50	61	131	170	177
	Total Time:	1:49:10.95								
	Average:	21:50.19								
12	NEWFANE		312	5	33	79	88	107	117	180
	Total Time:	1:48:25.58								
	Average:	21:41.12								
13	MAPLE GROVE		390	59	68	69	96	98	141	176
	Total Time:	1:51:42.88								
	Average:	22:20.58								
14	IROQUOIS		425	35	45	87	111	147	175	
	Total Time:									
	Average:									
15	SOUTHWESTERN		432	8	19	66	160	179	194	197
	Total Time:									
	Average:	22:32.52								
16	AMHERST		467	76	78	85	91	137	152	166
	Total Time:									
	Average:			- 1		~ .		105		450
17	GRAND ISLAND		474	71	74	84	118	127	144	156
	Total Time:									
1.0	Average:	22:47.94	101	0.1	F 0	0.4	1 4 0	1 7 0		
18	PIONEER	1 54 42 00	484	21	53	94	143	173		
	Total Time:	1:54:43.08 22:56.62								
10	Average:	22:30.62	505	70	06	104	110	100	140	201
19	EDEN	1. 54.46.41	505	73	86	104	119	123	140	201
		1:54:46.41 22:57.29								
20	WEST SENECA		590	54	83	120	151	100	187	
20		1:58:23.89	590	54	00	120	TUT	102	107	
		23:40.78								
21	BARKER	23.40.70	609	26	75	81	210	217	219	
21		2:05:33.83	000	20	/ 5	01	210	211	219	
	Average:									
22	ALDEN	20.00.11	626	97	105	125	132	167		
22	Total Time:	1:58:22.63	020	51	100	120	102	107		
		23:40.53								
23	NIAGARA FALL		665	90	134	135	142	164	181	
	Total Time:			20						
	Average:									
	) - •									

### **ALDEN HIGH SCHOOL**

Event 709 Women 3.1 Mile	Run	сс сі	LASS A	A GIR	L			
24 WILSON (SEC 6)	667	64	67	128	185	223		
Total Time: 2:06:03.36								
Average: 25:12.68								
25 AKRON	699	115	139	146	149	150	159	178
Total Time: 2:00:33.46								
Average: 24:06.70								
26 SPRINGVILLE-GRIFFITH INST	717	11	80	183	221	222		
Total Time: 2:10:41.87								
Average: 26:08.38								
27 ROYALTON HARTLAND	722	112	136	154	158	162		
Total Time: 2:01:31.72								
Average: 24:18.35								
28 KENMORE WEST	754	109	130	155	172	188		
Total Time: 2:03:39.68								
Average: 24:43.94								
29 GOWANDA	774	49	99	190	216	220	224	
Total Time: 2:11:49.27								
Average: 26:21.86								
30 JAMESTOWN	832	101	157	168	199	207		
Total Time: 2:09:25.58								
Average: 25:53.12								
31 WILLIAMSVILLE SOUTH	841	36	189	200	204	212		
Total Time: 2:14:07.38								
Average: 26:49.48								
32 SWEET HOME	877	77	169	198	215	218		
Total Time: 2:15:00.80								
Average: 27:00.16								
33 ALBION	892	161	165	174	186	206		
Total Time: 2:11:06.47								
Average: 26:13.30								
34 TONAWANDA	923	138	171	192	209	213		
Total Time: 2:15:22.11								
Average: 27:04.43								
35 FREDONIA HS	927	163	184	191	193	196	202	203
Total Time: 2:11:59.09								
Average: 26:23.82								
36 MARYVALE	928	89	195	208	211	225		
Total Time: 2:23:21.99								
Average: 28:40.40	1005	1 - 0	0.0 -	01.1	000	007	000	000
	1025	153	205	214	226	227	228	229
Total Time: 2:39:56.46								
Average: 31:59.30								

ALDEN HIGH SCHOOL

### Results

	Name		School				
1	alts - Men BERTOLA, JOSEPH BOGDAN, CAMERON KELLY, ROAN ZHANG, JEFF RUNG, OWEN VERBOSKY, ETHAN REID, THOMAS HOLDEN, NOAH ALLEE-CASTRO, MASON BETBUS, BENJAMIN	12	ORCHARD PARK	5:23.8	16:11.36	1	1
2	BOGDAN, CAMERON	12	FRONTIER	5:25.3	16:15.67	1	2
3	KELLY, ROAN	11	RANDOLPH	5:27.7	16:22.84	24	3
4	ZHANG, JEFF	12	CLARENCE	5:32.6	16:37.82	1	4
5	RUNG, OWEN	11	EAST AURORA	5:34.2	16:42.58	11	5
6	VERBOSKY, ETHAN	9	MAPLE GROVE	5:34.5	16:43.52	24	6
7	REID, THOMAS	12	LANCASTER	5:35.0	16:44.97	1	7
8	HOLDEN, NOAH	11	CLARENCE	5:36.9	16:50.64	1	8
9	ALLEE-CASTRO, MASON	12	BARKER	5:37.9	16:53.66	24	9
10	BETRUS, BENJAMIN	11	ORCHARD PARK	5:42.0	17:05.97	1	10
11	PETERSON, HENRY	8	CITY HONORS SCHOOL	5:42.1	17:06.13	31	11
12	STINNER, MAX	10	KENMORE WEST	5:42.9	17:08.50	1	12
13	ALLEE-CASTRO, MASON BETRUS, BENJAMIN PETERSON, HENRY STINNER, MAX LEWIS, NATE STRASSER, MATTHEW BLAKE, THOMAS BRETH, MICHAEL SDATEDICO DEVTON	12	SOUTHWESTERN	5:43.1	17:09.29	18	13
14	STRASSER, MATTHEW	12	ALDEN	5:43.6	17:10.78	11	14
15	BLAKE, THOMAS	11	ORCHARD PARK	5:44.2	17:12.49	1	15
16	BRETH, MICHAEL	12	ORCHARD PARK	5:44.3	17:12.75	1	16
18	MORRIS, SIDNEY	12	KENMORE EAST	5:45.4	17:16.21	31	18
19	MORRIS, SIDNEY FAULK, TREY FEIDER, GAGE VANDERLIP, RYAN RUSSO, PHILLIP	11	SOUTHWESTERN	5:45.6	17:16.77	18	19
20	FEIDER, GAGE		ALDEN	5:45.7	17:16.84	11	20
21	VANDERLIP, RYAN	11	WEST SENECA WEST	5:45.8	17:17.20		21
22	RUSSO, PHILLIP	10	CLARENCE	5:45.8	17:17.35	2	22
23	RAUTENSTRAUCH, HUNTER	11	WEST SENECA WEST	5:46.7	17:20.00	2	23
2.4	FEIDER, EVAN		ALDEN	5:47.3	17:21.66	11	2.4
2.5	RUBLE, JAYDAN	10	WILSON (SEC 6)	5:47.5	17:22.42	2.4	2.5
26	RAUTENSTRAUCH, HUNTER FEIDER, EVAN RUBLE, JAYDAN RANALLETTA, NICO FEIDER, CALEB KNIGHT, MAXWELL FRASER, SHANE DIAZ, JUVENAL ZWALD, TYLER FRANCE, MAREK CORNELL, GRANT FARRELL, GAVIN KENT, CODY OLSEN, OWEN TEZAK, RYAN	10	CLARENCE	5.47 8	17.23.22	2	26
27	FEIDER, CALEB	±0 9	ALDEN	5.49 1	17.27 06	11	27
28	KNIGHT, MAXWELL	11	TAMESTOWN	5.49 7	17.28 90	2	28
29	FRASER, SHANE	10	EAST AURORA	5.50 5	17.31 32	11	29
30	DIAZ, JUVENAL	11	FREWSBURG	5.51 2	17.33 57	24	30
31	ZWALD, TYLER	10	TAMESTOWN	5.51 5	17.34 34	2	31
32	FRANCE, MAREK	12	WILLIAMSVILLE EAST	5.51 6	17.34 75	31	32
33	CORNELL GRANT	9	FRANKLINVILL	5.52 4	17.37 15	24	52
34	FARRELL GAVIN	11	STARPOINT	5.52.9	17.38 67	31	33
35	KENT CODY		FREWSBURG	5.52.2	17.39.79	24	34
36	OLSEN OWEN	g	AMHERST	5.53.6	17.40 59	21	35
30	TEZAK, RYAN	12	NIAGARA FALLS	5.52.0	17.40.35	2	36
38	FISHER COLETON	11	ORCHARD PARK	5.54 7	17.43 98	2	37
30 39	FISHER, COLETON CURIEL, RICKY	10	CLARENCE	5.55 0	17.43.90	2	38
10	KRAMER, JOSEPH	12	WILLIAMQUILLE EAGT	5.55 5	17.44.77	21	30
	BARBER, MICAH			5:55.7			
	JACHLEWSKI, NATHAN						
42	MIUNIOFEVI VDIETODUED	11	WESI SENECA WESI	5.59.0	17.50.90	21	41
ч ) Л Л	REANCATO CHARITE	10	CLARENCE	5.59.1	17.57.15	2	13
-1-1 / 5	MIHALLOFSKI, KRISTOPHER BRANCATO, CHARLIE KRENZER, TRENTON	0 T ()	CRUCINCE	J.J.J.T 5.50 0	17.57 £1	∠ 11	ч.) Л.Л
4 D A C	HALLBERG, STEPHEN	0 1 1	INMESTORN	5.50 2	17.57.01	τ τ τ	44 15
	COSTELLO, DANIEL						
48	WIEDEMAN, MASON	12	LAST AUKUKA	6:UU.U	10.00 10	11	
49	LESCH, ADAM BECKER, BLAYZE CASWELL, OWEN	12	FREDUNIA HS	6:00.1	18:00.10 18:00.63	11	48
50	BECKER, BLAYZE		LAKE SHORE	6:00.3	18:00.63	31	49 50
							L ()

ALDEN HIGH SCHOOL

### Results

•	Event 705 Men 3.1 Mi	le Ru	in CC CLASS A BOYS				
53	HATTON, FELIX	10	CITY HONORS SCHOOL	6:02.1	18:06.11	32	52
54	VALLELY, MCKEAN	12	LANCASTER				
55	BALFE, SEBASTIAN	12	AMHERST	6:02.3	18:06.91	32	54
56	WINIEWICZ, LIAM	12	ORCHARD PARK	6:03.8	18:11.34	3	55
57	WINIEWICZ, LIAM BROWN, DONAVIN DUNNEWOLD, LUCAS FAY, LUKE LUKASIK, TIMOTHY	10	SOUTHWESTERN	6:04.0	18:11.85	18	56
58	DUNNEWOLD, LUCAS	11	CLYMER-SHERM	6:04.0	18:11.86	24	57
59	FAY, LUKE	9	BARKER	6:04.5	18:13.33	25	58
60	LUKASIK, TIMOTHY	10	STARPOINT	6:04.7	18:13.99	32	59
61	PETERSON-VOLZ, LUCAS	11	OLEAN	6:05.0	18:14.79	11	
62	LUKASIK, TIMOTHY PETERSON-VOLZ, LUCAS KUDLA, ANTHONY PAYNE, FRANKLIN GLYNN, ALEX MORAN, AIDEN FREEBURG, NOAH	11	ALDEN	6:05.1 6:05.3 6:06.1 6:06.9	18:15.31	12	60
63	PAYNE, FRANKLIN	10	STARPOINT	6:05.3	18:15.81	32	61
64	GLYNN, ALEX	11	OLMSTED	6:06.1	18:18.26	18	
65	MORAN, AIDEN	9	LOCKPORT	6:06.9	18:20.48	3	62
66	FREEBURG, NOAH	12	CLARENCE	6:07.0	18:20.92	3	63
67	KOCH, NICHOLAS RIZZO, MATTHEW JONES, JOEY-DANE STUFF, DYLAN MOHAMED, XAVIER SHULL, DREW	11	HAMBURG	6:07.1	18:21.24	32	64
68	RIZZO, MATTHEW	12	WILLIAMSVILLE SOUTH	6:07.2	18:21.36	32	65
69	JONES, JOEY-DANE	10	WILSON (SEC 6)	6:07.3	18:21.83	25	66
70	STUFF, DYLAN	12	KENMORE WEST	6:08.3	18:24.83	3	67
71	MOHAMED, XAVIER	11	WEST SENECA WEST	6:08.3	18:24.91	3	68
72	SHULL, DREW	12	GOWANDA	6:08.8	18:26.31	25	69
74	CORNELL, BEN	12	MAPLE GROVE	6:09.7	18:28.97	25	71
75	KAUTZMAN, SAM	11	SOUTHWESTERN	6:09.8	18:29.17	18	72
76	DONOVAN, DAWSON	12	BARKER	6:09.8	18:29.20	25	73
77	SVENSON, LUKAS	11	SOUTHWESTERN	6:10.3	18:30.79	18	74
78	CORNELL, BEN KAUTZMAN, SAM DONOVAN, DAWSON SVENSON, LUKAS NEUDECK, JOHN	11	HAMBURG	6:10.5	18:31.26	32	75
./9	TYREE, CONOR	10	KENMORE WEST	6:11.1	18:33.32	3	76
80	TYREE, CONOR REED, SHAWN OLSON, BENJAMIN CIRAOLO, VINCENT TWOGUNS, JAYSON KOSHI, GALLA STANFORD, JACK GROVER, ZEPHRYM WIEDEMAN, DAMIAN WHITTEMORE, ALAN BOZEK, EVAN BOVE, BRENDEN	11	LOCKPORT	6:11.3	18:33.68	4	
81	OLSON, BENJAMIN	10	STARPOINT	6:11.5	18:34.49	32	78
82	CIRAOLO, VINCENT	12	NIAGARA-WHEATFIELD	6:11.7	18:34.97	4	79
83	TWOGUNS, JAYSON		GOWANDA	6:12.9	18:38.70	25	80
84	KOSHI, GALLA	10	HUTCHINSON C	6:13.0	18:38.88	4	0.1
85	STANFORD, JACK	1 U	WILLIAMSVILLE NORTH	6:13.1	10.20 52	22	81
00	GROVER, ZEPHRIM	11	SWEET HOME	6:13.2	18:39.52	10	8Z
0/	WIEDEMAN, DAMIAN	10	LAST AURORA	6.12.0	10:39.99	22	00
00	NATIIEMORE, ALAN	10	NODUL TONAWANDA	6.14 0	10:41.04	22	04
90	DOZER, EVAN	10	TROOLOTS	6.14.0	18.41.05	23	96
90	BOVE, BRENDEN MERCADO, EDWARD PRUETZ, ADAM	12	TROQUOIS	6.14.5	18.43.40	<u>з</u> з л	87
92	PRIETZ ADAM	11	ALDEN	6.15 1	18.45.17	12	88
92	SANDOLFINI, NOAH		BARKER	6.16 0	18:47.80	25	89
94	HODGES, JONATHAN		KENMORE WEST	6:16.0 6:16.0	18:47.83		
95	PREISCH, AIDAN	11	STARPOINT		18:48.23		91
	DESIDERIO, CHRISTOPHER					4	
	FOXVOG, KEEGAN						93
			NIAGARA-WHEATFIELD			4	
99	KRUGER, IAN HULME, PAUL SENEY, ALEXANDER DUNNING, LIAM		EAST AURORA				95
100	SENEY, ALEXANDER	12	AMHERST	6:17.0 6:17.1	18:51.17	33	
101	DUNNING, LIAM	8	LANCASTER	6:17.1	18:51.27		
102	O'DELL, ANDREW	11	LOCKPORT	6:17.7			
	BRADY, TIERNAN						
	POWLEY, JEROME				18:54.06		
105	ADNONE INCAS	a	TAMESTOWN	6:18.1	18:54.13	5	101
106	TOUMA, JOHNATHAN	10	NIAGARA FALLS	6:18.3	18:54.13 18:54.63	5	102
	COLE, MATTHEW	12	ALDEN	6:18.5	18:55.30		

ALDEN HIGH SCHOOL

### Results

•	Event /05 Men 3.1 Mil	ек	un CC CLASS A BOIS			
107	HORSCHEL, TYLER SANTIGO, WILLJARIEL CORNWELL, EVAN PITTS, XANDER ZIELINSKI, ANDREW BOLEN, CHASE BOUTILLETTE, CAVAN THARNISH, JACK COLLINS, NOAH SEVERANCE, XAVIER GUILAMO, LUIS ASHBAUGH, JOSHUA MOHAWK, DUSTIN	11	EDEN	6:18.5	18:55.30	18 103
109	SANTIGO, WILLJARIEL	11	DUNKIRK	6:18.5	18:55.40	33 105
110	CORNWELL, EVAN	12	LANCASTER	6:18.7	18:55.92	5 106
111	PITTS, XANDER	11	FREWSBURG	6:18.9	18:56.58	25 107
112	ZIELINSKI, ANDREW	12	HAMBURG	6:19.1	18:57.28	33 108
113	BOLEN, CHASE	10	GOWANDA	6:19.3	18:57.86	25 109
114	BOUTILLETTE, CAVAN	10	OLEAN	6:19.8	18:59.19	12
115	THARNISH, JACK	10	WEST VALLEY	6:19.9	18:59.62	26 110
116	COLLINS, NOAH	12	FREWSBURG	6:20.0	18:59.88	26 111
117	SEVERANCE, XAVIER	9	NIAGARA-WHEATFIELD	6:20.2	19:00.53	5 112
118	GUILAMO, LUIS	9	EAST AURORA	6:20.7	19:01.93	12 113
119	ASHBAUGH, JOSHUA	8	MAPLE GROVE	6:20.8	19:02.19	26 114
120	MOHAWK, DUSTIN BROWN, CONNOR NICKOLAI, LONDON JOHNSON, KADEN	9	GOWANDA	6:21.0	19:02.90	26 115
121	BROWN, CONNOR	10	WILLIAMSVILLE NORTH	6:21.2	19:03.48	5 116
122	NICKOLAI, LONDON		LAKE SHORE	6:21.3	19:03.92	33 117
123	JOHNSON, KADEN	12	LEWISTON-PORTER	6:22.1	19:06.10	33 118
124	MILLER, ZACHARY	10	FRONTIER	6:22.1	19:06.12	5 119
125	PATERNOSH, CAMERON	11	FREDONIA HS	6:22.5	19:07.42	12 120
126	KEEFE, NATHAN MAY, SAM LODOVICO, VINCENT STEVENS, HA'TSLHGAHDO:D	9	FREDONIA HS	6:23.2	19:09.34	12 121
127	MAY, SAM	12	GRAND ISLAND	6:23.3	19:09.71	33 122
128	LODOVICO, VINCENT	10	NIAGARA FALLS	6:23.4	19:10.17	5 123
129	STEVENS, HA'TSLHGAHDO:D	10	GOWANDA	6:23.5	19:10.48	26 124
130	ARMITAGE, NOLAN	11	STARPOINT	6:23.7	19:11.06	33 125
131	COOK, SULLIVAN	10	HAMBURG	6:24.0	19:11.73	34 126
132	WALTERS, KENJI	11	SOUTHWESTERN	6:24.0	19:12.00	18 127
133	WILSON, DEVON	10	LOCKPORT	6:24.7	19:14.11	5 128
134	CLARK, LEO	10	LEWISTON-PORTER	6:24.8	19:14.35	34 129
135	COOK, SULLIVAN WALTERS, KENJI WILSON, DEVON CLARK, LEO WILSON, MASON	10	GOWANDA	6:24.9	19:14.59	26 130
136	REDEYE, ALEX HARDING, AUSTIN LAWRIE, LUCAS CLEVELAND, COLTON HOAK, GUS TICEN, ELLIOTT ZUBA, CARSON DAVIES, CARSON BINKLEY, JADEN GAVACS, JOSEPH JONES, RYDER KANNISTO, ANDRE CIMATO, ALBERT	12	ALLEGANY-LIMESTONE	6:25.0	19:14.75	18
137	HARDING, AUSTIN		SOUTH PARK	6:25.1	19:15.11	34
138	LAWRIE, LUCAS	11	DUNKIRK	6:25.1	19:15.25	34 131
139	CLEVELAND, COLTON	11	AKRON	6:25.9	19:17.59	12 132
140	HOAK, GUS	10	EAST AURORA	6:26.1	19:18.10	13 133
141	TICEN, ELLIOTT	9	EAST AURORA	6:26.1	19:18.16	13
142	ZUBA, CARSON	9	LANCASTER	6:26.7	19:20.05	6 134
143	DAVIES, CARSON	10	NIAGARA-WHEATFIELD	6:27.2	19:21.58	6 135
144	BINKLEY, JADEN	11	FALCONER	6:27.4	19:21.97	13 136
145	GAVACS, JOSEPH	11	NIAGARA-WHEATFIELD	6:27.5	19:22.32	6 137
146	JONES, RYDER	10	MEDINA	6:27.8	19:23.23	13 138
14/	KANNISTO, ANDRE	10 11	EDEN	6:27.9	19:23.48	19 139
	CIMATO, ALBERT CANTIE, PARKER		BARKER IROOUOIS	6:28.3 6:29.0		
			~			
	STONE, DAWSON		AKRON	6:29.4	19:27.97	
	LODOVICO, LOUIS			6:29.6 6:29.9		6 143 26 144
	KELLY, RHYS			6:29.9 6:30.2		
	HAGELIN, AYDEN					
	LILLEY, HUNTER MCCLAIN, MARLON			6:30.9		6 146 19
				6:31.7 6:31.7		19 6 147
	GEORGE, ZACH		FRONTIER		19:35.02	
	BECK, LUCAS TRIPLET, LUKE		WILLIAMSVILLE SOUTH DEPEW	6:32.1 6:32.2	19:36.26 19:36.45	34 148 13 149
	PACILLO, DOMINIC			6:32.2 6:32.5		
					19:37.50	34 150 19 151
	SMERALDO, JACOB					19 151 6 152
	CANTRELL, BRADFORD		BARKER	6:32.6 6:32.8		
TOZ	CIMINELL, DIADIORD	12	111111111111111111111111111111111111111	0.32.0	17.30.24	20 100

Section VI State Qualifier XC Championship - 11/4/2022

**ALDEN HIGH SCHOOL** 

### Results

Event /05 Men 3.1	MILE RUN CC CLASS A BOYS			
163 GILLINGS, AIDAN	10 NEWFANE 11 MAPLE GROVE 11 AKRON 12 MEDINA 10 NORTH TONAWANDA 12 NIAGARA-WHEATFIELD 12 DANDOLDH	6:32.9	19:38.59	19 154
164 BARTON, CALEB	11 MAPLE GROVE	6:33.1	19:39.12	26 155
165 CROCKFORD, DYLAN	11 AKRON	6:33.8	19:41.23	13 156
166 VANDERWALKER, DAVID	12 MEDINA	6:33.8	19:41.27	13 157
167 BURNS, JAYDEN	10 NORTH TONAWANDA	6:34.1	19:42.24	34 158
168 THOMAS, CAMERON	12 NIAGARA-WHEATFIELD	6:34.4	19:42.98	6
169 PARSON, JORDAN	12 RANDOLPH	6:34.4	19:43.18	27 159
170 SPIELBERGER, OTTO	11 SPRINGVILLE-	6:35.0	19:44.84	13 160
171 WYZYKOWSKI, SETH	12 IROQUOIS	6:35.2	19:45.59	34 161
172 BRADDELL, TYLER	10 NEWFANE	6:35.3	19:45.88	19 162
173 FANARA, AIZEN	12 NIAGARA-WHEATFIELD 12 RANDOLPH 11 SPRINGVILLE- 12 IROQUOIS 10 NEWFANE 10 WILLIAMSVILLE NORTH ROYALTON HARTLAND 11 ALLEGANY-LIMESTONE 12 HUTCHINSON C	6:35.3	19:45.90	6 163
174 WALLWORTH, LAWSON	ROYALTON HARTLAND	6:35.7	19:47.06	19 164
175 JOHNSON, EVAN	11 ALLEGANY-LIMESTONE	6:36.2	19:48.37	19
176 MOHAMMED, ABDIKARIM	12 HUTCHINSON C 11 WILLIAMSVILLE SOUTH 10 FRONTIER 9 NIAGARA FALLS 10 LEWISTON-PORTER	6:36.2	19:48.60	7
177 KUDRYTSKI, SASHA	11 WILLIAMSVILLE SOUTH	6:36.3	19:48.67	34 165
178 FORTH, ALEC	10 FRONTIER	6:36.3	19:48.87	7 166
179 RICK, ADAM	9 NIAGARA FALLS	6:36.6	19:49.62	7 167
180 BROWN, BEN	10 LEWISTON-PORTER	6:37.6	19:52.62	35 168
181 REINHART, DANIEL	12 KENMORE EAST	6:37.6	19:52.77	35 169
182 TAMUL, BRANDON	<pre>12 KENMORE EAST 9 LEWISTON-PORTER 9 FALCONER 9 WILLIAMSVILLE EAST 10 KENMORE WEST 12 BARKER 9 MAPLE GROVE 10 BARKER 10 CLEVELAND HILL 10 PIONEER 11 LANCASTER 8 GOWANDA 10 CLYMER-SHERM 9 ORCHARD PARK 11 CLYMER-SHERM 12 NIAGARA FALLS 12 WILLIAMSVILLE EAST</pre>	6:37.9	19:53.48	35 170
183 EVANS, CLAYTON	9 FALCONER	6:37.9	19:53.55	13 171
184 WANG, MAXIMILIAN	9 WILLIAMSVILLE EAST	6:38.1	19:54.13	35 172
185 FREEMAN, SHAW	10 KENMORE WEST	6:38.1	19:54.21	7 173
186 VOSS, AIDAN	12 BARKER	6:38.3	19:54.65	27 174
187 LEWIS, JACOB	9 MAPLE GROVE	6:38.3	19:54.69	27 175
187 HARRIS, OWEN	10 barker	6:38.3	19:54.69	27
189 FARIA, CRUZ	10 CLEVELAND HILL	6:38.4	19:54.94	19 176
190 KOLASNY, CHARLES	10 PIONEER	6:38.5	19:55.23	35 177
191 GULLO, MATT	11 LANCASTER	6:38.9	19:56.62	7 178
192 HUDSON, MADDOX	8 GOWANDA	6:38.9	19:56.65	27 179
193 GUZMAN, MAX	10 CLYMER-SHERM	6:39.1	19:57.29	27 180
194 HOMER, KARSTEN	9 ORCHARD PARK	6:39.3	19:57.71	7
195 COOKE, BEN	11 CLYMER-SHERM	6:39.3	19:57.87	27 181
196 COOK, NOAH	12 NIAGARA FALLS	6:39.5	19:58.45	7 182
197 GARTLAND, MATTHEW	12 WILLIAMSVILLE EAST 12 AMHERST	6:40.1	20:00.17	35 183
198 TTLLOI ADAM	12 AMHERST	6.40 3	20.00 80	35 184
199 PETERS, NICHOLAS	11 WEST VALLEY	6:40.4	20:01.09	27 185
200 BROMBOS, KYLE	12 AMHERST	6:41.0	20:02.82	35 186
201 JOHNSON, JACOB	12 SOUTHWESTERN	6:41.0	20:02.89	19 187
202 BARDEN, CHASE	12 AMMERGY 11 WEST VALLEY 12 AMHERST 12 SOUTHWESTERN 12 KENMORE WEST	6:41.0	20:02.94	7 188
203 DORIGO, JASON	9 CLARENCE	6:41.7	20:04.84	7
204 TOBIN, BRADLEY		6:41.9		
205 SZRATTER, ZACHARY		6:42.0		19 190
206 MEYERS, LOGAN	9 AKRON	6:42.1		14 191
207 KRAMER, ANTHONY	10 WILLIAMSVILLE EAST	6:42.4		35 192
208 BETTERIDGE, LIAM	10 NEWFANE	6:42.6		
209 VITORINO, ETHAN	11 WILLIAMSVILLE NORTH			
210 FRANK, ZACHARY	10 LOCKPORT	6:43.5		
211 ENGEL, DOMINIK		6:43.6		
212 COLLINS, ELIJAH	12 SWEET HOME	6:43.8		
213 JAMISON, AIDAN	12 SILVER CREEK	6:43.9		20 198
214 COGDEN, EMANUEL	10 SWEET HOME	6:44.0		
215 HEIDEMAN, GAVIN	ROYALTON HARTLAND			20 200
216 HOWARD, KODY	8 CLYMER-SHERM	6:44.2		27 201
217 KUEHNER, LUCAS	10 IROQUOIS	6:44.5		36 202
	<u>-</u>			

**ALDEN HIGH SCHOOL** 

### Results

•	dvenc /05 Men 5.
218	VANKEUREN, MATT GOLD, NICK GEMZA, LOGAN
219	GOLD, NICK
220	GEMZA, LOGAN
221	ENIS, OZZY
	GREGOIRE, MICHAEL
	CECCHINI, JACK
224	FAUST, JACOB
225	FAUST, JACOB FURMINGER, TREVOR HARLING, DAVID
226	HARLING. DAVID
227	KOLEK, TIMOTHY
	JOHNSTON, TYLER
	JONES, KAIVAN
230	STEPHAN ATDEN
231	STEPHAN, AIDEN KOPP, DAENON
232	KLAHN, NOAH
232	HUGHES, ZACHARY
	JACHLEWSKI, JACOB
235	SEARS, JACOB
220	BOHLEN, ETIENNE SONNER, TIMOTHY
231	GAWEL, COLLIN
200	MESSING, RYAN
	FADALE, FINN
241	GLYNN, CASEY
242	GEHL, ARON PEIRICK, WESTON
243	TOWER, JACKSON
244	HENRY, KOLE
	VARNEY, OLIVER
247	ALLEN, BRENNAN
248	BEACH, MYLES KIMBALL, ANDREW
249	KIMBALL, ANDREW
250	PETERSON, DANIEL
	ZENTZ, ZACHARY
	HIMES, JULIAN
253	SCHMIDT, JACOB
254	KINDERMAN, EVAN PETERMAN, SCOTT
255	PETERMAN, SCOTT FAGAN, JIMMY
256	FAGAN, JIMMY TROUTMAN, BRETT
	CROSS, NATHAN
259	BISHOP, ZACH
260	SCHWARTZ, CHRISTIAN RIGERMAN, HENRY
201	AWOT, ISRAEL
262	AWOT, ISRAEL
	ASHCROFT, AIDAN
	THOMAS, JOHNEE
265	SHELDON, MICHAEL
266	SCHMITT, RILEY KLEE, NATHAN
267	KLEE, NATHAN
	FREDERICKS, MATT
	GARRISON, SEAN
	DONLON, ELIJAH
	WOJNOWSKI, BEN
272	CRANDALL, CONOR

Le	R	III CC CHASS A DOIS			
		ROYALTON HARTLAND	6:44.6	20:13.57	20 203
	11	ROYALTON HARTLAND SPRINGVILLE-	6:45.2	20:15.36	14 204
		EDEN	6:45.2	20:15.45	20 205
	10	WILLIAMSVILLE EAST	6:45.6	20:16.82	36 206
	9	WILLIAMSVILLE NORTH	6:45.7	20:16.95	8 207
		MEDINA		20:17.02	
	12	WILLIAMSVILLE EAST	6:46.0	20:18.02	36
		LANCASTER	6:46.2	20:18.02 20:18.50	8 209
	11	EDEN	6:46.5	20:19.33	20 210
	12	WEST SENECA WEST	6:46.9	20:20.46	8 211
	10	WILSON (SEC 6)	6:47.0	20:20.77	27 212
		LAKE SHORE	6:47.3	20:21.75	36 213
	12	TAPESTRY CHARTER	6:47.5	20:22.26	8 214
	12	NEWFANE	6:48.3	20:22.26 20:24.80	20 215
	8	WEST VALLEY		20:25.71	
	10	SPRINGVILLE-	6:48.9	20:26.54	14 217
	9	WEST SENECA WEST	6:49.2	20:27.42	8 218
	12	FREWSBURG	6:49.3	20:27.81	28 219
	10	CITY HONORS SCHOOL	6:49.4	20:28.14 20:30.30	36 220
	11	PIONEER	6:50.1	20:30.30	36 221
	11	WILLIAMSVILLE SOUTH	6:50.2	20:30.41	36 222
	11	WILSON (SEC 6)	6:50.3	20:30.69	28 223
	9	CLYMER-SHERM	6:50.4	20:30.96	28 224
	11	CITY HONORS SCHOOL	6:50.4	20:31.02	36 225
	9	AKRON	6:50.5	20:31.43 20:31.44	14 226
	7	PIONEER	6:50.5	20:31.44	37 227
	7	GRAND ISLAND		20:31.58	
		LAKE SHORE	6:50.8	20:32.22	37 229
	12	CITY HONORS SCHOOL	6:50.8	20:32.33	37 230
	8	MEDINA	6:51.0	20:32.93	14 231
	9	ALBION	6:51.2	20:33.45 20:33.83 20:34.30 20:34.93 20:35.67 20:35.68 20:36.61	14 232
		NEWFANE	6:51.3	20:33.83	20 233
	10	FREWSBURG	6:51.5	20:34.30	28 234
	11	DUNKIRK	6:51.7	20:34.93	37 235
		JAMESTOWN	6:51.9	20:35.67	8
		MARYVALE	6:51.9	20:35.68	37 236
		DEPEW	6:52.2	20:36.61	14 237
	9	SPRINGVILLE-	6:53.3	20:36.61 20:39.82 20:39.88	14 238
		FREDONIA HS	6:53.3	20:39.88	14 239
		FALCONER		20:42.48	
		SILVER CREEK	6:54.7		20 241
		SOUTHWESTERN	6:56.4		20
		MARYVALE	6:56.8	20:50.38	37 242
		MEDINA	6:56.8	20:50.40	15 243
		HUTCHINSON C	6:57.1	20:51.26	8
		TONAWANDA	6:57.6		
		DUNKIRK	6:58.0		
		FALCONER	6:58.0		15 246
		LEWISTON-PORTER	6:58.3	20:54.71	37 247
		AMHERST	6:58.7	20:56.02	37 248
		IROQUOIS	6:58.7	20:56.08	38 249
		NIAGARA FALLS	6:59.0		8 250
		CITY HONORS SCHOOL		20:57.01	
		KENMORE EAST		20:58.07	
	ΤŢ	MEDINA	6:59.9	20:59.63	15 253

ALDEN HIGH SCHOOL

### Results

•	Event 705 Men 3.1	Mile Ri	un CC CLASS A BOYS			
273	KUTNYAK, RAVI	10	TAPESTRY CHARTER	7:00.2	21:00.62	9 254
274	BURGIO, ADAM	8	ALBION	7:00.4	21:01.08	15 255
275	HERC, CADEN		LAKE SHORE	7:01.1	21:03.27	38 256
276	HERC, CADEN TYREE, CAIDEN JOHNSON, RJ BROWN, MATTHEW	9	KENMORE WEST	7:01.4	21:04.20	9
277	JOHNSON, RJ	8	CLYMER-SHERM	7:01.7	21:04.99	
278	BROWN, MATTHEW	12	FREDONIA HS	7:02.0	21:06.01	
279	DABNEY, BRENDON		KENMORE EAST	7:04.8	21:14.17	
280	BROWN, TYLER	10	WILSON (SEC 6)	7.05 0	21.14 81	
281	BROWN, TYLER WAGNER, JOSH	10	PIONEER	7:05:0	21:14.83	
282	KANNISTO EMERSON	- G	FDFN	7:05:0	21:14.87	
202	WAGNER, JOSH KANNISTO, EMERSON LEWANDOWSKI, JON LACK, TRENT	g	WEST SENECA WEST	7:05:0	21:14.07	
205	LACK TRENT	10	CTIVED ODEEN	7.05.6	21:15.05	
204	VELEZ-OLMO, LENIETH	11	FREDONTA US	7.05.0	21:10.75	
200	COLEX NAME	11	EREDUNIA HS	7:00.5		28
200	COLLEY, NATE	10	F KEWSBURG	7:07.0	21:20.78	20 200
287	FREELAND, MATTHEW NGUYEN, PHILLIP PHILLIPS, JARETT KANNISTO, SILAS CHAPMAN, EVAN	12	AMHERST	7:07.3	21:21.//	38 266
288	NGUYEN, PHILLIP	10	LEWISTON-PORTER	7:07.4	21:22.08	38 267
289	PHILLIPS, JARETT	9	NIAGARA FALLS	/:0/.8	21:23.42	9
290	KANNISTO, SILAS	9	EDEN	7:08.5	21:25.28	21 268
291	CHAPMAN, EVAN	11	KENMORE EAST	7:09.3	21:27.75	38 269
292	STODOLKA, TYLER	9	IROQUOIS	7:09.6	21:28.81	38 270
293	STODOLKA, TYLER DELISLE, JULIAN GRICE, JOSH AUSTIN, XANDER LEAGUE, DEAN	10	CITY HONORS SCHOOL	7:10.2	21:30.51	
294	GRICE, JOSH	10	WILLIAMSVILLE NORTH	7:10.6	21:31.62	
295	AUSTIN, XANDER	12	FALCONER	7:10.6	21:31.73	
296	LEAGUE, DEAN	11	SILVER CREEK	7:11.3	21:33.73	
297	MCKENZIE BEN	10	NEWEANE	7.12 7	21.37 99	
298	SHAMPOE, TRENT	11	CLYMER-SHERM	7:12.7	21:38.07	
299	SHAMPOE, TRENT STOJ, ERIC BOCK, BENJAMIN MURRAY, AIDAN BAEHR, GARY	12	CLEVELAND HILL	7:12.7	21:38.09	21 277
300	BOCK, BENJAMIN	10	SILVER CREEK	7:13.2	21:39.44	21 278
301	MURRAY, AIDAN	12	FRANKLINVILL	7:13.3	21:39.75	28
302	BAEHR, GARY	11	AKRON	7:13.6	21:40.53	15 279
303	BANDOMO BOSCH, YUSET	9	TAPESTRY CHARTER	7:13.7	21:40.91	9 280
304	BANDOMO BOSCH, YUSET PESZKO, ANDREW SEE, PEYTON BLOCHER, DAVID BRAINARD, CHANNING KERRISON, JAMES DEMBROWSKI, JAXON REYNOLDS, AIDEN FISCHER, DAMON YOUNG, EVAN	9	DEPEW	7:13.8	21:41.13	16 281
305	SEE, PEYTON	10	LEWISTON-PORTER	7:14.2	21:42.37	39
306	BLOCHER, DAVID	11	WILLIAMSVILLE NORTH	7:14.2	21:42.52	9 282
307	BRAINARD, CHANNING	11	FALCONER	7:14.9	21:44.46	16 283
308	KERRISON, JAMES	12	AMHERST	7:15.2	21:45.50	39
309	DEMBROWSKI, JAXON	10	NEWFANE	7:15.7	21:47.01	21
310	REYNOLDS, AIDEN	12	MARYVALE	7:16.7	21:49.90	39 284
311	FISCHER, DAMON	12	RANDOLPH	7:16.7	21:50.05	29 285
312	YOUNG. EVAN	10	HAMBURG	7:16.9	21:50.47	39
313	SPRING, KONNER	12	SALAMANCA	7:17.5	21:52.30	21
	ENTERLINE, JOE		EDEN	7:17.8		
	HAEN, ARMAND		SWEET HOME	7:19.5		
	PIOSCA, DESMOND		APPLIED TECH	7:19.8		39
317	CIANCHETTI, GEORGE	12	KENMORE EAST	7:19.9		39 288
	HAWKINS, DANIEL		GRAND ISLAND	7:20.1		
				7:20.1		
220	VASILE, DONOVAN		TAPESTRY CHARTER			9 290
	FULL, ETHAN		STARPOINT	7:21.1		39
	CORNELL, NICK		MAPLE GROVE	7:21.7		29 291 22
	THOMAS, JOHN		ALLEGANY-LIMESTONE			22
	CARROLL, NICHOLAS					9
	KAHN, DALAM		OLMSTED	7:25.1		22
325	ALRICHE, ROMEON		NORTH TONAWANDA	7:27.4		40 292
	STONE, EVERETT		AKRON	7:27.8		16 293
327	MARSHALL, JORDAN	11	ALBION	7:28.9	22:26.59	16 294

ALDEN HIGH SCHOOL

### Results

Event /05 Men 3.1 Mi	LIE RUN CC CLASS A BOY	5	
328 FRANCO, NOAH 329 VASILE, VINCENT 330 MARTIN-LACAYO, ISHMAEL 331 WATKINS, LUKE 332 HAZELTON, HARPER 333 ROMITO, NATHAN 334 KOWALSKI JOSH	9 GRAND ISLAND	7:29.1 22	:27.25 40 295
329 VASILE, VINCENT	10 TAPESTRY CHARTER	7:29.3 22	:27.71 9 296
330 MARTIN-LACAYO, ISHMAEL	11 CLYMER-SHERM	7:29.6 22:	:28.78 29
331 WATKINS, LUKE	10 GRAND ISLAND	7:29.9 22:	:29.54 40 297
332 HAZELTON, HARPER	9 TAPESTRY CHARTER	7:29.9 22:	:29.55 10 298
333 ROMITO, NATHAN	10 WILLIAMSVILLE NOF	RTH 7:30.4 22	:30.98 10
334 KOWALSKI, JOSH	10 WEST VALLEY	7:31.6 22:	:34.74 29 299
335 BUKOSKEY, GAVIN	9 NORTH TONAWANDA	7:34.4 22:	:43.15 40 300
336 FLICK, GARRETT	12 MARYVALE	7:35.0 22:	:44.86 40 301
337 PIORKOWSKI, ISAAC	9 NORTH TONAWANDA	7:35.4 22:	:46.13 40 302
338 MERRILL, GRADY	9 CATTARAUGUS-	7:36.0 22:	:47.94 29
339 SCHMUTZLER, BRODY	8 TONAWANDA	7:37.3 22:	:51.79 16 303
340 ZAYAC, JOSH	9 ALBION	7:37.5 22:	:52.47 16 304
341 GOLEMBIEWSKI, BRAEDEN	LAKE SHORE	7:37.5 22:	:52.49 40 305
342 HIMMELEIN, ELI	LAKE SHORE	7:38.0 22	:53.78 40 306
343 VEGA, CARDEN	9 SWEET HOME	7:38.7 22:	:55.90 40 307
344 CARR, SETH	10 MAPLE GROVE	7:39.7 22:	:58.88 29
345 MCDONALD, DEMPSEY	10 RANDOLPH	7:40.8 23	:02.30 29 308
346 PAWLIK, NATHAN	11 DEPEW	7:44.2 23	:12.37 16 309
347 TEDESCO, BRODIE	10 AKRON	7:44.6 23	:13.70 16
348 FLEISHER, BEN	9 ALBION	7:44.9 23	:14.54 16 310
349 EDMISTER, BRAYDEN	9 WILSON (SEC 6)	7:46.7 23	:19.93 29 311
350 PREST, NICK	10 ALBION	7:48.8 23	:26.15 16 312
351 BLOOM, MATTHEW	9 CLEVELAND HILL	7:50.3 23	:30.64 22 313
352 BRETON, DOMINIC	12 FRANKLINVILL	7:51.3 23	:33.72 29
353 TROUTMAN, RAMONE	SOUTH PARK	7:52.1 23	:36.22 40
354 SODA, DYLAN	9 MARYVALE	7:52.2 23	:36.40 41 314
355 TILBE, TRISTIAN	9 ALBION	7:52.8 23	:38.32 1/ 315
356 RISO, CHASE	12 CLEVELAND HILL	/:54./ 23	43.89 22 316
357 FOURTNER, CHARLIE	II WILLIAMSVILLE SOU	7:55.0 23:	44.76 41 317
<pre>332 HAZELTON, HARPER 333 ROMITO, NATHAN 334 KOWALSKI, JOSH 335 BUKOSKEY, GAVIN 336 FLICK, GARRETT 337 PIORKOWSKI, ISAAC 338 MERRILL, GRADY 339 SCHMUTZLER, BRODY 340 ZAYAC, JOSH 341 GOLEMBIEWSKI, BRAEDEN 342 HIMMELEIN, ELI 343 VEGA, CARDEN 344 CARR, SETH 345 MCDONALD, DEMPSEY 346 PAWLIK, NATHAN 347 TEDESCO, BRODIE 348 FLEISHER, BEN 349 EDMISTER, BRAYDEN 350 PREST, NICK 351 BLOOM, MATTHEW 352 BRETON, DOMINIC 353 TROUTMAN, RAMONE 354 SODA, DYLAN 355 TILBE, TRISTIAN 356 RISO, CHASE 357 FOURTNER, CHARLIE 358 GERDES, EVAN 359 STOJ, RYAN 360 MEINHOLD, ROBERT 361 MARTINEZ, JACOREY 362 VANDENBOSCH, CAMDEN 363 DESABIO, MAXIMUS 364 EMEDLING DULLID</pre>	ROYALTON HARTLAND	7:55.9 23	47.64 22 318
359 STUJ, RIAN	9 CLEVELAND HILL	7:57.0 23	50.83 ZZ 319
261 MADEINHOLD, KOBERT	10 GRAND ISLAND	7.57.6 22	52.04 41 520
262 MARTINEZ, JACOREI	12 HUICHINSON C		JZ.J4 IU
262 DECADIO MAXIMUC	12 CLEVELAND ULL		54.90 ZZ 3ZL
364 EMERLING, PHILIP	10 SDDINCVILLE_	7.50.3 23	57 63 17 323
365 DIIING, FRILIF	10 SERINGVILLE-	7.50 9 23	50 13 20
365 RILING, JESSE 366 MARTIN, ALEX 367 FLOYD, JAMES	Q QWEET HOME	8.03 1 24	• 09 11 11 321
367 FLOYD JAMES	10 APPLIED TECH	8.03 9 24	•11 45 41
368 KRAWCZYK, CHRISTIAN	10 GRAND ISLAND	8:03.9 24	11.53 41 325
369 PETERMANN, LUCAS	9 SWEET HOME		20.46 41 326
370 TOMPKINS, RILEY			28.60 17 327
371 LAWRENCE, MARCELLUS			32.00 41
372 LI, TIGER	11 WILLIAMSVILLE SOU		35.78 41 328
373 CARLSON, KENNEDY	8 TONAWANDA		39.91 17 329
374 OURS, JACOB	11 OLEAN		41.46 17
375 SMITH, SLATER	10 WEST VALLEY		41.49 30 330
376 ZUGGER, CHRISTOPHER			42.14 41
	11 APPLIED TECH		50.86 42
377 WORTHY, JAMARI 378 STAMPONE, THOMAS 379 CRUZ, RAFAEL	7 PIONEER		52.55 42 331
379 CRUZ, RAFAEL	7 PIONEER 12 DUNKIRK		53.53 42 332
380 DOYLE, LIAM	9 KENMORE EAST		:55.70 42 333
381 WOLOSZYN, MATTHEW			29.94 42 334
382 DIMOPOULOS, GEORGE			:40.38 42 335
·			

ALDEN HIGH SCHOOL

### Results

383 FRY, JACE	10 JFK BUFFALO	8:34.0 25:41.97 22
384 SCARPENA, CAMERON	10 TONAWANDA	8:34.5 25:43.49 17 336
385 GONZALEZ, JACKSON	10 OLEAN	8:37.5 25:52.38 17
386 KINDERMAN, NOAH	8 DEPEW	8:41.2 26:03.35 17 337
387 PAWLIK, CARTER	8 DEPEW	8:47.0 26:20.96 17 338
388 ASHDOWN, NICHOLAS	9 RANDOLPH	8:51.1 26:33.32 30 339
389 NIROULA, MANISH	10 CLEVELAND HILL	8:51.8 26:35.14 22 340
390 VANCURAN, DARIUS	9 PIONEER	9:00.4 27:01.18 42 341
391 HOLGATE, NICHOLAS	10 MARYVALE	9:01.5 27:04.50 42 342
392 CRUZ, EZEKIEL	10 MARYVALE	9:06.2 27:18.40 42 343
393 STERN, MAX	ROYALTON HARTLAND	9:07.9 27:23.50 23 344
394 CAFFERY, FRANK	8 MARYVALE	9:09.6 27:28.79 42
395 CASTILLO, ELIJAH	8 TONAWANDA	9:10.5 27:31.37 17 345
396 PYC, COOPER	9 GRAND ISLAND	9:14.5 27:43.30 43
397 CLAYDON, PAUL	12 FALCONER	9:29.3 28:27.80 18 346

Team Scores												
==== Rank	Team		Total	1	2	3	4	5	*6	*7	*8	*9
Resu	lts - Men											
1	ORCHARD PARK		79	1	10	15	16	37	55	70		
	Total Time:	1:25:26.55										
	Average:	17:05.31										
2	CLARENCE		98	4	8	22	26	38	43	63		
	Total Time:	1:25:53.80										
	Average:	17:10.76										
3	ALDEN		145	14	20	24	27	60	88	104		
	Total Time:	1:27:31.65										
	Average:	17:30.33										
4	SOUTHWESTERN		234	13	19	56	72	74	127	187		
	Total Time:	1:29:37.87										
	Average:	17:55.58										
5	STARPOINT		248	17	33	59	61	78	91	125		
	Total Time:	1:29:56.29										
	Average:	17:59.26										
6	JAMESTOWN		255	28	31	45	50	101	145	152		
	Total Time:	1:29:56.51										
	Average:	17:59.31										
7	EAST AURORA		259	5	29	47	83	95	113	133		
	Total Time:	1:29:44.51										
	Average:	17:56.91										
8	FREWSBURG		322	30	34	40	107	111	219	234		
	Total Time:	1:30:56.79										
	Average:	18:11.36										
9	WEST SENECA W	EST	364	21	23	41	68	211	218	263		
	Total Time:	1:31:19.55										
	Average:	18:15.91										

ALDEN HIGH SCHOOL

	Event	705	Men	3.1	Mile	Run	сс	CLASS	S A	BOYS				
10	BARKER					36	59	9	58	73	89	140	153	174
	Total	Time:	1:	31:4	8.62									
	Ave	erage:		18:23	1.73									
11	HAMBURG	5				37	3	42	64	75	84	108	126	189
	Total	Time:	1:	32:2	8.49									
		erage:		18:2	9.70									
12	MAPLE G					39	97	6	51	71	114	155	175	291
	Total	Time:		31:5										
		erage:		18:23	3.87		_	_						
13	LANCAST					39	9.7	7	53	97	106	134	178	209
	Total			31:5										
1 /	AVE KENMORE	erage:		18:23	3.6/	41	0	12	67	76	90	173	188	196
14	Total	-	1.	32:4	9 69	41	. 0	ΤZ	07	70	90	1/3	100	190
		erage:		18:3										
15	LOCKPOR	2		10.0	5.74	46	5	62	77	98	100	128	146	195
10	Total		1.	33:5	5 1 9	10		02	, ,	50	100	120	110	190
		erage:		18:4										
16	WILLIAM					47	2	32	39	46	172	183	192	206
	Total	Time:	1:	33 <b>:</b> 13	3.58									
	Ave	erage:		18:3	8.72									
17	NIAGARA	2	TFIE	LD		47	6	79	92	94	99	112	135	137
	Total	Time:	1:	34:0	7.57									
	Ave	erage:		18:4	9.52									
18	GOWANDA	7				49	7	69	80	109	115	124	130	179
	Total	Time:	1:	34:1	6.25									
	Ave	erage:		18:5	1.25									
19	FRONTIE					52	1	2	87	119	147	166		
	Total			33:2										
		erage:		18:43	1.86		_	o -						
20	AMHERST		1	~ ~ ~ ~		55	5	35	54	96	184	186	248	266
	Total			34:42										
0.1		erage:		18:5	6.46	57	1	36	102	123	143	167	182	250
ΖI	NIAGARA Total			35:0	E 00	57	T	30	IUZ	123	143	101	102	250
				19:0:										
22	FREDONI	erage:		19.0.	1.10	57	2	44	48	120	121	239	258	265
22	Total	-	1.	34:54	4 35	57	2	11	10	120	121	235	200	200
		erage:		18:5										
23	WILSON	2		10.01	•••	61	9	25	66	93	212	223	260	311
	Total			35:2	5.56									
		erage:		19:0										
24	LEWISTC	-				73	5	118	129	150	168	170	247	267
	Total	Time:	1:	37:4	4.05									
	Ave	erage:		19:32	2.81									
25	CITY HC	NORS	SCHO	JL		73	8	11	52	220	225	230	251	271
	Total	Time:	1:	36:43	3.73									
		erage:		19:20	0.75									
26	WILLIAM					76	51	81	116	163	194	207	272	282
	Total													
-		erage:		19:3	4.88								<b>a</b> =	
27	IROQUOI					83	9	86	141	161	202	249	270	
	Total													
	Ave	erage:		19:4	9.04									

ALDEN HIGH SCHOOL

	Event 705	Men 3.1 Mile	Run CC	CLAS	SSAI	BOYS				
28	CLYMER-SHERMA	AN-PANAMA	843	57	180	181	201	224	257	276
20		1:38:50.39	010	0,	200	101	201		20,	2.0
	Average:	19:46.08								
29	AKRON		847	132	142	156	191	226	279	293
	Total Time:	1:39:04.45								
	Average:	19:48.89								
30	LAKE SHORE		864	49	117	213	229	256	305	306
	Total Time:	1:39:01.79								
	Average:	19:48.36								
31	RANDOLPH		899	3	144	159	285	308	339	
	Total Time:	1:40:28.03								
	Average:	20:05.61								
32	NEWFANE		914	154	162	190	193	215	233	275
	Total Time:	1:40:02.78								
	Average:									
33	WILLIAMSVILLE		917	65	148	165	222	317	328	335
	Total Time:	1:42:01.46								
~ .	Average:	20:24.30		1	100					
34	EDEN	1 40 00 40	919	103	139	205	210	262	268	286
	Total Time:	1:40:08.43								
ΣE	Average: KENMORE EAST	20:01.69	967	18	169	252	259	269	288	333
55		1:40:48.97	907	10	109	232	239	209	200	222
	Average:	20:09.80								
36	MEDINA	20.09.00	977	138	157	208	231	243	253	327
50		1:40:44.85	511	100	107	200	201	215	200	527
	Average:									
37	DUNKIRK	20.00.00	1048	105	131	235	245	332	334	
	Total Time:	1:44:32.84								
	Average:	20:54.57								
38	FALCONER		1066	136	171	240	246	273	283	346
	Total Time:	1:42:23.74								
	Average:	20:28.75								
39	SWEET HOME		1072	82	197	199	287	307	324	326
	Total Time:	1:43:56.75								
	Average:	20:47.35								
40	SILVER CREEK		1128	151	198	241	264	274	278	
		1:43:23.65								
	Average:	20:40.73	1100	0.5	1 - 0		2.0.0	200		
41	NORTH TONAWAN		1137	85	128	292	300	302		
		1:46:15.33								
12	WEST VALLEY	21:15.07	1140	110	105	216	299	330		
42		1:46:42.65	1140	IIU	TOD	210	299	550		
		21:20.53								
43	SPRINGVILLE-(		1142	160	204	217	238	323		
10		1:45:04.19		200	201		200	020		
		21:00.84								
44	ROYALTON HAR		1206	164	200	203	318	321	344	
	Total Time:	1:47:55.46								
	Average:	21:35.10								
45	PIONEER		1217	177	221	227	261	331	341	
		1:47:04.35								
	Average:	21:24.87								

ALDEN HIGH SCHOOL

Event 705	Men 3.1 Mile	Run CC	CLAS	SS A B	BOYS				
46 GRAND ISLAND		1231	122	228	289	295	297	320	325
Total Time:	1:46:38.34								
Average:	21:19.67								
47 DEPEW		1313	149	237	281	309	337	338	
	1:51:09.91								
-	22:13.99								
48 TAPESTRY CHAI	RTER	1334	214	254	280	290	296	298	
	1:47:32.67								
	21:30.54								
49 MARYVALE		1377	236	242	284	301	314	342	343
	1:49:37.22								
	21:55.45								
50 ALBION		1395	232	255	294	304	310	312	315
	1:50:08.13								
	22:01.63								
51 CLEVELAND HI		1401	176	277	313	316	319	322	340
Total Time:	1:52:38.39								
Average:	22:31.68								
52 TONAWANDA		1557	244	303	329	336	345		
Total Time:	2:01:39.32								
Average:	24:19.87								